



CONTENTS

NEWPARK REIT	2
ABOUT THIS REPORT	3
GROUP OVERVIEW	
Directorate	6
Portfolio overview	8
STRATEGIC OVERVIEW	10
Our business model	
Stakeholder engagement	12
LEADERSHIP AND GOVERNANCE	13
Chairman and CEO's report	14
Corporate governance report	16
Risk management	22
King IV compliance	23
Audit and risk committee report	27
ANNUAL FINANCIAL STATEMENTS	28
Index to Annual Financial Statements	30
SHAREHOLDER INFORMATION	
Notice of AGM	84
Form of Proxy	91
Shareholder information	95
DEFINITIONS	96
CORPORATE INFORMATION	98





NEWPARK

REIT

Newpark REIT Limited ("Newpark" or "Company" or "Group") is a South African-based REIT. Its investment strategy is to seek well positioned prime commercial and industrial properties which provide quality cash flows with the potential for upward re-rating on lease renewals and/or redevelopment opportunities within the medium to long term (five years to 20 years). In addition to the core business of acquiring and developing physical assets in South Africa, Newpark continues to explore the potential for investment into real estate that offers good value in certain offshore markets that align with our investment philosophy.

AT A GLANCE

Four quality properties:

- Two in the Sandton CBD
- One in Linbro Business Park
- One in Crown City

57 249m² GLA

R1.38 billion portfolio

Listed on 3 February 2016 as a Diversified REIT on the JSE's Alternative Exchange

FINANCIAL HIGHLIGHTS FY 2018

28 February 2018

Shares in issue	100 000 001
Net asset value per share	R9.04
Loan-to-value ratio *	32.7%
Gross property operating expense	ratio 19.5%

^{*}The loan-to-value ratio is calculated by dividing interest-bearing borrowings net of cash on hand by the total of investment properties.



ABOUT THIS

REPORT

Key data

Newpark REIT Limited
Registration number: 2015/436550/06

JSE share code: NRL ISIN: ZAE000212783

(Approved as REIT by the JSE)

Context

Newpark is pleased to present its third integrated report for the year ended 28 February 2018.

Newpark owns two prime commercial properties in Sandton, namely the JSE building and the adjacent 24 Central, an industrial property in Linbro Business Park and an industrial property in Crown City, through its wholly-owned subsidiaries, Newpark Towers Proprietary Limited ("Newpark Towers") and I.M.P. Properties Proprietary Limited ("I.M.P"). Property management for 24 Central is outsourced to JHI with the remaining three properties, all being 'triple-net' leases managed internally.

This integrated report is primarily aimed at shareholders and providers of capital. The integrated report aims to present a balanced, understandable review of the business and provide an integrated assessment of the company's ability to create value over time.

Materiality

Materiality assessments have been applied in determining the content and disclosure in the report, ensuring that the report is both concise and relevant to Newpark's shareholders. Material issues are considered to be those that could affect the company's ability to create value over time and are likely to have a significant impact on the current and projected revenue and profitability of the business.

The company aims to adopt the guidelines outlined in the International Integrated Reporting Council's ("IIRC") Framework as appropriate in future years. The IIRC Framework includes reporting in terms of the six capitals of value creation, being financial, intellectual, human, manufactured, social and relationship, and natural capital.

Basis of preparation

This report, including the Annual Financial Statements, has been prepared taking account of the following:

- International Financial Reporting Standards ("IFRS").
- SAICA financial reporting guides as issued by the Accountancy Practices Committee.
- Companies Act, No. 71 of 2008, of South Africa ("Companies Act").
- JSE Listings Requirements;

- King IV Report on Corporate Governance for South Africa 2016 ("King IV"); and
- Consideration of certain principles contained in the IIRC's Integrated Reporting Framework.

Assurance

The company's external auditor, PricewaterhouseCoopers Inc., has provided assurance on the annual financial statements and expressed an unqualified audit opinion. The financial statements have been prepared by Dries Ferreira, the financial director of Newpark. The content of the integrated report has been reviewed by the board of directors of the Company ("board") and audit and risk committee but has not been externally assured.

Corporate information

Newpark's executive directors are the CEO, Simon Fifield and the financial director, Dries Ferreira. They can be contacted at 51 West Street, Houghton Estate, Houghton, Johannesburg or on tel: 011 483 4700.

The company's independent non-executive Chairman is Gary Harlow. For additional contact details please see the inside back cover.

Newpark welcomes feedback and any suggestions for the company's future reports. Please forward any comments to Simon Fifield or Dries Ferreira at info@newpark.co.za.

Forward-looking statements

This integrated report includes forward-looking statements that take account of inherent risks and uncertainties and, if one or more of these risks materialise, or should the underlying assumptions prove incorrect, actual results may be different from those anticipated. Words such as believe, anticipate, intend, seek, will, plan, could, may, endeavour, project and similar expressions are intended to identify such forward-looking statements, but are not the exclusive means of identifying such statements. Forward-looking statements apply only as of the date on which they are made, and Newpark does not undertake to update or revise any of them, whether as a result of new information, future events, or otherwise.

Statement of responsibility

The audit and risk committee and the board acknowledge their responsibility to ensure the integrity of this integrated report.

The annual financial statements included in this integrated report have been audited by the external auditors.

Gary Harlow Chairman Simon Fifield

Howard Turner Chairman audit and risk

committee

GROUP

OVERVIEW

Newpark is a property holding and investment company focused on well positioned prime commercial and industrial properties which provide quality cash flows with the potential for upward re-rating on lease renewals and/or redevelopment opportunities within the medium to long term (five years to 20 years).

It currently holds a R1.38 billion portfolio, comprising two prime commercial buildings in the Sandton CBD and two industrial buildings in Linbro Business Park and Crown City respectively and is looking to acquire further similar assets in pursuit of its investment objectives.


Newpark is led by a team of individuals with significant experience and successful track records in the property industry.

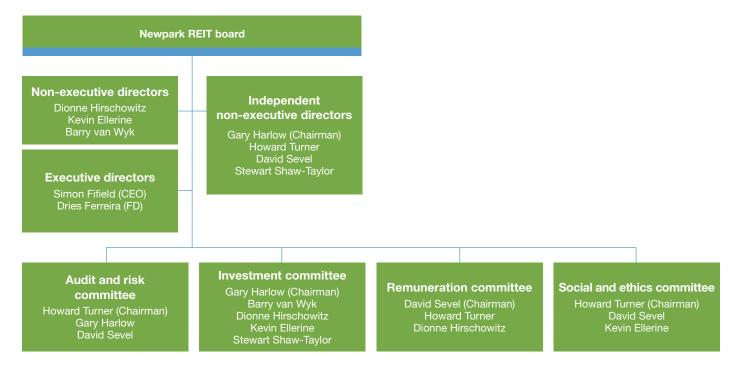
The company's independent property valuer is Peter Parfitt of Quadrant Properties Proprietary Limited.

Governance structure


The governance structures are set out below.

Due to the size and maturity of the company, in the period under review and for the current year, the board undertakes the role of the nomination committee









24 Central lies in the heart of Sandton. This stylish complex offers something for everyone – the place to be.



DIRECTORATE

EXECUTIVE AND NON-EXECUTIVE

Executive directors

Simon Peter Fifield (42)

BSc Survey, MSc Survey, CFA Charterholder

CEO

Appointed: 7 January 2016

Simon has had a lengthy career in the property market. In 2017 he relinquished his executive responsibilities at RMB Westport, a real estate development fund which he co-founded that is focused on property development in sub-Saharan Africa. Prior to RMB Westport, Simon worked at RMB for 12 years, where he gained experience in the Structured Finance, Private Equity and Global Markets businesses before establishing himself in the Investment Banking Division where he headed the Real Estate Investment Banking business for seven years. He has been a member of the FirstRand Bank Property Finance Credit Committee, the IBD Investment Committee as well as the RMB Westport Investment Committee. Before joining RMB, Simon worked as a land surveyor and engineer, both in South Africa and the United Kingdom.

Dries (J.A.I.) Ferreira (40)

BCom, (Hons) CA(SA), Harvard PLD

Financial director

Appointed: 1 September 2016

Dries graduated from the University of Port Elizabeth (now NMMU) and later qualified as a Chartered Accountant (SA) after completing his articles with PwC (Johannesburg & Montreal). He gained experience in financial and executive management in various listed industrial groups. He was appointed group chief financial officer and executive director of DAWN Limited in 2007, a listed industrial and logistics group. He furthered his skills-base by successfully completing the Harvard Programme for Leadership Development in Boston, USA.



Independent non-executive directors

Gary David Harlow (60)

BBusSci (Hons) (UCT), FCMA, CGMA, CA(SA)

Chairman, Independent non-executive director Appointed: 7 January 2016

Gary graduated from the University of Cape Town in 1979, qualifying as a Chartered Accountant (SA) in 1982, an Associate of the Chartered Institute of Management Accountants (UK) in 1983 and as a Fellow of the Institute of Chartered Management Accountants (UK) in 1996. He forged his early career in merchant banking and was a founding director of Thebe Investment Corporation in 1992, one of South Africa's first prominent black-owned investment companies. He was appointed group chief executive officer of Unihold Limited, a listed industrial, IT and telecommunications group in 1996. In 2001, he led a management buy-out and delisting of Unihold.

Gary remains executive chairman of the group, with its primary focus now on commercial and industrial property. Gary has served on numerous private and public company boards. He is an independent non-executive director of Blue Label Telecoms Limited and Chairman of its investment committee and remuneration committee



Howard Charles Turner (75)

CA(SA) SEP (Stanford)

Independent non-executive director Appointed: 7 January 2016

Howard is a qualified chartered accountant and was the managing partner of Coopers and Lybrand, Johannesburg and a member of the Coopers and Lybrand National Executive Committee. Howard was deputy chief executive officer of Group Five Limited until he retired from this role in 2004. Howard was also a member of the board of Consol Limited and Chairman of the audit and corporate governance committee. He was the Chairman of the board of the Automobile Association of South Africa from 2007 to 2015 and was the Chairman of the board of Iliad Africa Limited from 2005 to 2013.



David Ivor Sevel (68)

PLE

Independent non-executive director Appointed: 7 January 2016

David is a managing member of Zenagis Properties 1002 CC (1985 to present). He has been involved in all aspects of the property market for the last 30 years, including broking, letting and developments, working nationally with independent clients as well as listed funds.

Non-executive directors

Dionne Traci Hirschowitz (née Ellerine) (50)



BCom LLB

Non-executive director Appointed: 7 December 2015

Dionne has a BCom LLB from Wits University and thereafter was admitted as an Attorney of the Supreme Court of South Africa. She lived in London for 11 years where she worked at Stenham Property managing commercial property investments for offshore clients. On her return to South Africa she was appointed as a director of Ellerine Bros. Proprietary Limited which is involved in equity and property investments.



Kevin Murray Ellerine (49)

National Diploma in company administration

Non-executive director Appointed: 7 December 2015

Kevin joined the family business, Ellerine Holdings, in 1991 as merchandise manager. In 1993, he became property manager of Ellerine Bros. Proprietary Limited and was appointed managing director of the property division in 2000 where he remains today. He serves on the boards of numerous property and private equity companies in which Ellerine Bros. Proprietary Limited is invested.



Barry Daniel Van Wyk (51)

CA(SA)

Non-executive director Appointed: 7 December 2015

Barry is a founding shareholder of Newpark Towers Proprietary Limited and is involved with numerous property ventures focused on the office, industrial and residential sectors within Gauteng. He has also been an independent non-executive director of Resilient REIT Limited since its listing in 2002. Prior to this he was an executive director at Group Five Limited and Managing Director of Group Five Developments.



Stewart Shaw-Taylor (66)

CA(SA)

Independent non-executive director Appointed: 1 February 2017

Stewart has more than 34 years' experience in investment banking and real estate. Prior to his retirement from Standard Bank he was head of Real Estate Investments: Corporate and Investment Banking, responsible for the equity-related real estate activities undertaken by the division. He currently serves on a number of listed and unlisted boards.

PORTFOLIO

OVERVIEW

Sectoral profile

Based on GL	LA Based on gross rental		
Office	50 %	Office	67 %
Retail	9%	Retail	12%
Industria	41%	Industrial	21%
Tenant profile		Vacancy profile based on gross	rental
A	80%	Office	10.1%
В	4%	Mixed use	0.8%
C	5 %	Industrial	0.0%
Vacant	11%		

^{*} Mixed use consists mainly of office and retail.

A-grade tenants include

Large international and national tenants, large listed tenants, government and major franchisees. These are the JSE Limited, Nedbank Limited, Saudi Arabian Airlines Inc., Vida E Café Proprietary Limited, Hellermann Tyton Proprietary Limited, Bidvest (Foods) Limited and MTN Limited.

B-grade tenants include

National tenants, smaller listed tenants, franchisees and medium to large professional firms. These are News Café, Motrade 169 Proprietary Limited (Koi) and Central Lake Trading 293 Proprietary Limited (Baron).

C-grade tenants include

Other local tenants and sole proprietors. These are TP South Africa Trading Proprietary Limited, Thirty Four Degrees South Marketing Proprietary Limited, Club Sublime CC (Taboo), Juju Lounge CC (Cocoon), Siminox Proprietary Limited, Rockets Express Proprietary Limited, ATM Solutions Proprietary Limited, and Barbalicious Hair and Beauty CC.

Lease expiry profile

(unaudited)

	Based on GLA %	Based on gross rentals %
Vacant	11.2	10.9
Feb 2019	7.3	12.6
Feb 2020	4.8	4.6
Feb 2021	0.2	0.3
Feb 2022	3.1	6.1
Feb 2023	0.2	0.4
> Feb 2023	73.2	65.1
	100	100

Segmental analysis

Property name	Physical address	Sector	Weighted average rental per m² (R/m²)	Rentable area (GLA m²)	Vacancy (% of rentable area)	Valuation as at 29 February 2016 (R)
JSE Building	One Exchange Square, 2 Gwen Lane, Sandown, 2196	Office	*	18 163.00	0.0	672 000
24 Central	6 Gwen Lane, Sandown, 2196	Mixed use (mainly office and retail)	217.86	15 422.39	11.2	465 000
Linbro Park	Portion 3 and 4 of Erf 9 Frankenwald Extension	Industrial	*	12 387.00	0.0	151 600
Crown Mines	Erven 1 and 2 Crown City Extension 1	Industrial	*	11 277.00	0.0	93 000
Total			165.84	57 249.39	11.2	1 381 600

^{*} As the JSE building, Linbro Park and Crown Mines are single tenanted buildings in the property portfolio, the weighted average rental per m2 as at 28 February 2018 has been included in the weighted average rental per m² for the group.

The properties were valued at 28 February 2018 by Peter Parfitt who is an independent, registered professional valuer in terms of the Property Valuers Profession Act, No. 47 of 2000.

Other information

The forward average annualised property yield was 8.20% at 28 February 2018.



STRATEGIC

OVERVIEW

Newpark's strategy is to deliver capital and distribution growth to shareholders by investing in well positioned prime commercial and industrial properties which provide quality cash flows with the potential for upward re-rating on lease renewals and/or redevelopment opportunities within the medium- to long-term.

OUR **BUSINESS** MODEL

How Newpark creates value



FINANCIAL CAPITAL

Long- and short-term borrowings

Cash generated from operations for year ended 28 February 2018

R96 million Efficient systems, controls and processes

R904 million R453 million



Income and capital growth for shareholders



MANUFACTURED CAPITAL





Enhanced portfolio Well-managed portfolio of properties generating growing income



INTELLECTUAL CAPITAL

Regulatory compliance

Executive and non-executive directors with extensive industry expertise and experience Sound governance structures



Optimal investment decisions

Transparent disclosure



HUMAN CAPITAL

Properly constituted board and subcommittees with appropriate experience and independence

Remuneration policy aimed at attracting and retaining key staff



Retention of key employees

Attracting top talent



SOCIAL AND RELATIONSHIP CAPITAL

Established symbiotic relationship with major tenants and other business partners

Established social and ethics committee



Enduring relationships with tenants and partners

Positive contribution to wider South African society



NATURAL CAPITAL



Efficient use of constrained resources such as water and electricity



Waste recycling and reduction in the carbon footprint

STRATEGIC **FOCUS**

Managing assets responsibly to deliver capital and distribution growth to shareholders

Providing access to funding essential for operations and the group's ability to create value

Investing in strategic

Maintaining properties to enhance their value and continually deliver on tenants' expectations

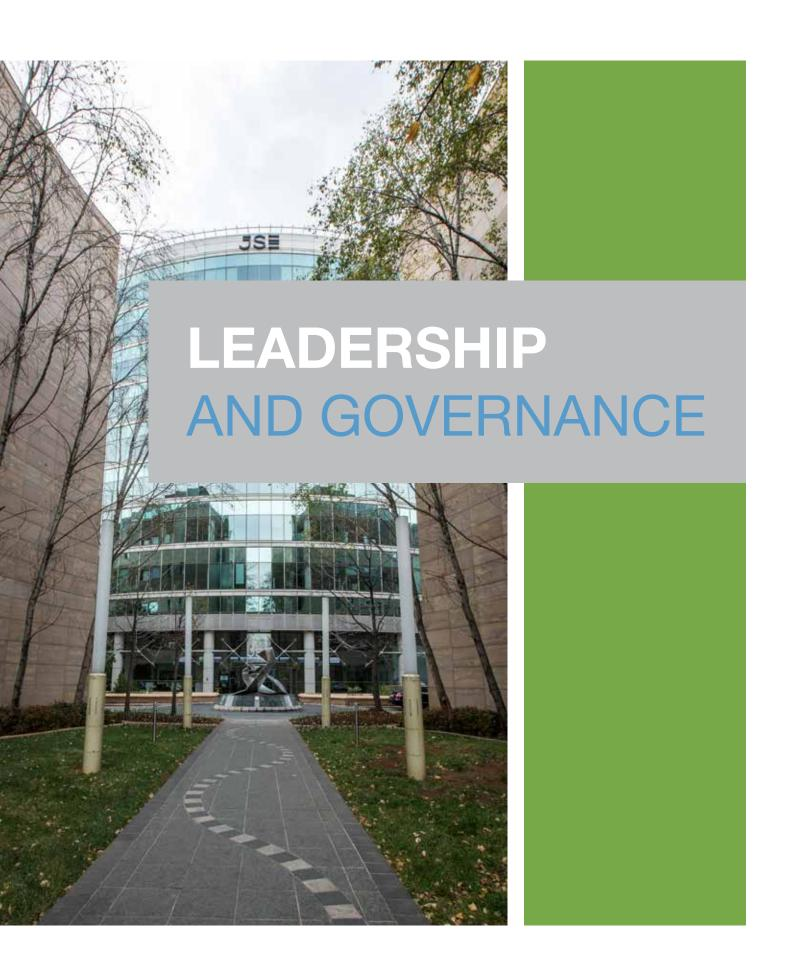
STRATEGIC

OVERVIEW (continued)

STAKEHOLDER ENGAGEMENT

The board believes that establishing strong partnerships with the company's stakeholders is crucial to managing the risks and capitalising on the opportunities arising from its business activities. Key stakeholders are groups who have an impact on Newpark's business strategy and are materially impacted by its business activities. Newpark is committed to ensuring timeous, effective and transparent communication with shareholders and other stakeholders as set out below.

Key stakeholders	Key issues	How Newpark engages	Responsibility
Shareholders	 Distribution consistency Consistent investment performance Strategy execution Portfolio growth Capital appreciation Risk management Accessibility of executives Timeous information 	 Investor publications Circulars, annual and interim results reporting SENS announcements Integrated report AGM Newpark's website 	Board of DirectorsCEOFD
Financiers	 Capital management Sustainability Investment performance Cash generation Corporate governance and compliance Risk management 	Agreed reportingRegular meetingsIntegrated report	CEOFDNewpark asset managers
Business partners and suppliers	 Professional working relationships An understanding of the group's performance standards and requirements Timely payment Fair business practices 	 Fosters a culture of teamwork Regular meetings Service level agreements or terms of reference, which include performance expectations 	CEOFDNewpark asset managers and senior management
Tenants	Property managementReasonable rentals and escalationsGood upkeep and maintenance ofbuildings	 Asset and property management meet with the tenants on a regular basis and conduct regular site visits to Newpark's properties 	 Asset and property managers
Independent Valuers	- Reliable and timeous information	Regular information flowFormal and ad hoc meetings	CEOFDInvestment Committee Chairman
Government and regulators	 Compliance Taxation Adherence to JSE Listings Requirements Company legislation Utility issues Rates clearances Zoning 	 Engages with local authorities both directly and via its property managers and external consultants 	ManagementOutsourced property administratorsExternal consultants
Industry associations	Introduction of new legislationGlobal and local trends	Newpark managers belongto industry bodies includingSAPOA and SA ShoppingCentre Council	ManagementProperty managers
Communities	Socio-economic developmentEnvironmental impactResponsible corporate citizenship	Regular evaluation of thegroup's impact on societyand the environment	ExecutivesProperty managers



CHAIRMAN

AND CEO'S REPORT

It is our pleasure to present Newpark's third integrated report.

Newpark's rationale for listing was to create of a platform from which to raise capital for the acquisition of attractive real estate assets offering the potential for both capital and income growth.

Whilst acquisitive activity over the preceding twelve months has been muted, it should be noted that this is largely a consequence of Newpark's disciplined approach, which seeks investment opportunities that offer shareholders long-term value. For the better part of the financial year, the gap in buyer *versus* seller expectations of fair value, was not conducive to concluding appropriate transactions, although this situation does appear to be changing with a healthy activity pipeline starting to form.

Investment strategy

Whilst Newpark's mandate is relatively broad, the focus is on well positioned prime commercial and industrial properties which provide quality cash flows with the potential for upward re-rating on lease renewals and/or redevelopment opportunities within the medium- to-long term (five years to 20 years). In addition to the core business of acquiring and developing physical assets in South Africa, Newpark continues to explore the potential for investment into real estate that offers good value in certain offshore markets that align with our investment philosophy.

Results

Newpark's balance sheet remains robust with healthy gearing levels improving from 33.5% to 32.7%, during the current year.

Revenue for the financial year was R136.5 million (up 24%), which realised an operating profit before fair value adjustments of R103.7 million (up 24%) and, after allowing for fair value adjustments and the net cost of finance, resulted in total comprehensive income of R79,8 million (down 16%). Earnings were 79.79 cents per share (F2017: 95.20 cents per share) and distributable earnings grew by 6,5% to 52.80 cents per share (F2017: 49.56 cents per share), which is consistent with the projections provided.

Market conditions

GDP growth of 1.3% remained disappointingly low. Expectation of a strengthening of the economy in 2018 seems to be more concrete, with a less uncertain political environment busy unfolding in South Africa at present.

The fiscal policy of South Africa remains under pressure with high government debt, coupled with high borrowing costs, particularly in a low growth environment, placing the South African economy in a very difficult position.

From an interest rate perspective, the Repo rate has moved into a cutting cycle which bodes well for stimulating some GDP growth.

As alluded to earlier, a positive impact on the physical property market of an otherwise bleak macroeconomic picture, is the shift in pricing expectations of sellers that we are currently witnessing – something which is resulting in a reasonable pipeline of potential acquisitions being brought to fruition.

Funding

During the period under review, Newpark Towers consolidated and refinanced the R230.9 million bridging loan together with the R270 million term loan from RMB into a new five-year R500 million term loan with reasonable interest rates (with RMB).

Consistent with the board's interest rate risk management policy, 81% of the interest rate risk has been hedged with interest rate swaps expiring in 2019 and 2020, and the balance of the interest rate risk is subject to a cap, which guards against a blow-out scenario.

Portfolio performance

The portfolio remains in a healthy state with no vacancies in the office and industrial properties segments. Vacancies of 11.2% (by gross rental) in the mixed-use (mainly office and retail) segment is receiving management's attention. Importantly, Newpark's buildings continue to attract and retain high quality tenants which are prepared to sign long-term leases (more than 70% of leases (based on gross rentals) expiring after 2023).

Governance structure

Newpark prides itself on adhering to the highest benchmarks of corporate governance, and on the commitment of its leadership to both the business and these high standards. The 100% attendance record of all meetings of the board and various sub-committees bear testimony to this commitment and is particularly pleasing to note. This report sets out the robust governance structures that were implemented ahead of the listing on the JSE, and which are adhered to.

Sustainability

Newpark is serious about managing its business in a sustainable manner and prides itself on fulfilling its responsibility to act as a good corporate citizen. Obviously, this philosophy encompasses the financial performance and risk management of the group, which it strictly adheres to, but importantly it also extends to the social and environmental spheres and the impact that Newpark is able to have on society and the environment.

During the year, Newpark embarked on its journey to become B-BBEE compliant. The board remains committed to transformation and it intends on improving this aspect of Newpark's business.

Prospects

Newpark will continue to focus on a disciplined approach to the acquisition of high quality properties that offer meaningful growth in both capital and income. In the year ahead, the emphasis will be on closing a number of the transactions that are in the current pipeline in order to grow the portfolio in a manner that is value enhancing for shareholders. In addition to the core business of acquiring and developing physical assets in South Africa, Newpark continues to explore the prospect of investing in offshore real estate markets.

The board is mindful of the current pressures experienced by tenants in the mixed-use (retail and office) segment, manifesting in higher than desired vacancies for the short term. Notwithstanding, Newpark budgeted to deliver growth of 6.0% to 8.0% on its 2018 year distributions, and more importantly, be well positioned for above average growth thereafter.

The forecast is based on the assumption that a stable macro-economic environment will prevail, no material tenant defaults will occur and operating cost increases will not exceed inflation. This forecast has not been audited or reviewed by the company's auditors.

Finally, we would like to extend our appreciation to our fellow directors for their sound advice, valued guidance and unflagging commitment over the past year.

Gary Harlow

Chairman

Simon Fifield

CEO

CORPORATE

GOVERNANCE REPORT

Newpark is committed to upholding the highest standards of ethics, transparency and good governance while pursuing wealth and value creation. The board is the focal point of good governance exercising sound judgement and leading with integrity. It is committed to implementing governance principles and practices, as are sensible for Newpark, in accordance with the recommendations of King IV. Independent corporate governance consultants were engaged to ensure that all directors are fully conversant with best practice and current thinking with regard to corporate governance. All directors are required to attend a formal director induction programme at the Institute of Directors.

Ethical leadership

Newpark is committed to maintaining the highest standards of ethics and business conduct. The board is the focal point of the group's values and ethics, which reflects the directors' belief in free and fair dealings and, with commitment to compliance with all relevant laws and regulations. The directors' good standing and reputation in the business community validates this commitment. The group has implemented a code of ethics ("the Code") that stipulates, among other things, that:

- all stakeholders must act in good faith with skill and care;
- bribery in any form is not tolerated;
- conflicts of interest must be declared; and
- compliance with all relevant and applicable legislation is of the utmost importance.

All employees working on the portfolio have been made aware of their responsibilities as set out in the Code. The social and ethics committee is responsible for reviewing the Code annually.

The board confirms that it is not aware of any transgressions of the Code during the year under review and that no issues of non-compliance have arisen. No fines or prosecutions have been levied against the group during the period under review.

The board

Members

Executive directors

Simon Fifield (CEO)

Dries Ferreira (FD)

Independent non-executive directors

Gary Harlow (Chairman)

Howard Turner

David Sevel

Stewart Shaw-Taylor

Non-executive directors

Dionne Hirschowitz

Kevin Ellerine

Barry van Wyk

Newpark's board comprises two executive directors and seven non-executive directors, of whom four, including the Chairman of the board, Gary Harlow, are independent. The responsibilities of the independent non-executive Chairman, the CEO, and the remaining independent non-executive, non-executive and executive directors, are strictly separated to ensure that no director can exercise unfettered decision-making. The non-executive directors and the independent non-executive directors, contribute a wide range of relevant industry skills, knowledge and experience, to the board's decision-making processes. Ultimate control of the group rests with the board while the executives are responsible for the proper execution of the group strategy. To achieve this, the board determines the objectives of the group and sets the philosophy for investments, performance and ethical standards. Quarterly board meetings are held with additional meetings convened where necessary.

Newpark's executive directors do not have fixed-term contracts and have a notice period, for termination or resignation, of three calendar months. There is no restraint of trade period in place in respect of executive directors. In terms of the company's Memorandum of Incorporation ("MOI"), one-third of the directors must be re-elected annually.

Functions and responsibilities of the board

A formal board charter is in place. This sets out the board's responsibilities and the authorities that govern the actions of the board and its directors with a view to ensuring the sustainability of the company. The board confirms that it is responsible for ensuring the following functions as set out in the board charter:

- Maintaining good corporate governance and the implementation of the code of corporate practices and conduct as set out in recommendations of King IV.
- Ensuring that the group performs at an acceptable level and that its affairs are conducted in a responsible and professional manner.
- Upholding the board's responsibilities to all stakeholders.

Although certain responsibilities are delegated to committees or executives, the board acknowledges that it is not discharged from its obligations with regard to these matters. The board acknowledges its responsibilities as set out in the board charter in the following areas:

- Adoption of strategic plans and ensuring that these plans are carried out by the executives.
- Monitoring of operational performance of the business against predetermined budgets and targets.
- Monitoring performance at both operational and executive level
- Ensuring that the group complies with all relevant laws, regulations and codes of business practice.
- The development of a policy and plan that provides for an effective system and process of risk management.
- Ensuring a clear division of responsibilities at board level to ensure a balance of power and authority.
- Ensuring the integrity of the group's integrated report.
- Appointing the chief executive officer.
- Establishing a framework for the delegation of authority.

Independence of the board

Newpark ensures the independence of the board through the following practices:

- Appointment of an independent non-executive director as chairman.
- Clear separation of the roles of chairman and CEO.
- Appointment of a minimum of three independent non-executive directors.
- The audit and risk committee is comprised of only independent non-executive directors while the remuneration committee and social and ethics committee comprise a majority of independent non-executive directors.
- The audit and risk committee, investment committee, remuneration committee, and social and ethics committee are chaired by independent non-executive directors.
- No service contracts are in place in respect of non-executive directors.
- All directors have access to the advice and services of the company secretary and with prior agreement from the chairman, all directors are entitled to seek independent professional advice concerning the affairs of the group at the group's expense.

The independence of the independent non-executive directors was assessed and all were deemed to meet the requirements of independence in terms of the recommendations of King IV. The continued independence of these directors will be annually evaluated and confirmed.

Nominations

The board is collectively responsible for the identification, assessment and appointment of new directors, in a formal and transparent manner that is free from the dominance of any one particular shareholder. Any new appointees must possess the requisite skills to make a meaningful contribution to board deliberations and to enhance the composition of the board.

Due to the size of the group, the board does not currently deem it necessary to establish a nominations committee.

Directors' personal interests

A full list of directors' interests is maintained and directors at the beginning of each board meeting are required to confirm that the list is correct. Directors recuse themselves from any discussion and decision in which they have a material financial interest.

Attendance at meetings

The attendance at meetings are recorded in the table below. All meetings were attended by all the members of the board.

NEWPARK BOARD MEETING ATTENDANCES FOR THE YEAR ENDED 28 FEBRUARY 2018

	Name	Date of meeting	Date of meeting	Date of meeting	Date of meeting	TOTAL
	Executive Directors	24.05.2017	18.07.2017	10.13.2017	26.01.2018	
1.	S.P. Fifield			V		4(4)
2.	J.A.I. Ferreira		V	V	V	4(4)
	Non-executive directors					
3.	G. Harlow (C)	$\sqrt{}$	$\sqrt{}$		$\sqrt{}$	4(4)
4.	H. Turner			V	V	4(4)
5.	D. Sevel			V	V	4(4)
6.	B. van Wyk				V	4(4)
7.	D.T. Hirschowitz		V	V	V	4(4)
8.	K.M. Ellerine				V	4(4)
9.	S. Shaw-Taylor			√	√	4(4)

CORPORATE

GOVERNANCE REPORT (continued)

Audit and risk committee

Members: Howard Turner (Chairperson), Gary Harlow, and

As Gary Harlow is the Chairman of the board and a member of the audit and risk committee, his dual role will be tabled for shareholder approval approved at every Annual General Meeting ("AGM") of the company.

Invitees: CEO, FD, company secretary and the external

auditors.

The committee meets at least three times per year. Special meetings are convened as and when required.

The audit and risk committee is governed by a charter, which was approved by the board and is reviewed annually. The board makes appointments to the committee, which are subject to approval by shareholders annually at the company's AGM. The board has determined that the committee members have the skills and experience necessary to contribute meaningfully to the committee's deliberations. The committee members have

unfettered access to all information, documents and explanations required in the discharge of their duties and to the external auditors. The audit and risk committee is responsible for reviewing the finance function of the company on an annual basis.

The primary role of the audit and risk committee is:

- overseeing the audit process and relations with the external auditors;
- assisting the board in discharging its duties relating to the safeguarding of assets, the operation of adequate systems and internal control processes;
- ensuring that an effective plan for risk management is implemented;
- overseeing the preparation of accurate financial reports and statements in compliance with all applicable legal requirements and accounting standards;
- ensuring compliance with good governance practices;
- nomination of independent external auditors; and
- ensuring the integrity of financial reporting.

Audit and risk committee report

In compliance with its oversight role in relation to the preparation of this report, the audit and risk committee has given due consideration to all factors and risks that may impact the integrity of the integrated report.

The committee is responsible for the company's systems of internal, financial and operational controls. The executive directors are charged with the responsibility of determining the adequacy, extent and operation of these systems. Comprehensive reviews and testing of the effectiveness of the internal control systems in operation are performed by the appointed asset and property managers in conjunction with external audits conducted by external practitioners (whose work will be overseen by, and reported to, the audit and risk committee). These systems are designed to provide reasonable assurance as to the integrity and reliability of the financial statements, to safeguard, verify and

maintain accountability of the company's assets, and to identify and minimise the likelihood of significant fraud, potential liability, loss and material misstatement, while complying with applicable laws and regulations.

Due to the size of the company, the board does not currently consider it necessary to maintain a full-time internal audit function. This position will be reviewed and assessed on an annual basis. The board has mandated the audit and risk committee to initiate internal audit investigations as and when deemed necessary.

The audit and risk committee may authorise the engagement of the external auditors for non-audit services after consideration of the following:

- The essence of the work to be performed may not be of a nature that any reasonable and informed observer would construe as being detrimental to good corporate governance or in conflict with that normally undertaken by the accountancy profession.
- The nature of the work being performed will not affect the independence of the appointed external auditors in undertaking the normal audit assignments; and the work being done may not conflict with any requirement of generally accepted accounting practice or principles of good corporate governance.

The audit and risk committee must consider, on an annual basis, and satisfy itself of the appropriateness of the expertise and experience of the financial director and the company must confirm this by reporting to shareholders in its integrated report that the audit and risk committee has complied with its obligations. In this regard, the audit committee is satisfied that the financial director, Dries Ferreira, is competent and that the finance function has adequate resources with sufficient expertise.

The committee is an integral component of the risk management process and reviews the activities relating to control over significant risks and the implementation of risk management strategies and policies.

The risk management policy is in accordance with industry practice and specifically prohibits Newpark from entering into any derivative transactions that are not in the normal course of the company's business.

Internal financial and operating controls

A framework of financial reporting, internal and operating control has been established by the board to provide reasonable assurance of accurate and timeous reporting of business information, safeguarding of group assets, compliance with relevant laws and regulations and financial information and general operation. The committee has reviewed and is satisfied with the effectiveness of the internal financial and operating controls, the process of risk management and the monitoring of governance and legal compliance within the group.

Meeting attendance

Attendance at audit and risk committee meetings by the directors during the period 1 March 2017 to 28 February 2018 is outlined below:

NEWPARK REIT LIMITED AUDIT AND RISK COMMITTEE MEETING ATTENDANCES REGISTER FOR THE YEAR ENDED 28 FEBRUARY 2018

	Name Members	Date of meeting 24.05.2017	Date of meeting 13.10.2017	Date of meeting 26.01.2018	TOTAL
1	H. Turner (C)	$\sqrt{}$	$\sqrt{}$	$\sqrt{}$	3(3)
2	G. Harlow			√	3(3)
3	D. Sevel			√	3(3)

Combined assurance

Newpark's combined assurance model is based on three levels of assurance for all significant risks. Level one is management assurance instigated by the outsourced property administrators. Level two is internal assurance, achieved through oversight by executive management of the group. Level three is external assurance achieved through the oversight by the independent non-executive directors and the external auditors. By adopting this approach, the group considers that it is doing everything reasonably practicable to give assurance that risks are mitigated and that effective controls are in place.

Investment committee

Members: Gary Harlow (chairman), Barry van Wyk,

Dionne Hirschowitz, Kevin Ellerine and

Stewart Shaw-Taylor

Invitees: CEO, FD

An investment committee charter that governs the investment committee's responsibilities and duties was approved and adopted by the board in FY 2016. All members of this committee have extensive experience and technical expertise in the office, retail and industrial property sectors.

The investment committee considers all acquisitions, disposals and capital expenditure for recommendation to the board.

Remuneration committee

Members: David Sevel (chairman), Howard Turner and

Dionne Hirschowitz.

Invitees: CEO, FD and company secretary.

A charter governs the committee's responsibilities and duties.

Summary of remuneration policy

The committee is responsible for the group's remuneration policy, specifically pertaining to the executive directors. The committee is tasked with ensuring that directors and executives are remunerated fairly and responsibly. The committee considers the mix of fixed remuneration as well as short-term and long-term incentives. Incentives are based on targets that are stretching, verifiable and relevant.

Remuneration of non-executive directors, who do not receive incentive awards, is reviewed and recommended by the committee to the shareholders for approval at the AGM.

For emoluments paid during the 2018 financial year, please refer to note 29 to the financial statements.

The proposed emoluments of the directors for the 2019 financial period are set out in the table below.

The directors are remunerated by Newpark. Other than fees paid to the company secretary in respect of company secretarial services, Capensis Real Estate (a related party to the CEO) for property management services and WellCapital (a related party to the financial director) for accounting services, the company has not entered into any contracts relating to directors and/or managerial remuneration, secretarial and technical fees and restraint payments.

Non-executive directors' fees for the year ended 28 February 2018 and proposed fees for 2019:

	Directors fees	
Position	2018 Actual R	2019 Proposed R
Chairman of the board	238 500	252 810
Member of the board	159 000	168 540
Audit and risk committee chairman	47 700	50 562
Audit and risk committee member	31 800	33 708
Remuneration committee chairman	31 800	33 708
Remuneration committee member	21 200	22 472
Social and ethics committee chairman	31 800	33 708
Social and ethics committee member	21 200	22 472
Investment committee chairman	15 900	16 854
Investment committee member	10 600	11 236

Remuneration implementation report

The remuneration policy resulted in a fixed reward structure whereby the CEO and FD receive quarterly payments. No variable remuneration was paid during the year under review. Both the CEO and FD delivered against the pre-defined objectives linked to the fixed remuneration.

Meeting attendance

The remuneration committee met once during the year and all members were present.

CORPORATE

GOVERNANCE REPORT (continued)

Social and ethics committee

Members: Howard Turner (chairman), David Sevel and

Kevin Elllerine.

Invitees: CEO, FD

The social and ethics committee is a statutory committee focused on monitoring compliance with labour legislation as well as corporate social responsibilities, corporate citizenship, the impact of the company's activities on the environment, health and safety and customer relations. The committee executes the duties assigned to it by the Companies Act as well as any additional duties assigned to it by the board of directors. A charter governs the committee's responsibilities and duties.

Social and ethics committee Report

The board is committed to the spirit and principles of broadbased black economic empowerment (B-BBEE), including socioeconomic development objectives.

The committee assists the board in ensuring that there are appropriate strategies and policies in place to progress transformation.

The committee seeks to address any and all issues pertaining to the transformation of the group into an organisation that is not only relevant in the context of a democratic South Africa, but also to ensure that the composition of the group is fully representative of the cultural landscape that is prevalent in the country. Newpark seeks to implement, through careful and considered processes, measures that do not detract from the group's long-term goal of delivering sustainable returns to all shareholders and stakeholders alike.

The group has taken the decision to adopt a holistic approach to empowerment, addressing skills development, employment equity promotion in the workplace, procurement practices which support developing businesses and suppliers, enterprise creation and equity ownership in the group.

However, in order for the group to remain competitive, enhance profitability and ensure its long-term sustainability, it is imperative that it not only complies with the requirements of the Broad-Based Black Economic Empowerment Act and related Codes of Good Practice (the Codes), but that the implementation of transformation objectives are done in such a manner so as to bring meaningful economic participation to a broad-base of historically disadvantaged individuals through economic exposure and the sharing of wealth creation resulting from the group's economic activities.

Newpark has embarked on its journey to become a compliant B-BBEE company. The group will be performing its second scorecard assessment during the 2019 financial year based on the Property Sector codes which were Gazetted during June 2017.

The group is pursuing an increased focus on transformation and to this end a policy is being drafted which will align to the principles of the Property Sector codes.

Transformation goals and objectives pertain to equal opportunity employment, diversity management, recruitment and selection, rewards and benefits, leadership development and training. The focus in the coming year will be to assess the viability and establish targets for each of the five elements as measured by the Codes

The group's rating relating to its first scorecard assessment measures the group as a level-8 contributor. The objective of the board is for the group to be recognised as a Compliant Contributor within the medium term.

BEE scorecard:

	Element	Weighting	score
1.	Ownership	33	_
2.	Management control	11	_
3.	Enterprise and supplier development	43	5
4.	Socio-economic development	2	-
5.	Economic development	5	_
	Overall Score	94	5
	Adjusted for REIT	132/94x4.69	7

Meeting attendance

Attendance at social and ethics committee meetings by the directors during the period 1 March 2017 to 28 February 2018 is outlined below:

NEWPARK REIT LIMITED SOCIAL AND ETHICS COMMITTEE MEETING ATTENDANCES FOR THE YEAR ENDED 28 FEBRUARY 2018

	Name Members	Date of meeting 13.10.2017	TOTAL
1	H. Turner (C)	$\sqrt{}$	1(1)
2	K. Ellerine		1(1)
3	D. Sevel		1(1)

Howard Turner

Social and ethics committee chairman

Company secretary

The board has direct access to the company secretary, CIS Company Secretaries Proprietary Limited, who provide guidance and assistance in-line with the requirements outlined in the Companies Act, King IV and the JSE Listings Requirements. The independence, competence, qualifications and experience of the company secretary is subject to annual evaluation by the board. For the period under review, the board considered the competence, qualifications and experience of the company secretary and is satisfied that the company secretary is deemed fit to continue in the role as company secretary for Newpark. The company secretary's relationship with the board has been assessed and is considered to be at arm's-length.

Information technology governance

The board is ultimately responsible for IT governance. The financial director oversees the information technology function, attends the executive committee meetings and reports to the CEO. The risks and controls over information technology assets and data are considered by the audit and risk committee.

Dealing in securities by the directors

Dealing in the group's securities by directors and group officials is regulated and monitored as required by the JSE Listings Requirements and the group's policy. Newpark maintains a closed period from the end of a financial reporting period to the date of publication of the financial results.

Promotion of Access to Information Act

There were no requests for information lodged with the group in terms of the Promotion of Access to Information Act, No. 2 of 2000, during the period under review.

Diversity policy

The group is committed to actively managing diversity as a means of enhancing the company's performance by recognising and utilising the contribution of diverse skills and talent of its directors. Diversity may result from a range of factors including age, gender, ethnicity, cultural background, race or other personal factors.

The policy applies to the board. It does not apply to diversity in relation to employees of Newpark, which is covered by the company's employment equity policy, according to South African labour legislation.

The board has adopted a diversity policy at board level and will report annually, in the corporate governance section of the integrated report, on the process it has used in relation to board appointments. The committee will review the policy annually, which will include an assessment of the effectiveness of the policy.

RISK

MANAGEMENT

The board retains overall responsibility for risk management and for the definition of the company's overall risk strategy and tolerance, having considered the recommendations of the audit and risk committee.

Risk	Impact	Mitigation strategies
Investment property portfolio		
Inability to source suitable properties to acquire	Inability to grow the portfolio	Regular interaction with key people in the industry
Damage to investment property	Financial loss to the company and reduced asset value	Comprehensive insurance policy based on replacement value of investment property
		Regular review of insurance policy and insured values
Operational performance		
Vacancies and rental default	Reduced profitability and returns to stakeholders	Strong focus on tenant relationships to ensure retention
	Declining property valuations, reduced net	Targeted leasing strategy
	asset values and risk of breach of financial covenants	Early renewal negotiations
		Effective credit control procedures for defaulting tenants
Financing		
Interest rate risk	Increased cost of borrowings will reduce shareholder value	Maintain appropriate level of fixed interest rates and hedging
Failure to secure funds for acquisitions	Inability to grow the portfolio	Regular interaction with investors and bankers to ensure the availability of equity and/or debt for funding of acquisitions
Governance		
Non-compliance with regulations e.g. JSE requirements	Suspension or termination of the company's listing	Active monitoring by corporate sponsors and company secretary
Reputational risk	Loss of investor confidence and unit price volatility	Regular communication with stakeholders
Skills and systems		
Loss or operational inadequacy of key staff and advisers	Reduced operational capability and consequential impact on shareholder value	Relationships with key advisers governed by appropriately termed contracts
		Ability to replace advisers in the event of failure
		Attractive remuneration and working environment in place to encourage retention of key staff
Information technology ("IT") failure	Loss of revenue as a result of loss of data	Support of appropriately skilled IT
	Impact on the company's reputation in the event that the data is not recovered promptly	resources and contractors

KING IV

APPLICATION REGISTER 2018

Newpark has benchmarked the company's governance practices against the principles of King IV. This King IV application register explains the extent to which Newpark complies with King IV.

King IV principle	Application				
Governance outcome: Ethical culture					
PRINCIPLE 1: Ethical leadership The governing body should lead ethically and effectively.	The board has approved a Code of Conduct for Newpark and ensures that its own and management's conduct set the example for how the company's values are conducted.				
	Measures are in place to ensure that all board members have sufficient working knowledge of the organisation, its industry, its operating context and all key laws, rules, codes and standards.				
PRINCIPLE 2: Organisation values, ethics and culture The governing body should govern the ethics of the organisation in a way that supports the establishment of an ethical culture.	The board ensures compliance with the Code of Conduct is integrated into the strategy and operations of Newpark. The group's ethics are contained in its vision; strategies and operations; its decisions and conduct; and the way it treats its internal and external stakeholders.				
	This Code of Conduct is supported by a Code of Ethics approved during FY 2016. The code provides guidance on ethical conduct in all areas and across all activities of the business.				
PRINCIPLE 3: Responsible corporate citizenship The governing body should ensure that the organisation is and is seen to be a responsible corporate citizen.	The board takes responsibility for and oversees how Newpark promotes opportunities for underprivileged social groupings. A social and ethics committee was constituted during the F2016 in terms of South Africa's Companies Act requirements.				
Governance outcome: Performance and value cre	eation				
PRINCIPLE 4: Strategy, implementation and performance The governing body should appreciate that the organisation's core purpose, its risks and opportunities, strategy, business model, performance and sustainable development are all inseparable elements of the value creation process.	The board challenges and signs off on management's proposed strategies in terms of the group's purpose, business value drivers and the legitimate interests of our stakeholders. Management has processes in place to define and align the group's short-, medium- and long-term macroeconomic, financial, operational and strategic objectives with its risk appetite.				
	The board considers sustainability to be a business opportunity and recognises that all our capital resources are interconnected – as one capital resource is increased or created, another is depleted. The board and management endeavour to balance the use of capital resources to support future sustainability.				
	Policies and operational plans approved by the board include financial, ethical, compliance, sustainability, performance and risk measures.				

KING IV

APPLICATION REGISTER 2018 (continued)

King IV principle

Application

PRINCIPLE 5: Reports and disclosure

The governing body should ensure that reports issued by the organisation enable stakeholders to make informed assessments of the organisation's performance, and its short-, medium- and long-term prospects.

Newpark's integrated report shares the collective thinking applied to material issues impacting on the group's ability to create long-term value. The report aims to provide a balanced and succinct view of Newpark's financial and non-financial performance in accordance with the IIRC framework. It provides information on Newpark's strategies for growth, efficiency, quality, sustainability, corporate governance and accountability.

Our preparation of this report was guided by the principle of materiality. A matter is considered material if it can substantively affect the group's ability to create and sustain value over the short, medium or long term. After determining material matters, we assess these against the need to provide Newpark's actual and potential providers of capital with a concise 360° view of the business.

Governance outcome: Adequate and effective control

PRINCIPLE 6: Role of the governing body

The governing body should serve as the focal point and custodian of corporate governance in the organisation.

The board's role, responsibilities, membership requirements and procedural conduct are documented in a board charter that is reviewed from time to time.

The board has approved a protocol that allows all directors to access any company information they might require.

PRINCIPLE 7: Composition of the governing body

The governing body should comprise the appropriate balance of knowledge, skills, experience, diversity and independence for it to discharge its governance role and responsibilities objectively and effectively.

When determining the number of directors needed, the board considers factors such as the appropriate mix of business, commercial and industry experience and skills. We also decide on the optimum combination of executive, non-executive and independent non-executive members.

Prospective members of the board are independently and thoroughly assessed in line with JSE guidelines. The Newpark board considers this present mix of two executive directors, three non-executive directors and four independent non-executive directors as optimal and compliant with JSE requirements.

PRINCIPLE 8: Committees of the governing body

The governing body should ensure that its arrangements for delegation within its own structures promote independent judgement and assist with balance of power and the effective discharge of its duties.

The board has established a stable and balanced distribution of skills, experience and role allocation through all its committees in terms of paragraph 3.84(b) of the JSE Listings Requirements. A set policy stipulates a clear balance of power and authority at board level, to ensure that no one director has unfettered powers of decision-making.

The board of directors performs the function and responsibility of the nominations committee. A social and ethics committee was constituted during the 2016 financial year in terms of the Companies Act.

PRINCIPLE 9: Performance evaluations

The governing body should ensure that the evaluation of its own performance and that of its committees, its chair and its individual members, support continued improvement in its performance and effectiveness.

The board determines its own role, functions, duties and performance criteria as well as that for directors and board committees. An annual effectiveness self-evaluation is undertaken in respect of the board and its sub-committees and for the year under review, the board satisfied itself that it and its sub-committees operated effectively. In addition, the Chairman also ensures the board operates effectively by regularly engaging with the non-executive directors on their performance and other matters that may need to be raised with Exco. Any pertinent matters of concern are conveyed by the Chairman to the Chief Executive Officer and filtered down to Exco.

King IV principle

Application

PRINCIPLE 10: Delegation to management

The governing body should ensure that the appointment of, and delegation to, management contribute to role clarity and the effective exercise of authority and responsibilities.

The Chief Executive Officer (CEO), Mr Simon Fifield, was appointed by the board on 7 January 2016 and is responsible for executing strategy and the day-to-day business of the company. The CEO is not a member of the remuneration committee or the audit and risk committee. Newpark utilises an approved Delegation of Authority (DoA) framework to assist in maintaining proper delegation of authority. The framework indicates matters reserved for the board and those delegated to management. The board is satisfied that its delegation to management contributes to an effective arrangement by which authority and responsibilities are exercised.

Newpark complies with the provisions of the Companies Act in relation to the appointment and removal of the Company Secretary. The role and function of the Company Secretary is formalised.

PRINCIPLE 11: Risk and opportunity governance

The governing body should govern risk in a way that supports the organisation in setting and achieving strategic objectives.

The board is ultimately responsible for setting the risk appetite of the group, identifying strategic risks and opportunities and managing these. This responsibility for risk governance is expressed in the board charter and risk policy and plan. The board ensures that appropriate risk management programmes are in place and monitors their implementation against key risk indicators. The board has approved and oversees policy that articulates and gives effect to its set direction on risk. Each group operation maintains a risk register listing risks identified in risk workshops and strategic workshops are conducted regularly to evaluate risks.

Each year the board evaluates the company's risks against current realities and resets risk tolerances as necessary.

The board has delegated the management of risk to the group's management team, which executes this responsibility through processes within an established risk management policy and governance framework.

PRINCIPLE 12: Technology and information governance

The governing body should govern technology and information in a way that supports the organisation setting and achieving its strategic objectives.

The board is responsible for IT governance. The CEO directs, controls and measures the IT activities and processes of the group. Internal IT controls are assessed by the audit committee on behalf of the board.

PRINCIPLE 13: Compliance governance

The governing body should govern compliance with applicable laws and adopted, non-binding rules, codes and standards in a way that supports the organisation being ethical and a good corporate citizen.

The board ensures compliance with all relevant South African legislation. It also ensures compliance with the JSE Listings Requirements and King IV. The group also recognises and utilises the IIRC's framework and the Global Reporting Initiative (GRI) guidelines for establishing and reporting on non-financial capitals and sustainability.

PRINCIPLE 14: Remuneration governance

The governing body should ensure that the organisation remunerates fairly, responsibly and transparently so as to promote the achievement of strategic objectives and positive outcomes in the short- medium- and long-term.

The group's remuneration philosophy seeks to reward executive directors and other senior management for individual and group performance. It recognises that these individuals can significantly impact the group's performance over the short, medium and long term. The group's remuneration policy provides a framework for remuneration to attract, retain and motivate employees to achieve the strategic objectives of the organisation, within its risk appetite and risk management framework. The remuneration committee (Remco) assists the board in approaching and administering remuneration. Remco comprises only non-executive directors, which monitors and strengthens the credibility of the group's executive remuneration system.

KING IV

APPLICATION REGISTER 2018 (continued)

King IV principle	Application
PRINCIPI E 15: Assurance	The hoard has approved a charter that mandates the audit and

The governing body should ensure that assurance services and functions enable an effective control environment, and that these support the integrity of information for internal decision-making and of the organisation's external reports.

The board has approved a charter that mandates the audit and risk committee to oversee internal controls established not only for financial matters, but also for operational, compliance and sustainability issues.

Governance outcome: Trust, good reputation and legitimacy

PRINCIPLE 16: Stakeholders

In the execution of its governance role and responsibilities, the governing body should adopt a stakeholder-inclusive approach that balances the needs, interests and expectations of material stakeholders in the best interests of the organisation over time.

Stakeholders are assessed as part of Newpark's risk management process. Stakeholders have been identified as a key strategic pillar, therefore stakeholder risks and concerns are carefully considered when reviewing and refining strategy. The CEO and the Financial Director engage with investors and analysts at corporate level.

The board also engages with shareholders at the annual general meeting and on an *ad hoc* basis when required.

AUDIT AND RISK COMMITTEE

REPORT

The committee comprises three independent non-executive directors, Howard Turner (Chairperson), Gary Harlow and David Sevel. A short curriculum vitae for each of these directors has been set out on pages 6 and 7 of the integrated report, demonstrating their suitable and relevant skills and experience.

The committee aims to meet three times a year. Special meetings are convened as required. The external auditors and executive management are invited to attend every meeting.

The committee's duties are set out on page 18. The audit and risk committee has satisfied itself that PricewaterhouseCoopers Inc. and Eric Mackeown, the designated auditor, are independent of the company and also confirms that their appointment is in accordance with paragraph 3.84 (g)(iii) of the JSE Listings Requirements.

The committee confirms that it is satisfied that the FD, Dries Ferreira is competent, appropriately qualified and experienced and that the finance function has adequate resources and sufficient expertise.

The audit and risk committee recommended the integrated report to the board for approval.

The audit and risk committee recommended the annual financial statements for the year ended 28 February 2018, to the board for approval. The board has subsequently approved the annual financial statements, which will be presented for discussion and adoption at the forthcoming AGM.

The audit and risk committee is satisfied that appropriate risk management processes are in place and has obtained combined assurance from the outsourced property administrators, executive management, the independent non-executive directors and the external auditor. The committee has monitored compliance with the company's risk management policy and confirms that the material aspects complied with the policy.

In accordance with paragraph 3.84(g)(iii) of the JSE Listings Requirements, the committee further confirms that the company has established appropriate financial reporting procedures and that those procedures are operational.

Howard Turner

Audit and risk committee chairman

ANNUAL FINANCIAL STATEMENTS





INDEX

The reports and statements set out below comprise the consolidated financial statements presented to the shareholders:

	Page
Director's responsibilities and approval	31
Group company secretary's certification	32
Directors' report	33
Independent auditor's report	37
Statement of financial position	42
Statement of profit or loss and other comprehensive income	43
Statement of changes in equity	44
Statement of cash flows	46
Accounting policies	47
Notes to the consolidated financial statements	55

DIRECTORS'

RESPONSIBILITIES AND APPROVAL

The directors are required in terms of the Companies Act to maintain adequate accounting records and are responsible for the content and integrity of the consolidated financial statements and related financial information included in this report. It is their responsibility to ensure that the consolidated and separate consolidated financial statements fairly present the state of affairs of the group and company as at the end of the financial period and the results of its operations and cash flows for the period then ended, in conformity with International Financial Reporting Standards. The external auditors are engaged to express an independent opinion on the consolidated financial statements.

The consolidated and separate consolidated financial statements are prepared in accordance with International Financial Reporting Standards and are based upon appropriate accounting policies consistently applied and supported by reasonable and prudent judgements and estimates.

The directors acknowledge that they are ultimately responsible for the system of internal financial controls established by the group and company and place considerable importance on maintaining a strong control environment. To enable the directors to meet these responsibilities, the board of directors sets standards for internal control aimed at reducing the risk of error or loss in a cost-effective manner. The standards include the proper delegation of responsibilities within a clearly defined framework, effective accounting procedures and adequate segregation of duties to ensure an acceptable level of risk. These controls are monitored throughout the group and company and all employees are required to maintain the highest ethical standards in ensuring the group and company's business is conducted in a manner that in all reasonable circumstances is above reproach. The focus of risk management in the group and company is on identifying, assessing, managing and monitoring all known forms of risk across the group and company. While operating risk cannot be fully eliminated, the group and company endeavours to minimise it by ensuring that appropriate infrastructure, controls, systems and ethical behaviour are applied and managed within predetermined procedures and constraints.

The group and company's audit and risk committee plays an integral role in risk management as well as overseeing the group and company's integrated reporting.

The Code of Corporate Practices and Conduct has been integrated into the group and company's strategies and operations.

The directors are of the opinion, based on the information and explanations given by management that the system of internal control provides reasonable assurance that the financial records may be relied on for the preparation of the consolidated financial statements. However, any system of internal financial controls can provide only reasonable, and not absolute, assurance against material misstatement or loss.

The directors have reviewed the group and company's cash flow forecasts for the year to 28 February 2019 and, in the light of this review and the current financial position, they are satisfied that the group and company have or has access to adequate resources to continue in operational existence for the foreseeable future.

The external auditors were given unrestricted access to all financial records and related data, including minutes of meetings of shareholders and the board of directors and committees of the board. The directors believe that all representations made to the independent auditors during their audit are valid and appropriate.

The external auditors are responsible for independently auditing and reporting on the company's consolidated financial statements. The consolidated and separate financial statements have been examined by the group and company's external auditors and their report is presented on pages 37 to 41.

The financial statements set out on pages 42 to 83, which have been prepared on the going concern basis, were approved by the board of directors on 22 May 2018 and were signed on its behalf by:

Gary Harlow

Chairman

Simon Fifield

CEO

Dries Ferreira

Financial Director

GROUP SECRETARY'SCERTIFICATION

Declaration by the Group Secretary in respect of section 88(2)(e) of the Companies Act

In accordance with the provisions of section 88(2)(e) of the Companies Act, I certify that for the year ended 28 February 2018 the company has lodged with the registrar of companies all such returns as are required of a company in terms of the Companies Act, and that all such returns are true, correct and up-to-date.

CIS Company Secretaries Proprietary Limited

Company Secretary

DIRECTORS'

REPORT

The directors have pleasure in presenting their report on the consolidated financial statements of Newpark and the group for the year ended 28 February 2018.

1. NATURE OF BUSINESS

Newpark was registered and incorporated as a public company on 7 December 2015. Newpark is a property holding and investment company, that through its subsidiaries, is invested in A-grade properties.

Newpark's investment strategy is to seek well-positioned prime properties that provide good yielding income flows with a potential of upward rating on lease renewals and/ or re-development opportunities within the medium (5-10 years) to long-term (10-20 years).

The JSE granted Newpark a listing of all of its issued shares on the JSE in the "Diversified REITs" sector of the AltX of the JSE under the abbreviated name: "Newpark".

JSE share code: NRL and ISIN: ZAE000212783 with effect from 3 February 2016.

2. TYPE OF COMPANY

Newpark is registered as a public company in terms of the Companies Act.

3. REVIEW OF FINANCIAL RESULTS AND ACTIVITIES

The consolidated financial statements have been prepared in accordance with International Financial Reporting Standards and the requirements of the Companies Act.

The operating results and state of affairs of the group and company are fully set out in the attached financial statements and do not, in our opinion, require any further comment.

Registered office 51 West Street Houghton Gauteng

Postal address PO Box 3178

Houghton Gauteng 2041

2198

4. AUTHORISED AND ISSUED SHARE CAPITAL

Total number of ordinary shares	Number of shares
Authorised	2 000 000 000
Issued	100 000 001

5. **DIVIDENDS**

The following dividends were declared by Newpark in respect of the year ended 28 February 2018:

- Dividend number 7 was an interim dividend of R26 649 730,26. The dividend was declared on 13 October 2017 to the shareholders recorded in the register of the company as at 3 November 2017 and paid on 6 November 2017.
- Dividend number 8 is the final dividend for the 2018 financial year amounting R26 145 836,48. The dividend was declared on 22 May 2018 and shareholders recorded in the register of the company as at 14 June 2018 will receive the cash distribution on 18 June 2018.

6. **DIRECTORS**

The directors in office at the date of this report are as follows:

Directors	Designation
GD Harlow	Chairman, independent non-executive director
SP Fifield	Chief executive director
JAI Ferreira	Financial director
BD van Wyk	Non-executive director
DT Hirschowitz	Non-executive director
KM Ellerine	Non-executive director
HC Turner	Independent non-executive director
DI Sevel	Independent non-executive director
S Shaw-Taylor	Independent non-executive director

DIRECTORS'

REPORT (continued)

7. DIRECTORS' INTERESTS IN SHARES

As at 28 February 2018, the directors held the following direct and indirect interests in the company:

Interests in shares 28 February 2018

	Beneficial holdings		Non-beneficial holdings			
	Direct	Indirect	Direct	Indirect	Total	%
SP Fifield	55 000	180 000	_	-	235 000	0.2
GD Harlow	-	350 000	-	-	350 000	0.3
S Shaw-Taylor	800 000	-	-	-	800 000	8.0
BD van Wyk	30 000	27 760 689	-	-	27 790 689	27.8
DT Hirschowitz	-	34 010 013	-	-	34 010 013	34.0
KM Ellerine	-	30 223 564	-	-	30 223 564	30.2
HC Turner	390 000	-	-	-	390 000	0.4
	1 275 000	92 524 266	-	-	93 799 266	93.8

28 February 2017

	Beneficial I	noldings	Non-beneficial holdings			
	Direct	Indirect	Direct	Indirect	Total	%
SP Fifield	55 000	180 000	_	-	235 000	0.2
GD Harlow		350 000	_	_	350 000	0.3
S Shaw-Taylor	800 000	_	_	_	800 000	0.8
BD van Wyk \$	20 000	27 724 120	_	_	27 726 120	25.1
DT Hirschowitz	_	34 010 013	_	_	34 010 013	34.0
KM Ellerine	_	30 223 564	_	_	30 223 564	30.2
HC Turner	390 000	_	_	_	390 000	0.4
	1 275 000	92 487 697	_	_	93 762 697	93.8

^{\$ -} The shareholding was corrected on the 2017 'Directors' interests in shares' schedule where one of BD van Wyk's subsidiary entities holding 678 176 Newpark shares was not included in the listing in the prior year. The impact of the change is an increase in the indirect beneficial shareholding of BD van Wyk.

There has been no change to the directors' interest in shares between the end of the financial year and the date of approval of the annual financial statements.

8. DIRECTORS' INTERESTS IN CONTRACTS

None of the directors of the company has, or had, any material beneficial interest, direct or indirect, in transactions that were effected by the group during the period.

9. EVENTS AFTER THE REPORTING PERIOD

The directors are not aware of any material event which occurred after the reporting date and up to the date of this integrated report.

10. GOING CONCERN

The directors believe that the group has adequate financial resources to continue in operation for the foreseeable future and accordingly the consolidated financial statements have been prepared on a going concern basis. The directors have satisfied themselves that the group is in a sound financial position and that it has access to sufficient borrowing facilities to meet its foreseeable cash requirements.

The directors are not aware of any material changes that may adversely impact the group. The directors are also not aware of any material non-compliance with statutory or regulatory requirements or of any pending changes to legislation which may affect the group.

11. AUDITORS

PricewaterhouseCoopers Inc. will continue in office as auditors in accordance with section 90 of the Companies Act, subject to approval of the shareholders at the upcoming annual general meeting. E Mackeown will be the individual registered auditor who will undertake the audit.

12. LEVEL OF ASSURANCE

These financial statements have been audited by our external auditors PricewaterhouseCoopers Inc. in compliance with the applicable requirements of the Companies Act.

13. COMPANY SECRETARY

CIS Company Secretaries Proprietary Limited, represented by Gillian Mary Prestwich BA FCIS, has been appointed as the company secretary.

As required by the JSE Listings Requirements, the board has satisfied itself that the company secretary, together with Ms Prestwich, have appropriate qualifications, expertise and experience. In addition, the board has satisfied itself that there is an arm's-length relationship with the company secretary, due to the fact that the company secretary is not a director of the company.

The address of the secretary is set out below.

Postal address PO Box 61051

Marshalltown

2107

Business address Rosebank Towers

15 Biermann Towers

Rosebank Johannesburg

2196

14. PREPARER

The financial statements were compiled by Dries Ferreira CA(SA).

15. LIQUIDITY AND SOLVENCY

The directors have performed the liquidity and solvency tests required by the Companies Act and confirm that these tests have been satisfied.

16. COMPARATIVES

The 2017 reporting period for the group is comparable to the 2018 reporting period.

17. ANALYSIS OF SHAREHOLDERS

	Number of shares	%
Shareholders' spread analysis as at 28 February 2018		
1 – 1 000 shares	3 182	0.00
1 001 - 10 000 shares	18 878	0.02
10 001 - 100 000 shares	852 421	0.85
100 001 - 1 000 000 shares	5 476 816	5.48
1 000 001 shares and over	93 648 704	93.65
	100 000 001	100.00
Shareholders with an intere	est of 5% or more	in shares
Ellwain Investments		
Proprietary Limited Renlia Developments	32 116 788	32.12
Proprietary Limited	24 725 944	24.73
Ellvest Proprietary Limited	19 270 074	19.27
Ellerine Group Investments		
Proprietary Limited	12 846 715	12.85
	88 959 521	88.96

DIRECTORS'

REPORT (continued)

Public and Non-Public Shareholders	Number of shareholders	Percentage of total	Number of shares	Percentage of total
Public Shareholders Non-Public Shareholders:	53	80.3	6 200 735	6.2
Directors and their associates	13	19.7	93 799 266	93.8
Total	66	100	100 000 001	100.0

18. MEASUREMENTS FOR FINANCIAL RESULTS

Given that Newpark is a REIT, the directors are of the view that distribution per share is a more relevant measurement for financial results than earnings per share and headline earnings per share. Accordingly, in terms of paragraph 3.4(b) (vi) of the JSE Listings Requirements, Newpark has adopted distribution per share as its financial results measurement for trading statement purposes.

INDEPENDENT

AUDITOR'S REPORT TO THE SHAREHOLDERS OF NEWPARK REIT LIMITED

Report on the audit of the consolidated and separate financial statements OUR OPINION

In our opinion, the consolidated and separate financial statements present fairly, in all material respects, the consolidated and separate financial position of Newpark REIT Limited (the Company) and its subsidiaries (together the Group) as at 28 February 2018, and its consolidated and separate financial performance and its consolidated and separate cash flows for the year then ended in accordance with International Financial Reporting Standards and the requirements of the Companies Act of South Africa.

WHAT WE HAVE AUDITED

Newpark REIT Limited's consolidated and separate financial statements set out on pages 42 to 83 comprise:

- the consolidated and separate statements of financial position as at 28 February 2018;
- the consolidated and separate statements of comprehensive income for the year then ended;
- the consolidated and separate statements of changes in equity for the year then ended;
- the consolidated and separate statements of cash flows for the year then ended; and
- the notes to the financial statements, which include a summary of significant accounting policies.

BASIS FOR OPINION

We conducted our audit in accordance with International Standards on Auditing (ISAs). Our responsibilities under those standards are further described in the *Auditor's responsibilities for the audit of the consolidated and separate financial statements* section of our report.

We believe that the audit evidence we have obtained is sufficient and appropriate to provide a basis for our opinion.

INDEPENDENCE

We are independent of the Group in accordance with the Independent Regulatory Board for Auditors Code of Professional Conduct for Registered Auditors (IRBA Code) and other independence requirements applicable to performing audits of financial statements in South Africa. We have fulfilled our other ethical responsibilities in accordance with the IRBA Code and in accordance with other ethical requirements applicable to performing audits in South Africa. The IRBA Code is consistent with the International Ethics Standards Board for Accountants Code of Ethics for Professional Accountants (Parts A and B).

OUR AUDIT APPROACH

Overview



Overall group materiality

• Overall group materiality: R5.8 million which represents 5% of consolidated profit before tax.

Group audit scope

 We performed full scope audits for the property owning entities and specified procedures were performed over the holding companies.

Key audit matters

• Valuation of investment properties as at 28 February 2018.

As part of designing our audit, we determined materiality and assessed the risks of material misstatement in the consolidated and separate financial statements. In particular, we considered where the directors made subjective judgements; for example, in respect of significant accounting estimates that involved making assumptions and considering future events that are inherently uncertain. As in all of our audits, we also addressed the risk of management override of internal controls, including among other matters, consideration of whether there was evidence of bias that represented a risk of material misstatement due to fraud.

INDEPENDENT

AUDITOR'S REPORT TO THE SHAREHOLDERS OF NEWPARK REIT LIMITED (continued)

MATERIALITY

The scope of our audit was influenced by our application of materiality. An audit is designed to obtain reasonable assurance whether the financial statements are free from material misstatement. Misstatements may arise due to fraud or error. They are considered material if individually or in aggregate, they could reasonably be expected to influence the economic decisions of users taken on the basis of the consolidated financial statements.

Based on our professional judgement, we determined certain quantitative thresholds for materiality, including the overall group materiality for the consolidated financial statements as a whole as set out in the table below. These, together with qualitative considerations, helped us to determine the scope of our audit and the nature, timing and extent of our audit procedures and to evaluate the effect of misstatements, both individually and in aggregate on the financial statements as a whole.

Overall group materiality	R5.8 million
How we determined it	5% of consolidated profit before tax
Rationale for the materiality benchmark applied	We chose consolidated profit before tax as the benchmark because, in our view, is the most commonly used benchmark against which performance of profit orientated listed entities in the real estate industry is measured by users, and is a generally accepted benchmark. We chose 5% which is consistent with quantitative materiality thresholds used for profit oriented companies in this sector.

HOW WE TAILORED OUR GROUP AUDIT SCOPE

We tailored the scope of our audit in order to perform sufficient work to enable us to provide an opinion on the consolidated financial statements as a whole, taking into account the structure of the Group, the accounting processes and controls, and the industry in which the Group operates.

The Group consists of three property owning companies (Newpark Towers Proprietary Limited, CP Finance Proprietary Limited and Formprops 61 Proprietary Limited) and two holding companies (Newpark REIT Limited and I.M.P. Properties Proprietary Limited). The properties consist of single tenanted industrial warehouses owned through Formprops 61 Proprietary Limited and CP Finance Proprietary Limited, as well as a single tenant office property and a multi-tenanted mixed use property owned through Newpark Towers Proprietary Limited.

The consolidated financial statements are a consolidation of the three property-owning companies and one holding company, I.M.P. Properties Proprietary Limited, together with the Newpark REIT Limited Company, that collectively represents the Newpark REIT Limited Group.

Based on the financial significance and audit risk, we performed full scope audits on Newpark Towers Proprietary Limited, CP Finance Proprietary Limited and Formprops 61 Proprietary Limited. We performed specific audit procedures over the two holding entities (Newpark REIT Limited and I.M.P. Properties Proprietary Limited) to address the aggregation risk.

The entity level audits as well as the additional procedures performed at group level, including testing of consolidation journals and intercompany eliminations, gave us sufficient appropriate audit evidence regarding the financial information of the Group.

KEY AUDIT MATTERS

Key audit matters are those matters that, in our professional judgment, were of most significance in our audit of the consolidated and separate financial statements of the current period. These matters were addressed in the context of our audit of the consolidated and separate financial statements as a whole, and in forming our opinion thereon, and we do not provide a separate opinion on these matters.

Consolidated Financial Statements

Key audit matters

How our audit addressed the key audit matter

Valuation of investment properties at 28 February 2018

The valuation of investment properties amounting to R1.30 billion and the related fair value adjustment recognised in the statement of comprehensive income of R24,4 million was considered a matter of most significance to our current period audit due to significant judgement management exercised to determine the appropriate valuation method and assumptions applied by management in determining the fair value of the investment properties.

Management engaged an independent property valuer (the valuer) to perform the valuations of properties. The valuer used the discounted cash flow method to determine the fair value. We considered future cash flow values, discount rates and exit capitalisation rates as the significant judgements.

Refer to notes 7 and 23 where further details on the method applied by management, and the assumptions impacting fair value of investing properties, are described.

Our procedures to assess the objectivity and expertise of the valuer included:

- The expert's objectivity or relationship, if any, to the client, including but not limited to financial interests or employment relationships.
- Obtaining confirmation from the South African Institute of Valuers regarding the valuer's affiliation with that body.

We agreed the year end values reported for all the properties to the external valuation reports.

We made use of our internal valuations expertise to consider whether the application of the valuation method is appropriate and performed our own independent valuations. We agreed the market related rents, rental escalations, vacancy, discounts and exit capitalisation rates assumptions to industry benchmarks. Based on our work performed we accepted the assumptions applied by management as consistent with industry benchmarks.

We tested a sample of inputs to management cash flow forecasts, by agreeing them to approved and signed lease agreements/ contracts and other underlying documentation.

We calculated our own independent range of fair values of all properties and compared these to management values. While our range of fair values itself includes subjective assumptions, we considered management's fair values to fall in an acceptable range for properties of the specific type.

SEPARATE FINANCIAL STATEMENTS

We have determined that there are no key audit matters in respect of the separate financial statements to communicate in our report.

OTHER INFORMATION

The directors are responsible for the other information. The other information comprises the information included in the Newpark REIT Limited Integrated Report 2018, which includes the Directors' Report, the Audit Committee's Report and the Company Secretary's Certificate as required by the Companies Act of South Africa. Other information does not include the consolidated and separate financial statements and our auditor's report thereon.

Our opinion on the consolidated and separate financial statements does not cover the other information and we do not express an audit opinion or any form of assurance conclusion thereon.

In connection with our audit of the consolidated and separate financial statements, our responsibility is to read the other information identified above and, in doing so, consider whether the other information is materially inconsistent with the consolidated and separate financial statements or our knowledge obtained in the audit, or otherwise appears to be materially misstated.

If, based on the work we have performed, we conclude that there is a material misstatement of this other information, we are required to report that fact. We have nothing to report in this regard.

INDEPENDENT

AUDITOR'S REPORT TO THE SHAREHOLDERS OF NEWPARK REIT LIMITED (continued)

Responsibilities of the directors for the consolidated and separate financial statements

The directors are responsible for the preparation and fair presentation of the consolidated and separate financial statements in accordance with International Financial Reporting Standards and the requirements of the Companies Act of South Africa, and for such internal control as the directors determine is necessary to enable the preparation of consolidated and separate financial statements that are free from material misstatement, whether due to fraud or error.

In preparing the consolidated and separate financial statements, the directors are responsible for assessing the Group and the Company's ability to continue as a going concern, disclosing, as applicable, matters related to going concern and using the going concern basis of accounting unless the directors either intend to liquidate the Group and/or the Company or to cease operations, or have no realistic alternative but to do so.

Auditor's responsibilities for the audit of the consolidated and separate financial statements

Our objectives are to obtain reasonable assurance about whether the consolidated and separate financial statements as a whole are free from material misstatement, whether due to fraud or error, and to issue an auditor's report that includes our opinion. Reasonable assurance is a high level of assurance, but is not a guarantee that an audit conducted in accordance with ISAs will always detect a material misstatement when it exists. Misstatements can arise from fraud or error and are considered material if, individually or in the aggregate, they could reasonably be expected to influence the economic decisions of users taken on the basis of these consolidated and separate financial statements.

As part of an audit in accordance with ISAs, we exercise professional judgement and maintain professional scepticism throughout the audit. We also:

- Identify and assess the risks of material misstatement of the consolidated and separate financial statements, whether due to fraud
 or error, design and perform audit procedures responsive to those risks, and obtain audit evidence that is sufficient and appropriate
 to provide a basis for our opinion. The risk of not detecting a material misstatement resulting from fraud is higher than for one
 resulting from error, as fraud may involve collusion, forgery, intentional omissions, misrepresentations, or the override of internal
 control.
- Obtain an understanding of internal control relevant to the audit in order to design audit procedures that are appropriate in the
 circumstances, but not for the purpose of expressing an opinion on the effectiveness of the Group's and the Company's internal
 control.
- Evaluate the appropriateness of accounting policies used and the reasonableness of accounting estimates and related disclosures made by the directors.
- Conclude on the appropriateness of the directors' use of the going concern basis of accounting and, based on the audit evidence obtained, whether a material uncertainty exists related to events or conditions that may cast significant doubt on the Group's and the Company's ability to continue as a going concern. If we conclude that a material uncertainty exists, we are required to draw attention in our auditor's report to the related disclosures in the consolidated and separate financial statements or, if such disclosures are inadequate, to modify our opinion. Our conclusions are based on the audit evidence obtained up to the date of our auditor's report. However, future events or conditions may cause the Group and/or Company to cease to continue as a going concern.
- Evaluate the overall presentation, structure and content of the consolidated and separate financial statements, including the disclosures, and whether the consolidated and separate financial statements represent the underlying transactions and events in a manner that achieves fair presentation.
- Obtain sufficient appropriate audit evidence regarding the financial information of the entities or business activities within the group
 to express an opinion on the consolidated financial statements. We are responsible for the direction, supervision and performance
 of the group audit. We remain solely responsible for our audit opinion.

We communicate with the directors regarding, among other matters, the planned scope and timing of the audit and significant audit findings, including any significant deficiencies in internal control that we identify during our audit.

We also provide the directors with a statement that we have complied with relevant ethical requirements regarding independence, and to communicate with them all relationships and other matters that may reasonably be thought to bear on our independence, and where applicable, related safeguards.

From the matters communicated with the directors, we determine those matters that were of most significance in the audit of the consolidated and separate financial statements of the current period and are therefore the key audit matters. We describe these matters in our auditor's report unless law or regulation precludes public disclosure about the matter or when, in extremely rare circumstances, we determine that a matter should not be communicated in our report because the adverse consequences of doing so would reasonably be expected to outweigh the public interest benefits of such communication.

Report on other legal and regulatory requirements

In terms of the IRBA Rule published in Government Gazette Number 39475 dated 4 December 2015, we report that PricewaterhouseCoopers Inc. has been the auditor of Newpark REIT Limited for three years.

PricewaterhouseCoopers Inc.

Director: **E Mackeown**Registered Auditor

Johannesburg 23 May 2018

STATEMENT OF

FINANCIAL POSITION

as at 28 February 2018

	Group			Company	
	Notes	2018 R'000	2017 R'000	2018 R'000	2017 R'000
Assets					
Non-current assets					
Investment properties	7	1 261 766	1 234 246	_	_
Investment in subsidiary	8	_	_	921 149	921 149
Straight-line lease asset	9	99 984	87 758	_	_
Lease incentive	11	17 203	19 849	-	_
		1 378 953	1 341 853	921 149	921 149
Current assets					
Trade and other receivables	12	6 182	4 834	_	_
Amounts due from subsidiaries	17	-	_	114 397	113 445
Current tax receivable		2 273	_	_	_
Lease incentive	11	2 647	2 647	-	_
Cash and cash equivalents	13	1 720	50 746	3	16
		12 822	58 227	114 400	113 462
Total assets		1 391 775	1 400 080	1 035 549	1 034 610
Equity and liabilities					
Equity					
Share capital	14	619 918	619 918	619 918	619 918
Reserves	15	180 412	180 412	180 412	180 412
Retained income/(loss)		103 598	75 024	23 514	(2 679)
		903 928	875 354	823 844	797 652
Liabilities					
Non-current liabilities					
Bank borrowings	16	453 400	270 000	_	_
Derivative financial instruments	10	11 050	3 078	_	_
		464 450	273 078	-	_
Current liabilities					
Amounts due to subsidiaries	17	_	_	211 345	236 503
Trade and other payables	18	23 397	20 611	360	455
Current portion of bank borrowings	16	_	230 882	<u>-</u>	_
Receiver of revenue		-	155	-	_
		23 397	251 648	211 705	236 958
Total liabilities		487 847	524 726	211 705	236 958
Total equity and liabilities		1 391 775	1 400 080	1 035 549	1 034 610

STATEMENT OF PROFIT OR LOSS AND OTHER COMPREHENSIVE INCOME

		Grou	nb	Company	
		12 months ended 28 February 2018 R'000	12 months ended 28 February 2017 R'000	12 months ended 28 February 2018 R'000	12 months ended 28 February 2017 R'000
Revenue	19	136 450	109 663	90 263	24 999
Property operating expenses	20	(26 571)	(22 699)	-	_
Administrative expenses	20	(6 177)	(3 096)	(2 683)	(2 286)
Net gain from fair value adjustment on investment property	22	25 383	37 980	-	_
Net change in fair value of financial instruments at fair					
value through profit or loss	22	(7 972)	(3 777)	-	
Operating profit		121 113	118 071	87 580	22 713
Finance income	21	1 884	3 316	10 301	196
Finance costs	23	(45 639)	(26 190)	(20 477)	(392)
Profit before taxation		77 358	95 196	77 404	22 517
Taxation	24	2 428	_	-	_
Profit for the period		79 786	95 196	77 404	22 517
Other comprehensive income		-	_	-	
Total comprehensive income for the period		79 786	95 196	77 404	22 517
Earnings per share information					
(expressed in cents per share)					
Basic earnings per share (cents)	25	79,79	95,20		
Diluted earnings per share (cents)	25	79,79	95,20		

STATEMENT OF

CHANGES IN EQUITY

	Share capital R'000	Share issue costs R'000	Total share capital R'000	Capital re- organisation reserve R'000	Restated Retained (loss)/income R'000	Restated Total equity R'000
Group						
Balance at 1 March 2016	625 000	(4 994)	620 006	180 412	4 826	805 244
Profit for the period	_	_	_	_	95 196	95 196
Cost related to issue of shares	_	(88)	(88)	_	_	(88)
Distributions	_	_	_	_	(24 999)	(24 999)
Balance at 1 March 2017	625 000	(5 082)	619 918	180 412	75 024	875 354
Profit for the period	-	-	-	-	79 786	79 786
Distributions	-	-	-	-	(51 212)	(51 212)
Balance at 28 February 2018	625 000	(5 082)	619 918	180 412	103 598	903 928
Notes	14	14	14	15		

	Share capital R'000	Share issue costs R'000	Total share capital R'000	Capital re- organisation reserve R'000	Restated Retained (loss)/income R'000	Restated Total equity R'000
Company						
Balance at 1 March 2016	625 000	(4 994)	620 006	180 412	(197)	800 221
Profit for the period	_	_	_	_	22 517	22 517
Costs related to issue of shares*	_	(88)	(88)	_	_	(88)
Distributions	_	_	_	_	(24 999)	(24 999)
Balance at 1 March 2017	625 000	(5 082)	619 918	180 412	(2 679)	797 652
Profit for the period	_	_	-	-	77 404	77 404
Distributions	-	-	_	_	(51 212)	(51 212)
Balance at 28 February 2018	625 000	(5 082)	619 918	180 412	23 514	823 844
Notes	14	14	14	15		

^{*} Share issue costs of R87 536 relates to invoices received and agreed to subsequent to the prior period share issue.

STATEMENT OF CASH FLOWS

		Gro	ир	Company	
	Notes	12 months ended 28 February 2018 R'000	12 months ended 28 February 2017 R'000	12 months ended 28 February 2018 R'000	12 months ended 28 February 2017 R'000
Cash flows from operating activities	110165	11 000	11 000	11 000	11 000
Cash generated from operations	26	96 000	64 967	87 485	22 668
Finance income	20	1 884	3 316	10 301	_
Finance costs		(45 639)	(26 190)	(20 477)	(392)
Net cash from operating activities		52 245	42 092	77 309	22 276
Cash flows from investing activities					
Purchase of investment properties	28	-	(229 032)	-	(228 899)
Purchase of furniture and fittings	7	(2 578)	(1 509)	-	_
Inflow from investment in subsidiary	28	-	1 183	-	_
Net cash from investing activities		(2 578)	(229 358)	-	(228 899)
Cash flows from financing activities					
(Costs associated with) issue of shares	14	-	(88)	-	(88)
Advancement/(repayment) of shareholders' loan	17	-	_	(26 110)	231 720
Distributions paid		(51 212)	(24 999)	(51 212)	(24 999)
Bank borrowings advanced		-	230 882	-	_
Bank borrowings repaid		(47 481)	_	-	_
Net cash from financing activities		(98 693)	205 795	(77 322)	206 633
Total cash and cash equivalent movement for the year	ar	(49 026)	18 529	(13)	11
Cash and cash equivalent at the beginning of the year		50 746	32 217	16	5
Total cash and cash equivalent at end of the year	13	1 720	50 746	3	16

ACCOUNTING POLICIES

1. GENERAL INFORMATION

Newpark REIT Limited ("the company") and its subsidiaries, Newpark Towers Proprietary Limited and I.M.P. Properties Proprietary Limited (together "the group") hold a major portfolio of investment properties in South Africa. The company is listed on the JSE.

1.1 Summary of significant accounting policies

The principal accounting policies applied in the preparation of these consolidated financial statements are set out below. These policies have been consistently applied to all years presented, unless otherwise stated.

1.2 Basis of preparation

Statement of compliance

The consolidated financial statements of Newpark REIT Limited have been prepared in accordance with International Financial Reporting Standards ("IFRS") and IFRS Interpretations Committee ("IFRS IC"), the SAICA Financial Reporting Guides as issued by the Accounting Practices Committee, the Financial Reporting Pronouncements as issued by the Financial Reporting Standards Council, the JSE Listings Requirements and the Companies Act of South Africa.

Functional currency

The functional currency of Newpark REIT Limited is ZAR.

Income and cash flow statements

The group presents its statement of comprehensive income by nature of expense. The group reports cash flows from operating activities using the indirect method. The acquisitions of investment properties are disclosed as cash flows from investing activities because this most appropriately reflects the group's business activities.

1.3 **Segmental reporting**

Operating segments are reported in a manner consistent with the internal reporting provided to the chief operating decision-maker ("CODM"). The CODM, who is responsible for allocating resources and assessing performance of the operating segments, has been identified as the group executive committee ("EXCO") that makes strategic decisions.

The basis of segmental reporting has been set out in note 2.

1.4 Consolidation

Basis of consolidation

The consolidated financial statements incorporate the consolidated financial statements of the group and all investees which are controlled by the group.

The group has control of an investee when it has power over the investee; it is exposed to or has rights to variable returns from involvement with the investee; and it has the ability to use its power over the investee to affect the amount of the investor's returns.

The results of subsidiaries are included in the consolidated financial statements from the effective date of acquisition to the effective date of disposal.

Adjustments are made when necessary to the consolidated financial statements of subsidiaries to bring their accounting policies in line with those of the group.

All intra-group transactions, balances, income and expenses are eliminated in full on consolidation.

Capital reorganisation reserve

Newpark REIT Limited has elected to use the predecessor accounting method, which is based on equivalent US GAAP and UK GAAP guidance for common control transactions. Predecessor accounting does not require the acquirer to restate assets and liabilities to their fair values. The acquirer, i.e. Newpark REIT Limited, incorporated the predecessor carrying values. No goodwill arises in applying the predecessor accounting method.

In accordance with the predecessor method, any difference between the consideration given and the aggregate book value of the assets and liabilities (as of the date of the transaction) is recognised in a separate reserve within equity called the capital re-organisation reserve.

ACCOUNTING

POLICIES (continued)

1. **GENERAL INFORMATION** (continued)

1.5 Significant judgements and sources of estimation uncertainty

In preparing the consolidated financial statements, management is required to make estimates and assumptions that affect the amounts represented in the consolidated financial statements and related disclosures. Use of available information and the application of judgement is inherent in the formation of estimates. Actual results in the future could differ from these estimates which may be material to the consolidated financial statements. Significant judgements include:

Impairment of trade receivables and amounts due by group company

The group assesses its trade receivables and amounts due by group company for impairment at the end of each reporting period. In determining whether an impairment loss should be recorded in profit or loss, the group makes judgements as to whether there is observable data indicating a measurable decrease in the estimated future cash flows from the trade receivable.

Taxation

The context within which this note on Taxation must be read is that the holding company and therefore the group, is recognised as a REIT and tax and deferred tax assets and liabilities are accounted for accordingly.

Judgement is required in determining the provision for income taxes due to the complexity of legislation. There are many transactions and calculations for which the ultimate tax determination is uncertain during the ordinary course of business.

The group recognises liabilities for anticipated tax audit issues based on estimates of whether additional taxes will be due. Where the final tax outcome of these matters is different from the amounts that were initially recorded, such differences will impact the income tax and deferred tax provisions in the period in which such determination is made.

The group recognises the net future tax benefit related to deferred income tax assets to the extent that it is probable that the deductible temporary differences will reverse in the foreseeable future. Assessing the recoverability of deferred income tax assets requires the group to make significant estimates related to expectations of future taxable income. Estimates of future taxable income are based on forecast cash flows from operations and the application of existing tax laws in each jurisdiction. To the extent that future cash flows and taxable income differ significantly from estimates, the ability of the group to realise the net deferred tax assets recorded at the end of the reporting period could be impacted.

Investment properties

The valuation of investment properties was determined principally using discounted cash flow projections, based on estimates of future cash flows, supported by the terms of any existing lease contract and by external evidence such as current market rentals for similar properties in the same location and condition, and using discount rates that reflects current market assessments, of the uncertainty in the amount and timing of the cash flows.

The future rental rates were estimated depending on the actual location, type and quality of the properties and taking into account market data and projections at the valuation date, as well as the expiry of existing lease agreements.

Derivative financial instruments

The valuation of derivative financial instruments was determined using the discount cash flow projections, based on estimates of future cash flows, supported by the terms of the relevant swap agreements and external evidence such as the ZAR 0– coupon perfect-fit swap curve ("the swap curve"). Future floating cash flows are determined using forward rates derived from the swap curve as at 28 February 2018. The net cash flows were discounted using the swap curve as at 28 February 2018.

Residual values and useful lives of assets

Residual values and useful lives of tangible assets are assessed on an annual basis. Estimates and judgements in this regard are based on the historical experience and expectations of the manner in which the assets are to be used, together with the expected proceeds likely to be realised when the assets are disposed of at the end of their useful lives. Such expectations could change over time and, therefore, impact both the depreciation charges and carrying values of tangible assets in the future.

1.6 **Investment property**

Property comprising of freehold land and buildings that is held for long-term rental yields or for capital appreciation or both, is classified as investment property. Investment property is recognised initially at cost, including transaction costs.

Borrowing costs incurred for the purpose of acquiring, developing or producing a qualifying investment property are classified as part of its cost. Borrowing costs are capitalised while acquisition or development is actively under way and cease once the asset is substantially complete or suspended if the development of the asset is suspended.

After initial recognition, investment property is carried at fair value adjusted for carrying values of fixtures and fittings, allowance for future rental escalations and amortised upfront lease costs which are recognised as separate assets. Fair value is based on active market prices, adjusted, if necessary, for any difference in the nature, location and condition of the specific asset. If this information is not available, the group uses alternative valuation methods, such as recent prices on less active markets or discounted cash flow projections. Valuations are performed as at the financial position date by professional registered valuers who hold recognised and relevant professional qualifications and have recent experience in the location and category of the investment property being valued. These valuations form the basis for the carrying amounts in the financial statements. Investment property that is being redeveloped for continuing use as investment property or for which the market has become less active continues to be measured at fair value.

Fair value measurement on property under development is only applied if the fair value is considered to be reliably measurable.

It may sometimes be difficult to determine reliably the fair value of the investment property under development. In order to evaluate whether the fair value of an investment property under development can be determined reliably, management considers the following factors, amongst others:

- The provisions of the development contract.
- The stage of completion.
- Whether the project/property is standard (typical for the market) or non-standard.
- The level of reliability of cash inflows after completion.
- The development risk specific to the property.
- Past experience with similar developments.

The fair value of investment property reflects, among other things, rental income from current leases and assumptions about rental income from future leases in light of current market conditions. The fair value also reflects, on a similar basis, any cash flows that could be expected in respect of the property.

Subsequent expenditure is capitalised to the asset's carrying amount only when it is probable that future economic benefits associated with the expenditure will flow to the company and the cost of the item can be measured reliably. All other repairs and maintenance costs are expensed when incurred.

When a part of an investment property is replaced, the carrying amount of the replaced part is derecognised.

The fair value of investment property does not reflect future capital expenditure that will improve or enhance the property and does not reflect the related future benefits from the future expenditure other than those a rational market participant would take into account when determining the value of the property.

Changes in fair values are recognised in the statement of comprehensive income. Investment properties are derecognised either when they have been disposed of or when the investment property is permanently withdrawn from use and no future economic benefit is expected from disposal.

When the company disposes of a property at fair value in an arm's length transaction, the carrying value immediately prior to the sale is adjusted to the transaction price, and the adjustment is recorded in the statement of comprehensive income within net fair value gain on investment property.

ACCOUNTING

POLICIES (continued)

1. **GENERAL INFORMATION** (continued)

1.7 Furniture and fixtures

Furniture and fixtures are stated at historical cost less accumulated depreciation and impairment charges. Cost comprises the purchase price as well as any other directly attributable costs.

Depreciation is calculated at cost less expected residual value on the straight-line method, which is reviewed annually. The useful lives of fixtures and fittings range from five to six years.

Repairs and maintenance are charges to the statement for profit and loss and other comprehensive income during the financial period in which they are incurred.

Furniture and fittings are linked to specific properties. Consequently, any gains or losses on disposal are incorporated with the gains or losses on the disposal of the investment property.

The fair value portion of the valuation of the building is allocated to furniture and fittings using the depreciable replacement cost method, therefore the two different measurement basis under investment property and furniture and fittings.

The building is fair valued on the income approach based on the discounted cash flow basis, this fair value is allocated to the various components, furniture and fixtures being one of these components.

In determining the value of the furniture and fixtures component the group considers the historic cost less accumulated depreciation as the depreciable replacement cost of furniture and fixtures.

1.8 Interests in subsidiaries

Company consolidated financial statements

In the company's separate financial statements, investment in a subsidiary is carried at cost less any accumulated impairment.

The cost of an investment in a subsidiary is the aggregate of:

- the fair value, at the date of exchange, of assets given, liabilities incurred or assumed, and equity instruments issued by the company; plus
- any costs directly attributable to the purchase of the subsidiary.

1.9 Financial instruments

Classification

The group classifies financial assets and financial liabilities into the following categories:

- Financial assets at fair value through profit or loss held for trading.
- Financial assets at amortised cost.
- Financial liabilities measured at amortised cost.

Classification depends on the purpose for which the financial instruments were obtained/incurred and takes place at initial recognition. Classification is re-assessed on an annual basis, except for derivatives and financial assets designated as at fair value through profit or loss, which shall not be classified out of the fair value through profit or loss category.

Initial recognition and measurement

Financial instruments are recognised initially when the group becomes a party to the contractual provisions of the instruments.

The group classifies financial instruments, or their component parts, on initial recognition as a financial asset, a financial liability or an equity instrument in accordance with the substance of the contractual arrangement.

Financial instruments are measured initially at fair value.

For financial instruments, which are not at fair value through profit or loss, transaction costs are included in the initial measurement of the instrument.

Transaction costs on financial instruments at fair value through profit or loss are recognised in profit or loss.

Subsequent measurement

Financial instruments at fair value through profit or loss are subsequently measured at fair value, with gains and losses arising from changes in fair value being included in profit or loss for the period.

Financial assets at amortised cost are subsequently measured at amortised cost, using the effective interest method, less accumulated impairment losses.

Gains and losses arising from changes in fair value are recognised in other comprehensive income and accumulated in equity until the asset is disposed of or determined to be impaired.

Financial liabilities at amortised cost are subsequently measured at amortised cost, using the effective interest method.

Offsetting financial instruments

Financial assets and financial liabilities are offset and the net amount reported in the statement of financial position when the company has a legally enforceable right to set-off the recognised amounts, and intends either to settle on a net basis, or to realise the asset and settle the liability simultaneously.

Derecognition

Financial assets are derecognised when the rights to receive cash flows from the investments have expired or have been transferred and the group has transferred substantially all risks and rewards of ownership.

Impairment of financial assets

At each reporting date the group assesses all financial assets to determine whether there is objective evidence that a financial asset or group of financial assets has been impaired.

For amounts due to the group, significant financial difficulties of the debtor, probability that the debtor will enter bankruptcy and default of payments are all considered indicators of impairment.

Impairment losses are recognised in profit or loss.

Impairment losses are reversed when an increase in the financial asset's recoverable amount can be related objectively to an event occurring after the impairment was recognised, subject to the restriction that the carrying amount of the financial asset at the date that the impairment is reversed shall not exceed what the carrying amount would have been had the impairment not been recognised.

Reversals of impairment losses are recognised in profit or loss.

Where financial assets are impaired through use of an allowance account, the amount of the loss is recognised in profit or loss within operating expenses. When such assets are written off, the write-off is made against the relevant allowance account. Subsequent recoveries of amounts previously written off are credited against administrative expenses.

Amounts due by/(to) group companies

These include amounts due by/(to) the holding company and the subsidiary company and are recognised initially at fair value plus direct transaction costs.

Amounts due by group companies are classified as financial assets at amortised cost.

Amounts due to group companies are classified as financial liabilities measured at amortised cost.

Trade and other receivables

Trade receivables are measured at initial recognition at fair value and are subsequently measured at amortised cost using the effective interest rate method. Appropriate allowances for estimated irrecoverable amounts are recognised in profit or loss when there is objective evidence that the asset is impaired. Significant financial difficulties of the debtor, probability that the debtor will enter bankruptcy or financial re-organisation, and default or delinquency in payments are considered indicators that the trade receivable is impaired. The allowance recognised is measured as the difference between the asset's carrying amount and the present value of estimated future cash flows discounted at the effective interest rate computed at initial recognition.

The carrying amount of the asset is reduced through the use of an allowance account, and the amount of the loss is recognised in profit or loss within administrative expenses. When a trade receivable is uncollectable, it is written off against the allowance account for trade receivables. Subsequent recoveries of amounts previously written off are credited against administrative expenses in profit or loss.

Trade and other receivables are classified as financial assets at amortised cost.

Trade and other payables

Trade payables are initially measured at fair value, and are subsequently measured at amortised cost, using the effective interest rate method.

ACCOUNTING

POLICIES (continued)

1. **GENERAL INFORMATION** (continued)

1.9 Financial instruments (continued)

Cash and cash equivalents

Cash and cash equivalents comprise cash on hand and demand deposits, and other short-term highly liquid investments that are readily convertible to a known amount of cash and are subject to an insignificant risk of changes in value. These are initially and subsequently recorded at fair value.

Borrowings

Borrowings are initially measured at fair value, and are subsequently measured at amortised cost, using the effective interest rate method. Any difference between the proceeds (net of transaction costs) and the settlement or redemption of borrowings is recognised over the term of the borrowings in accordance with the group's accounting policy for borrowing costs.

Borrowings are classified as current liabilities unless the company has an unconditional right to defer settlement of the liability for at least 12 months after the statement of financial position date.

Derivatives

Derivative financial instruments, which are not designated as hedging instruments, consisting of interest rate swaps and interest rate caps, are initially measured at fair value on the contract date, and are re-measured to fair value at subsequent reporting dates.

Derivatives embedded in other financial instruments or other non-financial host contracts are treated as separate derivatives when their risks and characteristics are not closely related to those of the host contract and the host contract is not carried at fair value with unrealised gains or losses reported in profit or loss.

Changes in the fair value of derivative financial instruments are recognised in profit or loss as they arise. Derivatives are classified as financial assets at fair value through profit or loss – held for trading.

Fair valuation of financial instruments

The company uses fair value measurements to record fair value adjustments to certain financial instruments and to determine fair value disclosures. Derivatives are financial instruments recorded at fair value on a recurring basis. Additionally, from time to time, the company may be required to record other financial assets at fair value on a non-recurring basis. These non-recurring fair value adjustments typically involve application of lower-of-cost-or-market accounting or write-downs of individual assets. Information about the extent to which fair value is used to measure assets and liabilities, the valuation methodologies used and its effect on earnings is included in the note "Fair Value Measurements".

1.10 Income tax

In accordance with the holding company's status as a REIT and the company's status as a Controlled Property Company ("CPC"), the distributions made in line with the holding company's distribution policy meet the requirements of a "qualifying distribution" for the purposes of section 25BB of the Income Tax Act, No. 58 of 1962 ("Income Tax Act"). In determining the tax obligation of the company, the "qualifying distribution" is deducted from taxable profits insofar that it does not create an assessed loss.

The context within which the income tax policy must be read is that the holding company and therefore the group, is recognised as a REIT and tax and deferred tax assets and liabilities are accounted for accordingly.

Current tax assets and liabilities

Current tax for current and prior periods is, to the extent unpaid, recognised as a liability. If the amount already paid in respect of current and prior periods exceeds the amount due for those periods, the excess is recognised as an asset.

Current tax liabilities/(assets) for the current and prior periods are measured at the amount expected to be paid to (recovered from) the tax authorities, using the tax rates (and tax laws) that have been enacted or substantively enacted by the end of the reporting period.

Management periodically evaluates positions taken in tax returns with respect to situations in which applicable tax regulation is subject to interpretation. It establishes provisions where appropriate on the basis of amounts expected to be paid to the tax authorities.

Deferred income tax assets and liabilities

A deferred tax asset is recognised for all deductible temporary differences to the extent that it is probable that taxable profit will be available against which the deductible temporary difference can be utilised. A deferred tax asset is not recognised when it arises from the initial recognition of an asset or liability in a transaction at the time of the transaction, affects neither accounting profit nor taxable profit/(tax loss).

A deferred tax asset is recognised for the carry-forward of unused tax losses to the extent that it is probable that future taxable profit will be available against which the unused tax losses can be utilised.

Deferred tax assets and liabilities are measured at the tax rates that are expected to apply to the period when the asset is realised or the liability is settled, based on tax rates (and tax laws) that have been enacted or substantively enacted by the end of the reporting period.

No deferred tax is recognised on the fair value adjustments to investment property. These assets are realised through sale and as such do not attract capital gains tax in terms of section 25BB of the Income Tax Act, No. 58 of 1962 ("Income Tax Act").

Income tax expenses

Current and deferred taxes are recognised as income or an expense and included in profit or loss for the period after deduction of "qualifying distributions" in terms of section 25BB of the Income Tax Act, except to the extent that the tax arises from:

- a transaction or event which is recognised, in the same or a different period, to other comprehensive income; or
- a business combination.

In accordance with the group's status as a REIT, the distributions declared meet the requirements of a qualifying distribution for the purposes of section 25BB of the Income Tax Act.

Current tax and deferred taxes are charged or credited to other comprehensive income if the tax relates to items that are credited or charged, in the same or a different period, to other comprehensive income.

Current tax and deferred taxes are charged or credited directly to equity if the tax relates to items that are credited or charged, in the same or a different period, directly in equity.

1.11 Leases

Group company is the lessor in an operating lease

Properties leased out under operating leases are included in investment property in the consolidated statement of financial position (note 7). See note 21 for the recognition of rental income.

Group company is the lessor – lease incentives

In negotiating an operating lease with a current tenant, the group agreed to pay a portion of a pre-existing lease commitment of the tenant in order to incentivise the tenant to take up a long-term lease in relation to the group's single tenant building.

The lease incentive is recognised as a reduction of rental income on a straight-line basis over the period.

1.12 Impairment of non-financial assets

The group assesses at each end of the reporting period whether there is any indication that an asset may be impaired. If any such indication exists, the group estimates the recoverable amount of the asset.

If there is any indication that an asset may be impaired, the recoverable amount is estimated for the individual asset. If it is not possible to estimate the recoverable amount of the individual asset, the recoverable amount of the cash-generating unit to which the asset belongs is determined.

The recoverable amount of an asset or a cash-generating unit is the higher of its fair value less costs to sell and its value-in-use.

If the recoverable amount of an asset is less than its carrying amount, the carrying amount of the asset is reduced to its recoverable amount. That reduction is an impairment loss.

An impairment loss of assets carried at cost less any accumulated depreciation or amortisation is recognised immediately in profit or loss.

ACCOUNTING

POLICIES (continued)

1. **GENERAL INFORMATION** (continued)

1.12 Impairment of non-financial assets (continued)

An entity assesses at each reporting date whether there is any indication that an impairment loss recognised in prior periods may no longer exist or may have decreased. If any such indication exists, the recoverable amounts of those assets are estimated.

The increased carrying amount of an asset attributable to a reversal of an impairment loss does not exceed the carrying amount that would have been determined had no impairment loss been recognised for the asset in prior periods.

A reversal of an impairment loss of assets carried at cost less accumulated depreciation or amortisation is recognised immediately in profit or loss.

1.13 Share capital and equity

An equity instrument is any contract that evidences a residual interest in the assets of an entity after deducting all of its liabilities.

External costs directly attributable to the issue of new shares are shown as a deduction in equity from the proceeds. Ordinary shares are classified as equity.

1.14 Revenue

Revenue comprises gross rental revenue including all recoveries from tenants, excluding VAT. Rental revenue from investment property is recognised in the statements of comprehensive income on a straight-line basis over the term of the lease. Lease incentives granted are recognised as an integral part of the total rental income over the lease period. Turnover rentals are recognised on the accrual basis.

The subsidiaries act as a principal on its own account when recovering operating costs from tenants and the recovery of these costs comprise revenue.

Revenue also comprises dividend income received from subsidiary companies.

1.15 Interest

Interest income and expense are recognised within "finance income" and "finance costs" in profit or loss using the effective interest-rate method.

The effective interest-rate method is a method of calculating the amortised cost of a financial asset or financial liability and of allocating the interest income or interest expense over the relevant period. The effective interest rate is the rate that exactly discounts estimated future cash payments or receipts throughout the expected life of the financial instrument, or a shorter period where appropriate, to the net carrying amount of the financial asset or financial liability.

1.16 Dividend distribution

Dividend distributions to the company's shareholders are recognised as a liability in the company financial statements in the period in which the distributions are approved by the company's directors.

1.17 Capital re-organisation reserve accounting

IFRS 3 specifically states that a combination of entities or businesses under common control is excluded from the scope of IFRS 3. There is currently no guidance in IFRS on the accounting treatment for combinations among entities under common control. In developing a policy for capital re-organisation transactions, Newpark REIT Limited considered the guidance issued by other standard setting bodies which use a similar conceptual framework to develop accounting standards.

The predecessor accounting method, which is based on equivalent US GAAP and UK GAAP guidance for common control transactions does not require the acquirer to restate assets and liabilities to their fair values. No goodwill arises in applying the predecessor accounting method.

In accordance with the predecessor method, any difference between the consideration given and the aggregate book value of the assets and liabilities (as of the date of the transaction) is recognised in a separate reserve within equity called the capital re-organisation reserve. The value of this reserve will be analysed on an annual basis.

FINANCIAL STATEMENTS

2. SEGMENTAL INFORMATION

The appointed chief operating decision-maker ("CODM") within the group is the group executive committee ("EXCO"). This is because it is EXCO's responsibility to meet on a frequent basis to review budgets and to assess the operating performance of its operating segments.

The information provided to EXCO summarises financial data and information by property. At 28 February 2018, the group is organised into three main operating segments:

- Mixed use (mainly office and retail)
- Office
- Industrial

The segment information provided to EXCO for the operating segments for the period ended 28 February 2018 has been provided below.

	Mixed use R'000	Office R'000	Industrial R'000	General R'000	Total R'000
2018					
Revenue	49 108	56 568	30 773	_	136 450
Property operating expenses	(23 286)	-	(3 285)	-	(26 571)
Administrative expenses	-	-	-	(6 177)	(6 177)
Fair value adjustments	(24 464)	42 548	7 299	(7 972)	17 411
Finance income	433	-	-	1 451	1 884
Finance expense	(281)	-	-	(45 358)	(45 639)
Profit before taxation	1 510	99 116	34 787	(58 056)	77 358
2017					
Revenue	52 565	56 592	506	_	109 663
Property operating expenses	(22 699)	_	_	_	(22 699)
Administrative expenses	_	_	_	(3 096)	(3 096)
Fair value adjustments	16 768	19 244	1 969	(3 777)	34 202
Finance income	137	_	_	3 178	3 316
Finance expense	(6)	(26 184)	_	_	(26 190)
Profit before taxation	46 765	49 652	2 475	(3 695)	95 196

The amounts provided to EXCO with respect to total assets are measured in a manner consistent with that in the statement of financial position. These assets are allocated based on the operations of the segment.

FINANCIAL STATEMENTS (continued)

2. **SEGMENTAL INFORMATION** (continued)

	Mixed use R'000	Office R'000	Industrial R'000	General R'000	Total R'000
2018					
Investment property	464 748	574 151	222 867	_	1 261 766
Straight-line asset	252	77 999	21 733	_	99 984
Lease incentive	_	19 849	_	_	19 849
Trade and other receivables	6 182	-	-	-	6 182
Receiver of revenue	_	_	2 273	_	2 273
Cash and cash equivalents	_	-	-	1 720	1 720
Total assets per the consolidated financial statements	471 182	672 000	246 873	1 720	1 391 775
2017					
Investment property	487 773	531 603	214 870	_	1 234 246
Straight-line asset	3 727	67 901	16 130	_	87 758
Lease incentive	_	22 496	_	_	22 496
Trade and other receivables	3 562	_	1 272	_	4 834
Cash and cash equivalents			_	50 746	50 746
Total assets per the consolidated					
financial statements	495 062	622 000	232 272	50 746	1 400 080

The amounts provided to EXCO with respect to total liabilities are measured in a manner consistent with that in the statement of financial position.

	Mixed use	Office	Industrial	General	Total
	R'000	R'000	R'000	R'000	R'000
2018					
Bank borrowings	_	_	_	453 400	453 400
Derivative financial instruments	-	-	-	11 050	11 050
Trade and other payables	3 398	19 206	19	774	23 397
Total liabilities per the consolidated					
financial statements	3 398	19 206	19	465 224	487 847
2017					
Bank borrowings	_	270 000	230 882		500 882
Derivative financial instruments	_	3 078	_		3 078
Trade and other payables	2 002	15 755	1 667	1 188	20 611
Receiver of revenue	_	_	155	_	155
Total liabilities per the consolidated					
financial statements	2 002	288 833	232 704	1 188	524 726

	Group		Company	
	2018 R'000	2017 R'000	2018 R'000	2017 R'000
Distributable profit	11000	11 000	11,000	11 000
Distributable profit is calculated as follows:				
Headlines earnings	54 403	57 216	_	
Adjusted for:				
Change in fair value of investment property as a result				
of amortisation of straight-line lease assets and the tax				
consequence thereof	(12 226)	(14 078)	-	
Change in fair value of investment property as a result of				
amortisation of lease incentive	2 647	2 647	-	
Fair value adjustment of financial derivative instrument and the				
tax consequences thereof	7 972	3 777	_	
	52 796	49 562	_	
Number of ordinary shares in issue	100 000 001	100 000 001	_	
Distributable income per share (cents per share)				
From continuing operations (cents per share)	52,80	49,56	_	

3. NEW STANDARDS AND INTERPRETATIONS

3.1 Standards and interpretations effective and adopted in the current period

In the current period, the group has adopted the following standards and interpretations that are effective for the current financial period and that are relevant to its operations:

Amendments to IAS 7 - Presentation of cash flows on disclosure initiative

In January 2016, the International Accounting Standards Board (IASB) issued an amendment to IAS 7 introducing an additional disclosure that will enable users of financial statements to evaluate changes in liabilities arising from financing activities.

The effective date of the amendment is for years beginning on or after 1 January 2017.

The group has adopted the amendment for the first time in the 2018 consolidated financial statements. The impact of the amendment is not material.

3.2 Standards and interpretations not yet effective

Standards and interpretations that are not yet effective for the current financial period and that are relevant to its operations:

IFRS 15 - Revenue from contracts with customers

The FASB and IASB issued their long awaited converged standard on revenue recognition on 29 May 2014. It is a single, comprehensive revenue recognition model for all contracts with customers to achieve greater consistency in the recognition and presentation of revenue. Revenue is recognised based on the satisfaction of performance obligations, which occurs when control of good or service transfers to a customer.

The group expects to adopt the amendment for the first time in the 2019 consolidated financial statements. It is unlikely that the amendment will have a material impact on the group's consolidated financial statements.

Amendment to IFRS 15 - Revenue from contracts with customers

The IASB has amended IFRS 15 to clarify the guidance, but there were no major changes to the standard itself.

The amendments comprise clarifications of the guidance on identifying performance obligations, accounting for licences of intellectual property and the principal versus agent assessment (gross versus net revenue presentation).

The group expects to adopt the amendment for the first time in the 2019 consolidated financial statements. It is unlikely that the amendment will have a material impact on the group's consolidated financial statements.

FINANCIAL STATEMENTS (continued)

3. **NEW STANDARDS AND INTERPRETATIONS** (continued)

3.2 Standards and interpretations not yet effective (continued)

IFRS 16 - Leases

This standard replaces the current guidance in IAS 17 and is a far-reaching change in accounting by lessees in particular.

Under IAS 17, lessees were required to make a distinction between a finance lease (on balance sheet) and an operating lease (off balance sheet). IFRS 16 now requires lessees to recognise a lease liability reflecting future lease payments and a 'right-of-use asset' for virtually all lease contracts. The IASB has included an optional exemption for certain short-term leases and leases of low-value assets; however, this exemption can only be applied by lessees.

For lessors, the accounting stays almost the same. However, as the IASB has updated the guidance on the definition of a lease (as well as the guidance on the combination and separation of contracts), lessors will also be affected by the new standard

At the very least, the new accounting model for lessees is expected to impact negotiations between lessors and lessees. Under IFRS 16, a contract is, or contains, a lease if the contract conveys the right to control the use of an identified asset for a period of time in exchange for consideration.

IFRS 16 supersedes IAS 17, 'Leases', IFRIC 4, 'Determining whether an Arrangement contains a Lease', SIC 15, 'Operating Leases – Incentives' and SIC 27, 'Evaluating the Substance of Transactions Involving the Legal Form of a Lease'.

The group expects to adopt the amendment for the first time in the 2020 consolidated financial statements. It is unlikely that the amendment will have a material impact on the group's consolidated financial statements.

IAS 40, 'Investment property' – Transfers of investment property

These amendments clarify that to transfer to, or from, investment properties there must be a change in use. To conclude if a property has changed use there should be an assessment of whether the property meets the definition. This change must be supported by evidence.

The group expects to adopt the amendment for the first time in the 2020 consolidated financial statements. It is unlikely that the amendment will have a material impact on the group's consolidated financial statements.

4. RISK MANAGEMENT

Capital risk management

The group's objectives when managing capital are to safeguard the group's ability to continue as a going concern in order to provide returns for the shareholders and benefits for other stakeholders and to maintain an optimal capital structure to reduce the cost of capital.

The capital structure of the group consists of equity, disclosed in notes 14 and 15, debt, which includes the borrowings disclosed in note 16, as well as cash and cash equivalents disclosed in note 13 as disclosed in the statement of financial position.

In order to maintain or adjust the capital structure, the group may adjust the amount of distributions paid to the shareholders, return capital to the shareholders, issue new shares or sell assets to reduce debt.

There have been no changes to what the entity manages as capital, the strategy for capital maintenance or externally imposed capital requirements from the previous year.

The gearing ratio is calculated as net debt divided by total capital. Net debt is calculated as total borrowings less cash and cash equivalents. Total capital is calculated as "equity" as shown in the statement of financial position plus net debt.

The gearing ratio at 2018 and 2017 respectively were as follows:

		Group		Company	
	Notes	2018 R'000	2017 R'000	2018 R'000	2017 R'000
	140162	H 000	H 000	H 000	h 000
Total borrowings					
Amount due to group company	17	-	_	211 345	236 503
Bank borrowings	16	453 400	500 882	_	_
Less: Cash and cash equivalents	13	(1 720)	(50 746)	(3)	(16)
Net debt		451 680	450 136	211 342	236 487
Total equity		903 928	875 354	824 113	797 652
Total capital		1 355 608	1 325 490	1 035 455	1 034 139
Gearing ratio		33%	34%	20%	23%

Financial risk management

The company's activities expose it to a variety of financial risks: market risk (including currency risk, fair value interest rate risk, cash flow interest rate risk), credit risk and liquidity risk. The company's overall risk management programme focuses on the unpredictability of financial markets and seeks to minimise potential adverse effects on the company's financial performance.

Risk management is carried out by senior management under policies approved by the directors.

Liquidity risk

Prudent liquidity risk management implies maintaining sufficient cash and the availability of funding through an adequate amount of committed credit facilities.

The group's risk to liquidity is a result of the funds available to cover future commitments. The group manages liquidity risk through an ongoing review of future commitments and credit facilities.

Management monitors rolling forecasts of the company's liquidity reserve on the basis of expected cash flow.

FINANCIAL STATEMENTS (continued)

4. RISK MANAGEMENT (continued)

The table below analyses the company's financial liabilities into relevant maturity groupings based on the remaining period at the statement of financial position to the contractual maturity date.

	Less than one year	Between two and five years
Group		
At 28 February 2018		
Bank borrowings*	_	453 400
Trade and other payables	23 397	_
At 28 February 2017		
Bank borrowings	230 882	270 000
Trade and other payables	20 611	
*Refer to subsequent events note 34.		
Company		
At 28 February 2018		
Trade and other payables	360	_
Amounts due to group company	211 345	_
At 28 February 2017		
Trade and other payables	455	_
Amounts due to group company	236 503	_

Interest rate risk

The company's interest rate risk arises from bank borrowings. Borrowings issued at variable rates expose the company to cash flow interest rate risk which is partially offset by cash held at variable rates. During 2018, the company's borrowings at variable rates were denominated in South African Rand.

The company manages its cash flow interest rate risk by using interest rate swaps and interest rate caps. Such interest rate swaps and caps have the economic effect of converting borrowings from floating rates to fixed rates and capping the amount of interest paid. Generally, the company raises long-term borrowings at floating rates and swaps them into fixed rates that are lower than those available if the company borrowed at fixed rates directly. Under the interest rate swaps, the company agrees with other parties to exchange, at specified intervals, the difference between fixed contract rates and floating-rate interest amounts calculated by reference to the agreed notional amounts.

At 28 February 2018, if interest rates on borrowings and cash and cash equivalents balances had been 1% higher/lower with all other variables held constant, post-tax profit for the period would have been R884 000 (2017: R905 750) higher/lower, mainly as a result of higher/lower interest expense on floating rate borrowings and cash and cash equivalent balances.

The average effective interest rates of financial instruments at the date of the statement of financial position, based on reports reviewed by key management personnel, were as follows:

	Group		Comp	oany
	2018	2017	2018	2017
	%	%	%	%
Cash and cash equivalents up to R50 million through RCF	9.48	6.70	6.20	6.70
Bank borrowings up to R500 million	9.48	9.71	-	_

Credit risk

Credit risk arises from cash and cash equivalents, deposits with banks and financial institutions, as well as credit exposures to customers, including outstanding receivables. For banks, only independently rated parties with a minimum rating of "Baa2" are accepted. If customers are independently rated, these ratings are used otherwise, if there is no independent rating, credit control assesses the credit quality of the customer, taking into account its financial position, past experience and other factors. Individual risk limits are set based on internal or external ratings. The utilisation of credit limits is regularly monitored.

The following table shows the balances with banking counterparties and their external ratings at the statement of financial position date.

	Group		Comp	pany
	2018	2017	2018	2017
	R'000	R'000	R'000	R'000
Financial instruments				
FNB/RMB (Rating – Baa3)	1 720	50 746	3	16

The ratings were obtained from Moody's. The ratings are based on long-term investment horizons. The rating indicates that expectations of default risk are currently low. The capacity for payment of financial commitments is considered adequate but adverse business or economic conditions are more likely to impair this capacity.

Management does not expect any losses from non-performance by this counterparty. The company only transacts with banks that have a minimum rating of Baa3.

Financial assets exposed to credit risk at year-end were as follows:

	Group		Company	
	2018	2017	2018	2017
	R'000	R'000	R'000	R'000
Cash and cash equivalents	1 720	50 746	3	16
Trade and other receivables	6 182	3 562	-	_

The trade and other receivables carrying amount is equal to its fair value. The credit risk rating of trade and other receivables is based on an internal credit risk management module.

Foreign exchange risk

The group is not exposed to foreign exchange risk.

Price risk

The group is not exposed to equity price risk as there are no investments classified as available-for-sale in the statement of financial position. The group is not exposed to commodity price risk.

Fair value estimation

The carrying amounts of the following categories of financial assets and liabilities approximate fair value:

- Derivative financial instruments: Level 2
- Trade and other receivables: Level 3
- Cash and cash equivalents: Level 1
- Bank borrowings: Level 3
- Trade and other payables: Level 3
- Amount due to group company: Level 3
- Loans from shareholders: Level 3
- Investment properties: Level 3

The fair value of financial assets and liabilities that are not traded in an active market is determined by using valuation techniques. Valuation models are used primarily to value unlisted equity, debt securities and other debt instruments for which markets were or have been inactive during the financial year. Some of the inputs to these models may not be market observable and are therefore estimated based on assumptions.

The output of a model is always an estimate or approximation of a value that cannot be determined with certainty, and valuation techniques employed may not fully reflect all factors relevant to the positions the company holds. Valuations are therefore adjusted, where appropriate, to allow for additional factors.

FINANCIAL STATEMENTS (continued)

RISK MANAGEMENT (continued)

Fair value hierarchy

The table below analyses assets and liabilities carried at fair value. The different levels are defined as follows:

Level 1: Quoted unadjusted prices in active markets for identical assets or liabilities that the company can access at measurement date.

Level 2: Inputs other than quoted prices included in level 1 that are observable for the asset or liability either directly or indirectly.

Level 3: Unobservable inputs for the asset or liability.

Levels of fair value measurements

		Gro	up	Comp	pany
		2018	2017	2018	2017
	Notes	R'000	R'000	R'000	R'000
Assets					
Investment properties (level 3)	7	1 261 766	1 234 246	-	_
Investment in unlisted subsidiary (level 3)	8	-	_	921 149	921 149
Amounts due by group company (level 3)		-	_	114 397	113 445
Derivative financial instruments (level 2)	10	-	_	-	_
Trade and other receivables (level 3)	12	6 182	3 562	-	_
Receiver of revenue (level 3)		2 273			
Cash and cash equivalents (level 1)	13	1 720	50 746	3	16
Total assets at fair value		1 271 941	1 288 554	1 035 549	1 034 610
Liabilities					
Bank borrowings (level 3)	16	453 400	500 882	-	_
Amounts due to group company (level 3)	17	-	_	211 345	236 503
Trade and other payables (level 3)	18	23 397	18 611	360	455
Derivative financial instruments (level 2)	10	11 050	3 078	-	_
Loans from shareholders (level 3)		-		-	_
Total liabilities at fair value		487 847	522 571	211 705	236 958

Refer to note 7 for the reconciliation of investment properties from opening to closing balance.

Sensitivity analysis of level 3 Fair Value estimates

		Group		Company	
	Notes	Increase R'000	Decrease R'000	Increase R'000	Decrease R'000
2018					
Assets					
Observable input – 25 bps change in discount					
rate:	7				
Investment properties					
24 Central property		7 253	(7 253)	_	_
JSE building		10 985	(10 985)	_	_
Linbro Park building		2 843	(2 843)	-	_
Crown Mines property		1 446	(1 446)	_	_
Total for level 3 assets at fair value		22 527	(22 527)	-	_

		Group)	Compa	ny
	Note	Increase R'000	Decrease R'000	Increase R'000	Decrease R'000
2018					
Assets					
Observable input – 25 bps change in exit capitalisation					
rate:					
Investment properties	7				
- 24 Central property		14 048	(16 048)	_	_
– JSE building		20 734	(20 734)	-	-
- Linbro Park building		3 695	(3 695)	_	_
- Crown Mines property		2 608	(2 608)	-	-
Total for level 3 assets at fair value		41 085	(41 085)	_	_

		Group	,	Compai	Company	
	Note	Increase R'000	Decrease R'000	Increase R'000	Decrease R'000	
2018						
Assets						
Observable input – 25 bps change in exit						
capitalisation rate:						
Investment properties (25bps change in DISCOUNT rate)	7					
- 24 Central property		5 375	(5 375)	-	-	
 JSE building 		8 427	(8 427)	-	-	
 Linbro Park building 		1 870	(1 870)	-	_	
 Crown Mines property 		840	(840)	-	-	
Total for level 3 assets at fair value		16 512	(16 512)			
Liabilities						
Bank borrowings (100bps change in interest rate)		884	(884)			
Total for level 3 liabilities at fair value	17	884	(884)			

FINANCIAL STATEMENTS (continued)

FINANCIAL ASSETS BY CATEGORY

The accounting policies for financial instruments have been applied to the line items below:

The accounting policies for illiancial metiamonte have a	boon applied to the line from bolow.		
Group – 2018			
	Financial assets at amortised cost R'000	Fair value through profit or loss R'000	Total R'000
Trade and other receivables	6 182	-	6 182
Cash and cash equivalents	1 720	_	1 720
	7 902	-	7 902
Group – 2017			
	Financial assets at amortised cost R'000	Fair value through profit or loss R'000	Total R'000
Trade and other receivables	3 562	_	3 562
Cash and cash equivalents	50 746	_	50 746

Company - 2018

Cash and cash equivalents	3	3
	Fair value through profit or loss R'000	Total R'000

54 308

54 308

Company - 2017

	Fair value through profit or loss R'000	Total R'000
Cash and cash equivalents	16	16

6. FINANCIAL LIABILITIES BY CATEGORY

The accounting policies for financial instruments have been applied to the line items below:

Group - 2018

G10up - 2016		
	Financial liabilities at amortised cost R'000	Total R'000
Bank borrowings Trade and other payables	453 400 23 397	453 400 23 397
	476 797	476 797
Group – 2017		
	Financial liabilities at amortised cost R'000	Total R'000
Bank borrowings Trade and other payables	500 882 18 611	500 882 18 611
	519 493	519 493
Company – 2018		
	Financial liabilities at amortised cost R'000	Total R'000
Amounts due to group company Trade and other payables	211 345 360	211 656 360
	211 705	212 016
	Financial liabilities at amortised cost R'000	Total R'000
Amounts due to group company Trade and other payables	236 503 455	236 503 455

236 958

236 958

FINANCIAL STATEMENTS (continued)

7. INVESTMENT PROPERTIES

Group

	Cost/ valuation R'000	2018 Accumulated depreciation R'000	Carrying value R'000	Cost/ valuation R'000	2017 Accumulated depreciation R'000	Carrying value R'000
Investment property	1 259 518	-	1 259 518	1 231 629	_	1 231 629
Furniture and fixtures	3 911	(1 663)	2 249	3 839	(1 222)	2 617
Total	1 263 429	(1 663)	1 261 766	1 235 468	(1 222)	1 234 246

Reconciliation of investment properties: Group – 2018

	Opening balance R'000	Additions R'000	Fair value adjustment R'000	Depreciation R'000	Closing balance R'000
Investment property	1 231 629	2 505	25 383	-	1 259 518
Furniture and fixtures	2 617	72	-	(440)	2 249
Total	1 234 246	2 578	25 383	(440)	1 261 766

Reconciliation of investment properties: Group – 2017

	Opening balance R'000	Additions R'000	Fair value adjustment R'000	Depreciation R'000	Closing balance R'000
Investment property	980 747	212 902	37 980	_	1 231 629
Furniture and fixtures	1 561	1 509	_	(453)	2 617
Total	982 308	214 411	37 980	(453)	1 234 246

A register containing the information required by Regulation 25(3) of the Companies Regulations, 2011 is available for inspection at the registered office of the company.

	Group		Company	
	2018 R'000	2017 R'000	2018 R'000	2017 R'000
JSE Building	11 000	11 000	11 000	11 000
Portion 25 of Erf 7 Sandown Johannesburg, South Africa				
- Purchase price	18 070	18 070	_	_
- Fair value adjustment	556 081	513 533	_	_
- Straight-line of lease asset	77 999	67 901	_	_
- Lease incentive	19 850	22 496	_	_
	672 000	622 000	_	_
24 Central (mainly office and retail)	0.200	322 333		
Portion 20 of Erf 7 Sandton Township, registration division IR, Province of Gauteng				
- Purchase price	238 000	238 000	_	_
- Fair value adjustment	221 274	245 738	-	_
- Straight-line of lease asset	252	3 727	_	_
- Capitalised expenditure	5 474	4 035	-	_
	465 000	491 500	-	_
Linbro Park				
Portion 3 and 4 of Erf 9 Frankenwald Extension 3 (Linbro Business Park)				
- Purchase price	127 858	127 858	_	_
- Fair value adjustment	4 562	1 573	_	_
- Straight-line of lease asset	18 482	15 569	_	_
- Capitalised expenditure	698	_	_	_
	151 600	145 000	_	_
Crown Mines				
Portion 20 of Erf 7 Sandton Township, registration division IR, Province of Gauteng				
- Purchase price	85 044	85 044	_	_
- Fair value adjustment	7 956	395	_	_
- Straight-line of lease asset	3 251	560	-	_
	93 000	86 000	_	_
Fair value of investment property for				
accounting purposes				
Opening fair value of property assets	1 344 500	1 065 000	_	_
Gross fair value adjustment on investment property	25 383	37 980	_	_
Additions to fixtures and fittings	2 578	1 509	_	_
Depreciation	(440)	(453)	_	_
Acquisition of investment property	-	229 032	_	_
Straight-line lease asset and lease incentive movement	9 579	11 432	_	_
Property valuation	1 381 600	1 344 500	_	_
Less: Straight-line lease income adjustment (note 9)	(99 984)	(87 758)	_	_
Less: Lease incentive receivable (note 12)	(19 850)	(22 496)	_	_
Closing fair value of property assets	1 261 766	1 234 246	_	_

Securities

Mortgage bonds have been registered over investment properties with a fair value of R1 261 766 278 (2017: R1 016 758 947) as security for interest-bearing liabilities at a nominal value amounting to R500 000 000 (2017: R270 000 000). Refer to note 16.

FINANCIAL STATEMENTS (continued)

7. INVESTMENT PROPERTIES (continued)

Details of valuation

The properties were valued on 28 February 2018 using the discounted cash flow of future income streams method. The valuation of the properties were performed by an independent valuer, Peter Parfitt of Quadrant Properties Proprietary Limited, who is a registered valuer in terms of section 19 of the Property Valuers Professional Act, No. 47 of 2000.

At 28 February 2018, the key assumptions and unobservable inputs used by the company in determining fair value were as follows:

	Mixed use %	Office %	Industrial %
Discount rate	14.50	14.25	15.00
Exit capitalisation rate	9.00	8.50	9.79
Capitalised rate	8.50	8.25	8.60

Investment property is required to be fair valued with sufficient regularity that the value is representative of the fair value. All properties were valued by an independent valuer and are carried at the specified value.

Measurement of fair value

Valuation techniques

Discounted cash flows: The valuation model considers the present value of net cash flows to be generated from the property, taking into account expected rental and expense growth rates, vacant periods, lease incentive costs such as rent-free periods and other costs not recovered from tenants. The expected net cash flows are discounted using a discount rate. The discount rate applied is derived using an appropriate capitalisation rate and adding a growth rate based on market-related rentals, testing this for reasonableness by comparing the resultant Rand rate per m² against comparative sales of similar properties in similar locations. Amongst other factors, the capitalisation rate estimation considers the quality of the building, its location, the tenants' credit quality and their lease terms.

Inter-relationship between key unobservable inputs and fair value measurements

The estimated fair value would increase/(decrease) if:

- expected market rental growth was higher/(lower);
- expected expense growth was lower/(higher);
- vacant periods were shorter/(longer);
- the occupancy rate was higher/(lower);
- rent-free periods were shorter/(longer);
- discount rate was lower/(higher); and
- reversionary capitalisation rate was lower/(higher).

8. INVESTMENT IN SUBSIDIARY

Company

Name of company	Holding 2018 %	Carrying amount 2018 R'000	Carrying amount 2017 R'000
As per statement of financial position	-	921 149	921 149
Newpark Towers Proprietary Limited I.M.P. Properties Proprietary Limited – shares value: – Value of loan acquired as part of investment property company – Total purchase price of investment property	100.00 100.00 - -	805 413 115 736 113 250 228 986	805 413 115 736 113 250 228 986

The company acquired 100% of the shares of Newpark Towers Proprietary Limited, a South African property holding company, on 3 February 2016.

The company acquired 100% of the shares of I.M.P. Properties Proprietary Limited and its two subsidiaries, a South African property holding company, on 21 February 2017.

9. STRAIGHT-LINE LEASE ASSET

The operating lease asset arises as a result of the straight-line effect on lease rentals. It relates to the difference between the contractual and accrued rental income.

	Group		Comp	oany	
		Restated			
	2018 R'000	2017 R'000	2018 R'000	2017 R'000	
Reconciliation of movements					
Carrying value at the beginning of the year	87 758	57 550	_	_	
Acquisitions	_	16 130	_	_	
Current year/period movements	12 226	14 078	-	_	
Net carrying value at the end of the year/period	99 984	87 758	-	_	
Non-current asset	99 984	87 758	-	_	
Current asset	_	_	_	_	
	99 984	87 758	-	_	

10. DERIVATIVE FINANCIAL INSTRUMENTS

Fair value measurements

The company records derivative assets and liabilities at fair value.

Fair value is a market-based measurement and is defined as the price that would be received to sell an asset, or paid to transfer a liability, in an orderly transaction between market participants at the measurement date.

A financial instrument's categorisation within a three-level valuation hierarchy is based upon the lowest level of input that is significant to the fair value measurement.

The three levels are defined as follows:

- Level 1 inputs to the valuation methodology are quoted prices (unadjusted) for identical assets or liabilities in active markets.
- Level 2 inputs to the valuation methodology include quoted prices for similar assets and liabilities in active markets, and inputs that are observable for the asset or liability, either directly or indirectly, for substantially the full term of the financial instrument.
- Level 3 inputs to the valuation methodology are unobservable and significant to the fair value measurement.

Derivative assets and liabilities

The fair value of interest rate swaps and interest rate caps is obtained from recognised derivative dealers.

The fair value is calculated using a model that incorporates the contractual terms of the swaps and caps in addition to other such market observable inputs as yield curve and volatility.

The fair value of the interest rate swap and interest rate cap commitments is calculated using a model that incorporates current market prices, market conditions, option volatilities and the terms of the loans on which the commitments have been extended.

Interest rate swaps and interest rate caps are classified as level 2.

	Group		Company	
	2018 R'000	2017 R'000	2018 R'000	2017 R'000
	11 000	11 000	11 000	11 000
Internal models with significant observable market				
parameters (level 2):				
Interest rate swap and interest rate cap (liability)/asset	(11 050)	(3 078)	-	

FINANCIAL STATEMENTS (continued)

Interest rate swaps and interest rate cap

The notional principal amount of the interest rate swap contracts at 28 February 2018 was R365 000 000 (2017: 135 000 000).

The notional principal amount of the interest rate cap contract at 28 February 2018 was for R135 000 000 (2017: 135 000 000) at a capped JIBAR rate of 8.52%.

At 28 February 2018, the fixed base interest rate is 8.52%, and the main floating rate is three-month JIBAR. Gains and losses have been recognised in the statement of profit or loss and other comprehensive income.

11. LEASE INCENTIVE

	Group		Company	
	2018 R'000	2017 R'000	2018 R'000	2017 R'000
Reconciliation of movements				
Carrying value at beginning of the year/period	22 496	25 142	-	_
Current year/period movement	(2 647)	(2 647)	-	_
Carrying value at end of the year/period	19 850	22 496	-	_
Non-current asset	17 203	19 849	-	_
Current asset	2 647	2 647	-	_
	19 850	22 496	-	-

12. TRADE AND OTHER RECEIVABLES

	Group		Company	
	2018 R'000	2017 R'000	2018 R'000	2017 R'000
Trade receivables	3 931	567	-	_
Prepayments	540	1 272	_	_
Deposits	-	_	-	_
Value added tax	-	_	-	_
Accrued income	1 711	2 995	-	_
	6 182	4 834	-	_
Fair value of trade and other receivables				
Trade and other receivables	6 182	4 834	-	_

Trade receivables fully performing

At 28 February 2018 R1 499 480 (2017: R1 422 508) trade receivables were fully performing.

Trade receivables past due but not impaired

Trade receivables past due related to past due rental income, which is not considered to be impaired as the amounts past due do not exceed the deposits received from lessees. At 28 February 2018, R2 432 000 (2017: R1 861 000) were past due but not impaired.

The ageing of amounts past due but not impaired is as follows:

	Group		Company	
	2018 R'000	2017 R'000	2018 R'000	2017 R'000
30 days past due	1 571	567	-	_
60 days past due	861	217	_	_
90 days past due	-	33	-	_
120 days past due	-	33	-	_
More than 120 days past due	-	795	-	_
	2 432	1 861	-	_

Trade receivables impaired

As of 28 February 2018, R3 000 000 of provisions were raised against possible impairment in trade receivables (2017: R2 563 264). The other classes within trade and other receivables do not contain impaired assets. The factors considered in determining the impairment was the overdue status of the specific tenant, combined with the security the company holds over the rental contract.

Currencies

The carrying amount of trade and other receivables are denominated in the following currency:

	Group		Comp	Company	
	2018 R'000	2017 R'000	2018 R'000	2017 R'000	
Rand	6 182	4 834	-	_	

The maximum exposure to credit risk at the reporting date is the fair value of each class of receivable mentioned above.

13. CASH AND CASH EQUIVALENTS

Cash and cash equivalents consist of:

	Group		Comp	Company	
	2018	2017	2018	2017	
	R'000	R'000	R'000	R'000	
Bank balances	1 720	50 746	3	16	

Facilities

As at 28 February 2018, the company had banking facilities in place of R500 000 000 with RMB of which a total of R453 400 000 has been drawn down (note 16).

Interest on the special deposit account held with RMB is earned at a rate of prime less 1.90%.

Guarantees

The group issued bank guarantees of R1 500 000 through RMB in favour of Eskom.

Credit quality of cash at bank

The credit quality of cash at bank can be assessed by reference to external credit ratings.

Credit rating

	Group		Comp	Company	
	2018	2017	2018	2017	
	R'000	R'000	R'000	R'000	
RMB/FNB (Rating – Baa3)	1 720	50 746	3	16	

The ratings were obtained from Moodys. The ratings are based on long-term investment horizons. The rating indicates that expectations of default risk are currently low. The capacity for payment of financial commitments is considered adequate but adverse business or economic conditions are more likely to impair this capacity.

Management does not expect any losses from non-performance by this counterparty. The company only transacts with banks that have a minimum rating of Baa3.

Currencies

The carrying amount of cash and cash equivalents are denominated in the following currency:

	Group		Comp	Company	
	2018	2017	2018	2017	
	R'000	R'000	R'000	R'000	
Rand	1 720	50 746	3	16	

NOTES TO THE CONSOLIDATED FINANCIAL STATEMENTS (continued)

14. SHARE CAPITAL

	Group		Company	
	2018 number	2017 number	2018 number	2017 number
	Humber	Humber	riumbei	Tiullibei
Authorised				
Ordinary shares of no par value	2 000 000 000	2 000 000 000	2 000 000 000	2 000 000 000
Ordinary type A shares	1 000 000 000	1 000 000 000	1 000 000 000	1 000 000 000
Unissued ordinary shares are under the control of the directors in terms of a resolution of shareholders passed at the last annual general meeting. This authority remains in force until the next annual general meeting.				
Issued				
100 000 001 (2017: 100 000 001) ordinary shares of no par				
value	625 000	625 000	625 000	625 000
Share issue costs	(5 081)	(5 081)	(5 081)	(5 081)
	619 918	619 918	619 918	619 918

15. CAPITAL RE-ORGANISATION RESERVE

On 3 February 2016, the group acquired 100% of the share capital of Newpark Towers Proprietary Limited. This did not result in a substantive economic change and merely resulted in a change in the structure of the group.

Newpark Towers Proprietary Limited's assets and liabilities are ultimately controlled by the same parties both before and after the transaction. IFRS 3 specifically states that a combination of entities or businesses under common control is excluded from the scope of IFRS 3. There is currently no guidance in IFRS on the accounting treatment for combinations among entities under common control. In developing a policy for capital re-organisation transactions, Newpark REIT Limited considered the guidance issued by other standard setting bodies which use a similar conceptual framework to develop accounting standards.

Recognised amounts of identifiable assets acquired and liabilities assumed:

	Group 2016 R'000	Company 2016 R'000
Total purchase consideration	624 938	624 938
Book value of identifiable assets and liabilities acquired under common control	805 350	805 350
Capital re-organisation reserve	180 412	180 412

16. BANK BORROWINGS

	Group		Comp	Company	
	2017 R'000	2016 R'000	2017 R'000	2016 R'000	
Held at amortised cost Non-current Rand Merchant Bank loan 1	453 400	270 000		_	
Current	450 400	210 000			
Rand Merchant Bank loan 2	-	230 882			
Total	453 400	500 882	-	_	

RMB

The bridge loan facility of R230 881 700 applied to settle the vendors of the I.M.P. Properties Proprietary Limited acquisition was restructured into a three-year term loan facility of R500 000 000, consolidating Newpark's existing term loan of R270 000 000, on 24 May 2017. This consolidated term loan facility has a bullet repayment during May 2020. The deal facilitation fee amounted to R1 702 000 (capitalised to the cost of the investment property) and the debt raising fee amounted to R840 400 (capitalised to the principle debt and will be amortised over the term loan period of three years.

The RMB facility is secured by a first mortgage bond over fixed property with a carrying value of R1 259 518 529 and currently attracts a floating rate of three-month JIBAR plus 1.95% on the first R450 million and a floating rate of prime less 1.28% on the remaining R50 million loan respectively. The blended floating rate amounts to 8.920% before the hedging instruments are applied to the borrowings profile. The RMB facility is repayable in May 2022.

Newpark secured two interest rate swaps at 18 January 2016 (for R135 million) and 10 April 2017 (for R230 million) respectively as well as an interest rate cap on this facility on 18 January 2016 (for R135 million). The interest rate cap has the effect that the interest on the RMB borrowings exceeding R365 million is capped at a base rate of 8.52%. In addition, the interest rate swaps secured with RMB has the effect that in respect of the remaining 81% of the interest on the RMB facility, the floating portion of the current rate is swapped for a fixed base rate of 8.085% (R135 million) and 7.700% (R230 million) respectively, before the RMB margin of 1.95%. The interest rate cap expires on 18 January 2019 and the two interest rate swaps expire on 10 April 2020 and 31 May 2022 respectively. Interest on all the derivative instruments mentioned above is payable quarterly.

The R500 million RMB facility includes a R50 million Revolving Credit Facility which is used to optimise the interest cost of Newpark Group.

The all-in weighted average cost of funding is 9.478% (28 February 2017: 9.708%) and the average hedge-term is 2.3 years. It is the board's policy to hedge at least 70% of the exposure to interest rate risk and Newpark currently has 81% of its exposure hedged.

Facilities	Amount R'000	Rate
Expiry May 2020 (facility 1A) – floating rate	450 000	Three-month Jibar+1.95% [8.942%]
Expiry May 2020 (facility 1B) – floating rate	50 000	Prime-1.28% [8.720%]
Total floating rate position	500 000	[8.920%]

Hedge instruments over above facilities	Amount R'000	Hedges of three- month Jibar base-rate
Hedge 1: rate swap – amended on 2017/6/30, replaced by Hedge 4	135 000	8.52%
Hedge 2: rate cap – expires 2019/1/18	135 000	8.52%
Hedge 3: rate swap – expires 2020/4/10 (rolls into Hedge 5)	230 000	7.70%
Hedge 4: rate swap – started 2017/6/30 / expires 2022/5/31	135 000	8.085%
Hedge 5: rate swap - to start 2020/4/10 / expires 2022/5/31	135 000	7.993%
All-in cost of debt		9.478%

NOTES TO THE CONSOLIDATED

FINANCIAL STATEMENTS (continued)

Net debt reconciliation

Group	Cash and cash equivalents R'000	Borrowings due within 1 year '000	Borrowings due after 1 year R'000	Total Net Debt R'000
Net cash/(debt) at 1 March 2016	32 217	_	(270 000)	(237 783)
Cash flows	18 529	_	_	18 529
Acquisition of investment properties	_	(230 882)	_	(230 882)
Later than five years	_	_	_	_
Net cash/(debt) at 28 February 2017	50 746	(230 882)	(270 000)	(450 136)
Cash flows	(49 026)	_	_	(49 026)
Borrowings restructured	-	230 882	(230 000)	882
Borrowings repaid	-	_	46 600	46 600
Net cash/(debt) at 28 February 2018	1 720	-	(453 400)	(451 680)

Company	Cash and cash equivalents R'000	Borrowings due within 1 year '000	Borrowings due after 1 year R'000	Total Net Debt R'000
Net cash/(debt) at 1 March 2016	5	(4 696)	_	(4 691)
Cash flows	11	_	_	11
Acquisition of investment properties	_	(231 807)	_	(231 807)
Later than five years	_	_	_	_
Net cash/(debt) at 28 February 2017	16	(236 503)	_	(236 487)
Cash flows	(13)	_	_	(13)
Borrowings repaid	_	25 158	_	25 158
Net cash/(debt) at 28 February 2018	3	(211 345)	-	(211 342)

	Group		Comp	Company	
	2017 R'000	2016 R'000	2017 R'000	2016 R'000	
Fair value of bank borrowings Bank borrowings	453 400	500 882	-	-	
Currencies					
The carrying amounts of bank borrowings at amortised cost are denominated in the following currency:					
Rand	453 400	500 882	-	_	

17. AMOUNT DUE TO/(FROM) GROUP COMPANY

	Group		Comp	Company	
	2018 R'000	2017 R'000	018 R'000	2017 R'000	
Subsidiary					
I.M.P. Properties Proprietary Limited	-	_	114 397	113 445	
Newpark Towers Proprietary Limited	-	_	(211 345)	(236 503)	
The above amounts are unsecured, carries interest linked to prime and is repayable on demand.					
Fair value of amount due to group company					
Amounts due from group companies	-	_	114 397	113 445	
Amounts due to group company	-	_	(211 345)	(236 503)	
Currencies The carrying amounts of amounts due (to)from group companies are denominated in the following currencies:					
Rand	-	_	114 397	113 445	
Rand	-	_	(211 345)	(236 503)	

18. TRADE AND OTHER PAYABLES

	Group		Comp	Company	
	2018	2017	2018	2017	
	R'000	R'000	R'000	R'000	
Accrued audit fees	357	499	-	_	
Accrued interest	10 577	6 811	-	_	
Deposits received	1 387	1 121	_	_	
JSE tenant expenditure	8 629	8 943	-	_	
Other payables	1 109	2 318	360	455	
Value-added tax	1 338	919	-	_	
	23 397	20 611	360	455	
Fair value of trade and other payables					
Trade payables	23 397	20 611	360	455	
Currencies					
The carrying amounts of trade and other payables are denominated in the following currency:					
Rand	23 397	20 611	360	455	

19. **REVENUE**

	Group		Comp	Company	
	2018	2017	2018	2017	
	R'000	R'000	R'000	R'000	
Rental income	126 871	98 232	90 263	24 999	
Straight-line adjustment of lease income	12 226	14 078	-	_	
Straight-line lease incentive	(2 647)	(2 647)	-	_	
	136 450	109 663	90 263	24 999	

NOTES TO THE CONSOLIDATED

FINANCIAL STATEMENTS (continued)

20. EXPENSES BY NATURE

	Group		Company	
	2018 R'000	2017 R'000	2018 R'000	2017 R'000
Administrative expenses	6 177	3 096	2 683	2 286
Property operating expenses	26 571	22 699	-	_
Total property operating and administrative expenses	32 748	25 795	2 683	2 286
Property operating expenses				
Administration and management fees	1 173	1 834	-	_
Repairs and maintenance	2 025	1 893	-	_
Utilities	16 857	11 810	-	_
Doubtful recoveries	1 762	1 351	-	_
Insurance	260	232	-	_
Depreciation	440	453	-	_
Cleaning	1 143	1 063	-	_
Security	1 731	1 484	-	_
Other expenses	1 181	2 579	-	_
Total property expenses	26 571	22 699	-	_
Administrative expenses				
Directors' fees and costs	2 125	1 810	2 125	1 810
Annual duty	5	3	2	_
Audit fees	434	352	744	7
Administration costs and fees	2 903	723	1 957	467
Management fees received	-	_	(2 327)	_
Bank charges	47	5	1	2
Legal fees	543	1	140	_
Sundry expenses	120	202	41	_
Total administrative expenses	6 177	3 096	2 683	2 286

21. FINANCE INCOME

Interest revenue

	Group		Comp	Company	
	2018 R'000	2017 R'000	2018 R'000	2017 R'000	
Bank Trade and other receivables	1 447 437	3 178 137	2 -	-	
Intergroup loans	-	_	10 299	196	
	1 884	3 316	10 301	196	

22. FAIR VALUE ADJUSTMENTS

	Group		Comp	Company	
	2018	2017	2018	2017	
	R'000	R'000	R'000	R'000	
Net gain from fair value adjustment on investment property Net change in fair value of financial instruments at fair value	25 383	37 980	-	_	
through profit or loss	(7 972)	(3 777)	-	_	
	17 410	34 203	-	_	

23. FINANCE COSTS

	Group		Comp	Company	
	2018 R'000	2017 R'000	2018 R'000	2017 R'000	
Bank fees capitalised against loan amortised	281	_	_	_	
Bank borrowings	43 134	24 486	-	_	
Interest paid interest rate swap	2 219	1 704	-	_	
Other	5	_	-	_	
Intergroup loans	-	_	20 477	392	
	45 639	26 190	20 477	392	

24. TAXATION

	Group		Com	Company	
	2018 R'000	2017 R'000	2018 R'000	2017 R'000	
Major components of the tax (income) expense Current					
Local income tax – recognised in current tax for prior periods	(2 428)	_	-	_	
Deferred					
Originating and reversing temporary differences	-	_	-	_	
	(2 428)	_	-	_	

Reconciliation of the tax expense

Reconciliation between accounting profit/(loss) and tax expense.

	Group		Comp	Company	
	2018 R'000	2017 R'000	2018 R'000	2017 R'000	
Accounting profit/(loss) before tax	77 357	95 196	77 404	22 517	
Tax at the applicable tax rate of 28% (2017: 28%)	21 660	26 655	21 673	6 305	
Tax effect of adjustments on taxable income					
Prior year distribution accrued to prior year tax calculation	-	_	(6 890)	_	
Fair value adjustment not subject to tax	(4 875)	(9 577)	-	_	
Straight-line and lease incentive movements not subject to tax	(2 682)	(3 200)	_	_	
Distribution	(14 783)	(13 878)	(14 783)	(7 000)	
S25BB limitation applied	680	_	_	695	
	_	_	_	_	

In determining the tax obligation of the group, the "qualifying distribution" is deducted from taxable profits insofar that it does not create an assessed loss and therefore no provision has been raised for 2018.

NOTES TO THE CONSOLIDATED FINANCIAL STATEMENTS (continued)

25. EARNINGS PER SHARE

	Gro	Group		Company	
	2018 R'000	2017 R'000	2018 R'000	2017 R'000	
Basic earnings per share					
Basic					
Profit attributable to shareholders	79 786	95 196	77 404	22 517	
Weighted average number of ordinary shares in issue	100 000 001	100 000 001	100 000 001	100 000 001	
Basic earnings per share					
From continuing operations (cents per share)	79,79	95,20			
Diluted earnings per share					
There are no dilutive instruments in issue.					
Profit attributable to shareholders	79 786	95 196	77 404	22 517	
Weighted average number of ordinary shares in issue	100 000 001	100 000 001	100 000 001	100 000 001	
Diluted earnings per share (cents per share)	79,79	95,20			
Headline					
Headline earnings is calculated as follows:					
Profit attributable to shareholders	79 786	95 196	77 404	22 517	
Adjusted for:					
Change in fair value of investment property as a result of appreciation in property value and the tax consequence	(05.000)	(07,000)			
thereof	(25 383)	(37 980)	-	-	
NA/-initial-all control of and in the second of an electric second	54 403	57 216	77 404	22 517	
Weighted average number of ordinary shares in issue	100 000 001	100 000 001	100 000 001	100 000 001	
Headline earnings per share (cents per share)					
From continuing operations (cents per share)	54,40	57,22			

The weighted average number of shares has been calculated as 100 000 001 (2017: 100 000 001) weighted for the full financial year to 28 February 2018, resulting in 100 000 001 (2017: 100 000 001) shares.

26. CASH GENERATED FROM OPERATIONS

	Group		Comp	Company	
	2018 R'000	2017 R'000	2018 R'000	2017 R'000	
Profit/(loss) before taxation	77 358	95 196	77 404	22 517	
Adjustments for:					
Depreciation	440	453	_	_	
Finance income	(1 884)	(3 316)	(10 301)	(196)	
Finance costs	45 639	26 190	20 477	392	
Fair value adjustments – derivatives	7 972	(34 203)	_	_	
Fair value adjustments – investment property	(25 383)	_	_	_	
Straight-line lease assets	(12 226)	(14 078)	_	_	
Lease incentive	2 647	2 647	_	_	
Changes in working capital:					
Trade and other receivables	(1 348)	2 595	_	_	
Trade and other payables	2 786	(10 517)	(95)	(45)	
Amount due to group company	-	_	_	_	
	96 000	64 967	87 485	22 668	

27. **RELATED PARTIES**

Relationships

	Gro	up	Company	
	2018 R'000	2017 R'000	2018 R'000	2017 R'000
Related party balances				
Amounts due from/(to) related parties				
Newpark Tower Proprietary Limited	-	_	(211 345)	(236 503)
I.M.P. Properties Proprietary Limited	-	_	114 397	113 445
Related party transactions				
Interest paid to related parties				
Newpark Towers Proprietary Limited	-	-	20 447	372
Interest received from related parties				
I.M.P. Properties Proprietary Limited	-	_	(10 299)	(196)
Professional services				
JAI Ferreira	660	300	-	_
SP Fifield	1 500	350	-	_

NOTES TO THE CONSOLIDATED FINANCIAL STATEMENTS (continued)

28. ACQUISITION OF PROPERTIES

	2018 R'000	2017 R'000
Consideration at acquisition date		I.M.P. Group properties
Cash	-	227 000
Fees paid in cash	-	1 702
Other costs directly related to the acquisition	-	284
Total purchase consideration	-	228 986
Recognised amounts of identifiable assets acquired and liabilities assumed		
Property – Portion 3 and 4 of Erf 9 Frankenwald Ext 3	-	127 858
Property – Erven 1 and 2 Crown City Ext 1	-	85 044
Straight-line debtor	-	16 130
Total investment properties acquired	-	229 032
Other assets acquired (including cash and cash equivalents)	-	2 409
Other liabilities assumed as part of acquisition	-	(2 454)
Total other net liabilities acquired	-	(45)
PURCHASE CONSIDERATION	_	228 986
Cash flow from acquisition	_	228 986
Cash acquired	_	(1 137)
Total cash outflow from acquisition	_	227 849
Total investment properties	_	229 032
Total other assets acquired (excluding cash)	_	(1 183)

Newpark acquired the two properties held in the I.M.P. Properties Group for a purchase consideration of R228 995 926.

The properties were housed within legal entities which had carried other (immaterial) balances on the balance sheet. Commissions and other costs directly related to the acquisition paid in respect of the transaction amounting to R1 986 375 were capitalised against the cost of the properties at date of acquisition.

The acquisition is consistent with Newpark's investment strategy of acquiring high quality commercial properties that offer superior capital growth and that are earnings accretive. The property portfolio has a blended acquisition yield of 9.7%, a weighted average lease expiry profile of 8.5 years (based on income) and average rental escalations of 8.4%.

Property name	Address and geographical location	Sector	Total GLA (m²)	Net operating Income (R'000)	Purchase price (R'000)
Linbro Business Park	Portion 3 and 4 of Erf 9 Frankenwald Extension 3 Township (Linbro Business Park)	Industrial	12 317	14 590	143 427
Crown Mines	Erven 1 and 2 Crown City Extension 1	Industrial	11 277	7 452	85 605
Total			23 594	22 042	229 032

29. **DIRECTORS' EMOLUMENTS**

Non-executive directors

	Board member fees R'000	Advisory R'000	2018 Total R'000	2017 Total R'000
12 months ended 28 February 2018				
GD Harlow	286	_	286	270
HC Turner	260	-	260	225
DI Sevel	244	-	244	225
S Shaw-Taylor	170	-	170	_
DT Hirschowitz	191	-	191	190
KM Ellerine	191	-	191	190
BD van Wyk	160	-	160	160
Total	1 511	-	1 511	1 260

Executive directors

	Board member fees R'000	Advisory R'000	2018 Total R'000	2017 Total R'000
12 months ended 28 February 2018				
SP Fifield	371	1 129	1 500	350
RR Hill (resigned 31 August 2016)	-	_	-	100
JAI Ferreira (appointed 1 September 2016)	212	448	660	300
	583	1 577	2 160	750

30. DETAILS OF PROPERTY PORTFOLIO

The table below sets out the details of the properties within the property portfolio.

Property name	Physical address	Sector	Weighted average rental per m² (R/m²)	Rentable area (GLA) m²	Vacancy (% GLA)
JSE Building	One Exchange Square, 2 Gwen Lane, Sandown, 2196 Gauteng	Office	*	18 163.00	_
24 Central	6 Gwen Lane, Sandown, Sandton, 2196 Gauteng	Mixed use (mainly office and retail)	217.86	15 422.39	11.2
Linbro Business Park	Portion 3 and 4 of Erf 9 Frankenwald Extension 3 Township (Linbro Business Park)	Industrial	*	12 387.00	-
Crown Mines	Erven 1 and 2 Crown City Extension 1	Industrial	*	11 277.00	-
Total			165.84	57 249.39	11.2

^{*} As the JSE building, Linbro Park and Crown Mines are single tenanted buildings in the property portfolio, the weighted average rental per m² as at 28 February 2018 has been included in the weighted average rental per m² for the group.

²⁴ Central: This is a prime grade, high-quality finish commercial office property with 20% retail (restaurant) support aspect. Footprint is generally a hexagonal structure with attached parking and outside dining facilities on the ground floor. There is multi-volume open internal atrium space and offices are located on four floors above this.

NOTES TO THE CONSOLIDATED

FINANCIAL STATEMENTS (continued)

Analysis of the properties

An analysis of the properties in respect of geographic, sectoral, tenant, vacancy and lease expiry profiles as at 28 February 2018 is provided in the tables below.

Geographic profile

All of the properties are located in Gauteng.

	Based on GLA %	Based on gross rentals %
Sectoral profile		
Office	49	67
Mixed use	9	12
Industrial	42	21
Total	100.00	100.00

Leasing arrangements

Minimum lease payments receivable under non-cancellable operating leases of investment property not recognised in the financial statements are as follows:

	Group		Company	
	2018 R'000	2017 R'000	2018 R'000	2017 R'000
Minimum lease payments				
Within one year	92 920	96 542	_	_
Later than one year, but within five years	513 640	464 997	_	_
Later than five years	196 827	308 979	_	_

	Based on GLA %
Tenant profile	
A	80
В	4
C	5
Vacant	11
Total	100.00

For the tenant profile table, the following key is applicable:

- A. Large international and national tenants, large listed tenants, government and major franchisees. These are the JSE Limited, Nedbank Limited, Saudi Arabian Airlines Inc., Vida E Café Proprietary Limited, Hellermann Tyton Proprietary Limited, Bidvest (Foods) Limited and MTN Limited.
- B. National tenants, smaller listed tenants, franchisees and medium to large professional firms. These are News Café, Mortrade 169 Proprietary Limited (Koi) and Central Lake Trading 293 Proprietary Limited (Baron).
- C. Other local tenants and sole proprietors. These are TP South Africa Trading Proprietary Limited, Thirty Four Degrees South Marketing Proprietary Limited, Club Sublime CC (Taboo), Juju Lounge CC (Cocoon), Siminox Proprietary Limited, Rockets Express Proprietary Limited, ATM Solutions Proprietary Limited, and Barbalicious Hair and Beauty CC.

	Based on GLA %
Vacancy profile	
Office	_
Mixed use (mainly office and retail)	11.2
Industrial	-
Total	11.2

	Based on GLA %	Based on gross rentals %
Lease expiry profile		
Vacant	11.2	10.9
28 February 2019	7.3	12.6
28 February 2020	4.8	4.6
28 February 2021	0.2	0.3
28 February 2022	3.1	6.1
28 February 2023	0.2	0.4
After 28 February 2023	73.2	65.1
Total	100.0	100.0

Rental per square metre and rental escalation

The weighted average rental per square metre of the 24 Central as at 28 February 2018 is R217,86/m². The weighted average rental escalation, based on existing leases by GLA, for the properties is 8.20%.

31. GOING CONCERN

The directors believe that the group has adequate financial resources to continue in operation for the foreseeable future and accordingly the financial statements have been prepared on a going-concern basis. The directors have satisfied themselves that the company is in a sound financial position and that it has access to sufficient borrowing facilities to meet its foreseeable cash requirements. The directors are not aware of any new material changes that may adversely impact the group. The directors are also not aware of any material non-compliance with statutory or regulatory requirements or of any pending changes to legislation which may affect the group.

32. EVENTS AFTER THE REPORTING PERIOD

The directors are not aware of any material event which occurred after the reporting date and up to the date of this report.

NOTICE OF ANNUAL GENERAL MEETING OF SHAREHOLDERS

Newpark REIT Limited

(Incorporated in the Republic of South Africa) (Registration number 2015/436550/06)

JSE share code: NRL ISIN: ZAE000212783
(Approved as a REIT by the JSE)

("Newpark" or "the company" or "the group")

Notice is hereby given that the annual general meeting of shareholders of Newpark will be held at Unit 9A, 1st Floor, 3 Melrose Boulevard, Melrose Arch, on Tuesday, 9 October 2018 at 12:00 ("the annual general meeting") for the purposes of:

- receiving and adopting the audited consolidated annual financial statements of the company and the group for the year ended 28 February 2018 and incorporating the directors' report and the audit and risk committee report. A copy of the complete consolidated annual financial statements of the company for the preceding financial year may be obtained from the company's registered office at 51 West Street, Houghton Estate, Johannesburg, 2001, or is available on the company's website at www.newpark.co.za;
- transacting any other business as may be transacted at an annual general meeting of shareholders of a company including the reappointment of the auditors and the re-election of retiring directors; and
- considering and, if deemed fit, adopting, with or without modification, the special and ordinary resolutions set out below:

IMPORTANT DATES

INFORTANT DATES	
	2018
Record date for purposes of receiving this notice:	Friday, 15 June
Last day to trade in order to be eligible to participate in and vote at the annual	T
general meeting: Record date for purposes of voting at	Tuesday, 25 September
the meeting ("voting record date"):	Friday, 28 September
Annual general meeting held at 12:00 on:	Tuesday, 9 October
Results of annual general meeting released on SENS on:	Tuesday, 9 October
14: 11 1 1 1 1 1 1 1 1 1 1 1 1 1 1 1 1 1	\ (II \ \ \ \ \ \ \ \ \ \ \ \ \ \ \ \ \

Kindly note that in terms of section 62(3)(e) of the Companies Act No. 71 of 2008 ("the Companies Act"):

- a shareholder entitled to attend and vote at the annual general meeting is entitled to appoint a proxy to attend, participate in and vote at the meeting in the place of the shareholder;
- a proxy need not also be a shareholder of the company;
- meeting participants (including proxies) are required to provide reasonably satisfactory identification before being entitled to attend or participate in the annual general meeting; and

 the chairperson must be reasonably satisfied that the right of any person to participate in and vote (whether as a shareholder or as a proxy for a shareholder) has been reasonably verified.

Forms of identification include valid identity documents, drivers' licences and passports.

1. ORDINARY RESOLUTION NUMBER 1: ADOPTION OF ANNUAL FINANCIAL STATEMENTS

"Resolved that the annual financial statements of the company for the year ended 28 February 2018, including the directors' report and the report of the audit and risk committee, be and are hereby received and adopted."

This resolution will require the support of more than 50% of the voting rights exercised on it in order for it to be adopted.

2. ORDINARY RESOLUTION NUMBER 2: RE-ELECTION OF DIRECTOR

Mr Howard Charles Turner retires by rotation and, being eligible, offers himself for re-election as non-executive director of the company.

"Resolved that the re-election of Mr Howard Charles Turner as independent non-executive director to the company be confirmed."

An abridged *curriculum vitae* of Mr Howard Charles Turner is included in the integrated annual report of which this notice forms part.

The board of directors has considered Mr Howard Charles Turner's past performance and contribution to the company and recommends that he be re-elected as a director of the company.

This resolution will require the support of more than 50% of the voting rights exercised on it in order for it to be adopted.

3. ORDINARY RESOLUTION NUMBER 3: RE-ELECTION OF DIRECTOR

Mr David Ivor Sevel retires by rotation and, being eligible, offers himself for re-election as non-executive director of the company.

"Resolved that the re-election of Mr David Ivor Sevel as independent non-executive director to the company be confirmed."

An abridged *curriculum vitae* of Mr David Ivor Sevel is included in the integrated annual report of which this notice forms part.

The board of directors has considered Mr David Ivor Sevel's performance and contribution to the company and recommends that he be re-elected as a director of the company.

This resolution will require the support of more than 50% of the voting rights exercised on it in order for it to be adopted.

4. ORDINARY RESOLUTION NUMBER 4: RE-ELECTION OF DIRECTOR

Mr Simon Peter Fifield retires by rotation and, being eligible, offers himself for re-election as executive director of the company.

"Resolved that the re-election of Mr Simon Peter Fifield as executive director to the company be confirmed."

An abridged *curriculum vitae* of Mr Simon Peter Fifield is included in the integrated annual report of which this notice forms part.

The board of directors has considered Mr Simon Peter Fifield's performance and contribution to the company and recommends that he be re-elected as a director of the company.

This resolution will require the support of more than 50% of the voting rights exercised on it in order for it to be adopted.

5. ORDINARY RESOLUTION NUMBERS 5.1 TO 5.3: RE-APPOINTMENT OF MEMBERS OF THE AUDIT AND RISK COMMITTEE

5.1 Ordinary resolution number 5.1: Re-appointment of Mr Howard Charles Turner as a member of the audit and risk committee

"Resolved that in terms of section 94(2) of the Companies No. Act 71 of 2008 and subject to the passing of ordinary resolution number 2, Mr Howard Charles Turner, an independent non-executive director, be re-appointed as a member and Chairman of the audit and risk committee."

This resolution will require the support of more than 50% of the voting rights exercised on it in order for it to be adopted.

5.2 Ordinary resolution number 5.2: Re-appointment of Mr David Ivor Sevel as a member of the audit and risk committee

"Resolved that in terms of section 94(2) of the Companies No. Act 71 of 2008 and subject to the passing of ordinary resolution number 3, Mr David Ivor Sevel, an independent non-executive director, be re-appointed as a member of the audit and risk committee."

This resolution will require the support of more than 50% of the voting rights exercised on it in order for it to be adopted.

5.3 Ordinary resolution number 5.3: Re-appointment of Mr Gary David Harlow as a member of the audit and risk committee

"Resolved that in terms of section 94(2) of the Companies Act No. 71 of 2008, Mr Gary David Harlow, an independent non-executive director, be re-appointed as a member of the audit and risk committee, whose dual role as Chairman of the board and member of the audit and risk committee is specifically approved."

This resolution will require the support of more than 50% of the voting rights exercised on it in order for it to be adopted.

6. ORDINARY RESOLUTION NUMBER 6: RE-APPOINTMENT OF AUDITORS

"Resolved that PricewaterhouseCoopers Inc., together with Mr Eric Mackeown, being the designated audit partner, be appointed as the auditors of the company."

The audit and risk committee has nominated for appointment as auditors of the company under section 90 of the Companies Act No. 71 of 2008, PricewaterhouseCoopers Inc. The audit and risk committee has evaluated the performance of PricewaterhouseCoopers Inc. and recommends their re-appointment as the external auditors of the group in accordance with paragraph 3.84(g) (iii) of the JSE Listings Requirements.

This resolution will require the support of more than 50% of the voting rights exercised on it in order for it to be adopted.

7. ORDINARY RESOLUTION NUMBER 7: GENERAL AUTHORITY TO ISSUE SHARES FOR CASH

"Resolved that the directors of the company be and are hereby authorised by way of a general authority to issue shares in the capital of the company for cash, as and when they in their discretion deem fit, subject to the Companies Act No. 71 of 2008, the Memorandum of Incorporation of the company, the JSE Listings Requirements, when applicable, and the following limitations, namely that:

- a. the shares which are the subject of the issue for cash must be of a class already in issue, or where this is not the case, must be limited to such options, securities or rights that are convertible into a class already in issue;
- any such issue will be made to "public shareholders" and not "related parties", as defined in the JSE Listings Requirements;
- c. the total aggregate number of shares which may be issued for cash in terms of this authority may not exceed 50 000 000 shares, being 50% (fifty percent) of the company's issued shares as at the date of notice of this annual general meeting. Accordingly, any shares issued under this authority prior to this authority lapsing shall be deducted from the 50 000 000 shares the

NOTICE OF ANNUAL GENERAL MEETING

OF SHAREHOLDERS (continued)

company is authorised to issue in terms of this authority for the purpose of determining the remaining number of shares that may be issued in terms of this authority;

- d. in the event of a sub-division or consolidation of shares prior to this authority lapsing, the existing authority shall be adjusted accordingly to represent the same allocation ratio;
- e. this authority shall be valid until the company's next annual general meeting, provided that it shall not extend beyond 15 (fifteen) months from the date that this authority is given;
- f. an announcement containing full details of the issue, including the number of shares issued, the average discount to the weighted average traded price of the shares over the 30 (thirty) days prior to the date that the issue is agreed in writing and an explanation, including supporting documentation (if any), of the intended use of the funds will be published at the time of any issue representing, on a cumulative basis within 1 (one) financial year, 5% (five percent) of the number of shares in issue prior to the issue; and
- g. in determining the price at which an issue of shares may be made in terms of this authority, the maximum discount permitted will be 10% (ten percent) of the weighted average traded price on the JSE of those shares over the 30 (thirty) business days prior to the date that the price of the issue is determined or agreed to by the directors of the company."

For the avoidance of doubt, all issues of shares for cash and all issues of options and convertible securities granted or issued for cash must, in addition to aforegoing provisions, be in accordance with the JSE Listings Requirements.

In order for ordinary resolution number 7 to be adopted, the support of at least 75% of the total number of votes exercisable by shareholders, present in person or by proxy, is required to pass this resolution in accordance with the JSE Listings Requirements.

8. ORDINARY RESOLUTION 8: SPECIFIC AUTHORITY TO ISSUE SHARES PURSUANT TO A REINVESTMENT OPTION

"Resolved that, subject to the provisions of the Companies Act No. 71 of 2008, the company's Memorandum of Incorporation and the JSE Listings Requirements, the directors be and are hereby authorised by way of a specific standing authority to allot and issue shares, as and when they deem appropriate, for the exclusive purpose of affording shareholders opportunities from time to time to elect to reinvest their distributions in new shares of the company pursuant to a reinvestment option."

This resolution will require the support of more than 50% of the voting rights exercised on it in order for it to be adopted.

9. NON-BINDING RESOLUTION NUMBER 1: NON-BINDING ADVISORY VOTE ON REMUNERATION POLICY

"Resolved that, in accordance with the principles of the King IV report on governance ("King IV"), and through a non-binding advisory vote, the company's remuneration policy as further detailed on page 19 of the integrated report of which this notice forms part, be and is hereby endorsed.

10. NON-BINDING RESOLUTION NUMBER 2: NON-BINDING ADVISORY VOTE ON REMUNERATION IMPLEMENTATION REPORT

"Resolved that, in accordance with the principles of the King IV, and through a non-binding advisory vote, the company's remuneration implementation report as further detailed on page 19 of the integrated report of which this notice forms part, be and is hereby endorsed.

In the event that 25% or more of the shareholders vote against both non-binding advisory resolutions 1 and 2, the board is committed to engage actively with dissenting shareholders in this regard in order to address all legitimate and reasonable objections or concerns.

11. SPECIAL RESOLUTION NUMBER 1: FINANCIAL ASSISTANCE TO RELATED OR INTER-RELATED PARTIES

"Resolved as a special resolution that, to the extent required by section 45 of the Companies Act No. 71 of 2008 ("the Companies Act"), the board of directors of the company may, subject to compliance with the requirements of the company's Memorandum of Incorporation, the Companies Act and the JSE Listings Requirements, authorise the company to provide direct or indirect financial assistance in terms of section 45 of the Companies Act by way of loans, guarantees, the provision of security or otherwise, to any of its present or future subsidiaries and/or any other company or corporation that is or becomes related or inter-related (as defined in the Companies Act) to the company for any purpose or in connection with any matter, such authority to endure until the next annual general meeting of the company."

Reason for and effect of special resolution number 1

The company would like the ability to provide financial assistance, if necessary, in accordance with section 45 of the Companies Act. This authority is necessary for the company to provide financial assistance in appropriate circumstances. Under the Companies Act, the company will, however, requires the special resolution referred to above to be adopted, provided that the board of directors of the company is satisfied that the terms under which the financial assistance is proposed to be given are fair and reasonable to the company and, immediately after providing the financial assistance, the company would satisfy the solvency and liquidity test contemplated in the Companies

Act. In the circumstances and in order to ensure, *inter alia*, that the company's subsidiaries and other related and inter-related companies and corporations have access to financing and/or financial backing from the company (as opposed to banks), it is necessary to obtain the approval of shareholders, as set out in special resolution number 1. Therefore, the reason for, and effect of, special resolution number 1 is to permit the company to provide direct or indirect financial assistance (within the meaning attributed to that term in section 45 of the Companies Act) to the entities referred to in special resolution number 1 above.

This resolution will require the support of at least 75% of the voting rights exercised on it in order for it to be adopted.

12. SPECIAL RESOLUTION NUMBER 2: SHARE REPURCHASES

"Resolved as a special resolution that the company or any of its subsidiaries be and are hereby authorised by way of a general authority to acquire shares issued by the company, in terms of sections 46 and 48 of the Companies Act No. 71 of 2008 (the "Companies Act") and in terms of the JSE Listings Requirements being that:

- any acquisition of shares shall be implemented through the order book of the JSE and without prior arrangement between the company and the counterparty;
- this general authority shall be valid until the company's next annual general meeting, provided that it shall not extend beyond 15 months from the date of passing this special resolution;
- the company (or any subsidiary) is duly authorised by its Memorandum of Incorporation to do so;
- acquisitions of shares in the aggregate in any one financial year may not exceed 20% (or 10% where the acquisitions are effected by a subsidiary) of the company's issued ordinary share capital as at the date of passing this special resolution;
- e. in determining the price at which shares issued by the company are acquired by it or any of its subsidiaries in terms of this general authority, the maximum premium at which such shares may be acquired will be 10% of the weighted average of the market value on the JSE over the five business days immediately preceding the repurchase of such shares;
- at any point in time the company (or any subsidiary)
 may appoint only one agent to effect repurchases on its
 behalf;
- g. repurchases may not take place during a prohibited period (as defined in paragraph 3.67 of the JSE Listings Requirements) unless a repurchase programme is in place (where the dates and quantities of shares to be repurchased during the prohibited period are fixed) and has been submitted in writing to the JSE prior to the commencement of the prohibited period;

- h. an announcement will be published as soon as the company or any of its subsidiaries have acquired shares constituting on a cumulative basis, 3% of the number of shares in issue prior to the acquisition pursuant to which the aforesaid threshold is reached and for each 3% in aggregate acquired thereafter, containing full details of such acquisitions; and
- i. the board of directors of the company must resolve that the repurchase is authorised, the company and its subsidiaries have passed the solvency and liquidity test, as set out in section 4 of the Companies Act, and since that test was performed, there have been no material changes to the financial position of the group."

In accordance with the JSE Listings Requirements the directors record that although there is no immediate intention to effect a repurchase of the shares of the company, the directors will utilise this general authority to repurchase shares as and when suitable opportunities present themselves, which may require expeditious and immediate action. The directors undertake that, after considering the maximum number of shares that may be repurchased and the price at which the repurchases may take place pursuant to the share repurchase general authority, for a period of 12 months after the date of notice of this annual general meeting:

- the company and the group will, in the ordinary course of business, be able to pay its debts;
- the consolidated assets of the company and the group fairly valued in accordance with International Financial Reporting Standards, will exceed the consolidated liabilities of the company and the group fairly valued in accordance with International Financial Reporting Standards; and
- the company's and the group's share capital, reserves and working capital will be adequate for ordinary business purposes.

The following additional information, some of which may appear elsewhere in the integrated annual report, is provided in terms of paragraph 11.26 of the JSE Listings Requirements for purposes of this general authority:

- Major beneficial shareholders page 35.
- Capital structure of the company page 72 (notes 14 and 15).

Directors' responsibility statement

The directors whose names appear on pages 6 and 7 of the integrated report of which this notice forms part, collectively and individually accept full responsibility for the accuracy of the information pertaining to this special resolution and certify that, to the best of their knowledge and belief, there are no facts that have been omitted which would make any statement false or misleading, and that all reasonable enquiries to ascertain such facts have been made and that the special resolution contains all information required by the Companies Act and the JSE Listings Requirements.

NOTICE OF ANNUAL GENERAL MEETING

OF SHAREHOLDERS (continued)

Material changes

Other than the facts and developments reported on in the integrated annual report of which this notice forms part, there have been no material changes in the affairs or financial position of the company and its subsidiaries since the date of signature of the audit report for the financial period ended 28 February 2018 and up to the date of this notice.

Reason for and effect of special resolution 2

The reason for and effect of special resolution 2 is to afford the directors of the company (or a subsidiary of the company) general authority to effect a repurchase of the company's shares on the JSE.

This resolution will require the support of at least 75% of the voting rights exercised on it in order for it to be adopted.

13. SPECIAL RESOLUTION NUMBER 3: APPROVAL OF NON-EXECUTIVE DIRECTORS' FEES

"Resolved, as a special resolution, that the fees payable by the company to each of the non-executive directors for their services as directors (in terms of section 66 of the Companies Act No. 71 of 2008) be and are hereby approved with effect from 1 March 2018 for a period of one year from the passing of this resolution or until its renewal, whichever is the earliest, as follows:

Board chairperson Non-executive director Audit and risk committee	R252 810 per annum R168 540 per annum R50 562 per annum
chairperson	D00 700
Audit and risk committee member	R33 708 per annum
Investment committee chairperson	R16 854 per annum
Investment committee member	R11 236 per annum
Remuneration committee	R33 708 per annum
chairperson	
Remuneration committee member	R22 472 per annum
Social and ethics committee	R33 708 per annum
chairperson	
Social and ethics committee	R22 472 per annum
member	

The above amounts exclude VAT payable where applicable.

This resolution will require the support of at least 75% of the voting rights exercised on it in order for it to be adopted.

14. ORDINARY RESOLUTION NUMBER 9: SIGNATURE OF DOCUMENTATION

"Resolved that a director of the company or the company secretary be and is hereby authorised to sign all such documentation and do all such things as may be necessary for or incidental to the implementation of ordinary resolutions numbers 1 to 8 and special resolutions number 1 to 3 which are passed by the shareholders with and subject to the terms thereof."

This resolution will require the support of more than 50% of the voting rights exercised on it in order for it to be adopted.

Voting and proxies

Any person attending or participating in the annual general meeting must present reasonably satisfactory identification and the person presiding at the annual general meeting must be reasonably satisfied that the right of any person to participate in and vote (whether as a shareholder/as a proxy for a shareholder) has been reasonably verified.

A shareholder of the company entitled to attend, speak and vote at the annual general meeting is entitled to appoint a proxy or proxies to attend, speak and to vote in his stead. The proxy need not be a shareholder of the company.

On a show of hands, every shareholder of the company present in person or represented by proxy shall have one vote only.

On a poll, every shareholder of the company present in person or represented by proxy shall have one vote for every share in the company held by such shareholder.

A form of proxy is enclosed for the convenience of certificated and own name dematerialised shareholders holding shares in the company who cannot attend the annual general meeting but wish to be represented thereat.

Such shareholders are requested to complete and return the attached form of proxy and lodge it with the Transfer Secretaries of the company, Computershare Investor Services Proprietary Limited, Rosebank Towers, 15 Biermann Avenue, Rosebank, 2196 (PO Box 61051, Marshalltown, 2107) or by email to proxy@computershare.co.za, at least 48 hours prior to the date of the annual general meeting in order to allow for processing of the proxy forms. Alternatively, the form of proxy may be handed to the chairperson of the annual general meeting or the transfer secretaries present at the annual general meeting, prior to voting on any resolution proposed at the annual general meeting.

Any shareholder who completes and lodges a form of proxy will nevertheless be entitled to attend and vote in person at the annual general meeting should the shareholder subsequently decide to do so.

Dematerialised shareholders who have not elected own name registration in the sub-register of the company through a Central Securities Depository Participant ("**CSDP**") and who wish to attend the annual general meeting, must instruct the CSDP or broker to provide them with the necessary authority to attend.

Dematerialised shareholders who have not elected "own name" registration in the sub-register of the company through a CSDP and who are unable to attend, but wish to vote at the annual general meeting, must timeously provide their CSDP or broker with their voting instructions in terms of the custody agreement entered into between that shareholder and the CSDP or broker. Such shareholders are advised that they must provide their CSDP or broker with separate voting instructions in respect of their shares.

Electronic participation

The company has made provision for shareholders or their proxies to participate electronically in the annual general meeting by way of telephone conferencing. Should you wish to participate in the annual general meeting by telephone conference call as aforesaid, you, or your proxy, will be required to advise the company thereof by no later than 12:00 on Wednesday, 3 October 2018 by submitting via email to the Company Secretary at companysec@newpark.co.za or faxed to +27 11 688 5279, for the attention of Gillian Prestwich, with the relevant contact details, including:

- an email address;
- cellular number and landline;
- full details of the shareholder's title to securities issued by the company and proof of identity;
- for certificated ordinary shares copies of identity documents and share certificates; and
- for dematerialised ordinary shares written confirmation from the shareholder's CSDP confirming the shareholder's title to the dematerialised ordinary shares.

Upon receipt of the required information the shareholder concerned will be provided with a secure code and instructions to access the electronic communication during the annual general meeting. Shareholders must note that access to the electronic communication will be at the expense of the shareholders who wish to utilise the facility. Shareholders and their appointed proxies attending by conference call will not be able to cast their votes at the annual general meeting through this medium.

Forms of proxy may also be obtained on request from the company's registered office.

By order of the Board

22 June 2018

CIS Company Secretaries Proprietary Limited

Company secretary, Rosebank Towers, 15 Biermann Avenue, Rosebank, 2196, PO Box 61051, Marshalltown, 2107

Registered office and business address

51 West Street, Houghton Estate, Johannesburg, 2001 PO Box 3178, Houghton, 2041

Transfer Secretaries

Computershare Investor Services Proprietary Limited Rosebank Towers, 15 Biermann Avenue, Rosebank, 2196, PO Box 61051, Marshalltown, 2107

FORM OF PROXY

Newpark REIT Limited

(Incorporated in the Republic of South Africa) (Registration number 2015/436550/06) JSE share code: NRL ISIN: ZAE000212783 (Approved as a REIT by the JSE)

("Newpark" or "the company")

Where appropriate and applicable the terms defined in the notice of annual general meeting to which this form of proxy is attached and forms part of, bear the same meanings in this form of proxy.

For use by shareholders of the company holding certificated shares and/or dematerialised shareholders who have elected "own name" registration, nominee companies of Central Securities Depository participant's ("**CSDP**") and brokers' nominee companies, registered as such at the close of business on Friday, 28 September 2018 (the voting record date), at the annual general meeting to be held at Unit 9A, 1st Floor, 3 Melrose Boulevard, Melrose Arch, at 12:00 on Monday, 9 October 2018 (the annual general meeting) or any postponement or adjournment thereof.

If you are a dematerialised shareholder, other than with "own name" registration, do not use this form. Dematerialised shareholders, other than with "own name" registration, should provide instructions to their appointed CSDP or broker in the form as stipulated in the agreement entered into between the shareholder and the CSDP or broker.

I/We	(full names in block letters please)
of	(address)
being the holder/s of	shares hereby appoint:
1.	or failing him/her,
2.	or failing him/her,
9 ,	ky to attend and speak and to vote for me/us and on my/our behalf at the

3. the chairman of the annual general meeting, as my/our proxy to attend and speak and to vote for me/us and on my/our behalf at the annual general meeting and at any adjournment or postponement thereof, for the purpose of considering and, if deemed fit, passing, with or without modification, the resolutions to be proposed at the annual general meeting, and to vote on the resolutions in respect of the ordinary shares registered in my/our name(s), in the following manner:

	Number of votes Shares		
	*For	*Against	*Abstain
Ordinary resolution number 1: Adoption of annual financial statements			
Ordinary resolution number 2: Re-election of Howard Charles Turner as director			
Ordinary resolution number 3: Re-election of David Ivor Sevel as director			
Ordinary resolution number 4: Re-election of Simon Peter Fifield as director			
Ordinary resolution number 5: Re-appointment of the members of the audit and risk committee:			
5.1 Howard Charles Turner (chairperson)			
5.2 David Ivor Sevel			
5.3 Gary David Harlow			
Ordinary resolution number 6: Re-appointment of auditors			
Ordinary resolution number 7: General authority to issue shares for cash			
Ordinary resolution number 8: Specific authority to issue shares pursuant to a reinvestment option			
Non-binding advisory resolution number 1: Endorsement of remuneration policy	·		
Non-binding advisory resolution number 2: Endorsement of remuneration implementation report	·		

FORM OF PROXY (continued)

Number of votes Shares					
		*For	*Against	*Abstain	
One vote per share held by shareholders recorded in the register on the voting record date. Mark "for", "against" or "abstain" as required. If no options are marked the proxy will be entitled to vote as he/she thinks fit.					
	*For	*For *Against			

Signed this	day of	2018
Signature		
Assisted by me (where applicable)		(State capacity and full name)

A shareholder entitled to attend and vote at the annual general meeting is entitled to appoint a proxy to attend, vote and speak in his/her stead. A proxy need not be a member of the company. Each shareholder is entitled to appoint one or more proxies to attend, speak and, on a poll, vote in place of that shareholder at the annual general meeting.

Forms of proxy should be deposited at Computershare Investor Services Proprietary Limited, Rosebank Towers, 15 Biermann Avenue, Rosebank, 2196, or posted to PO Box 61051, Marshalltown, 2107 or by email to proxy@computershare.co.za. Shareholders are requested to furnish such forms to the transfer secretaries at least 48 hours prior to the meeting in order to allow for processing of the forms of proxy or handed to the transfer secretaries or the chairman of the annual general meeting at any time prior to voting on any resolution proposed at the annual general meeting.

Please read the notes below

Notes to the form of proxy

1. This form of proxy is only to be completed by those ordinary shareholders who are:

Unless otherwise instructed, my/our proxy may vote or abstain from voting as he/she thinks fit.

- a. Holding ordinary shares in certificated form; or
- b. Recorded in the sub-register in electronic form in their "own name";

on the date on which shareholders must be recorded as such in the register maintained by the transfer secretaries, Computershare Investor Services Proprietary Limited, in order to vote at the annual general meeting being Tuesday, 9 October 2018, and who wish to appoint another person to represent them at the annual general meeting.

- 2. Certificated shareholders wishing to attend the annual general meeting have to ensure beforehand, with the transfer secretaries of the company (being Computershare Investor Services Proprietary Limited), that their shares are registered in their name.
- 3. Beneficial shareholders whose shares are not registered in their "own name", but in the name of another, for example, a nominee, may not complete a form of proxy, unless a form of proxy is issued to them by a registered shareholder, and they should contact the registered shareholder for assistance in issuing instructions on voting their shares, or obtaining a proxy to attend, speak, and, on a poll, vote at the annual general meeting.
- 4. A shareholder may insert the name of a proxy or the names of two alternative proxies of the shareholder's choice in the space, with or without deleting "the chairman of the annual general meeting". The person whose name stands first on the form of proxy and who is present at the annual general meeting will be entitled to act as proxy to the exclusion of those whose names follow.
- 5. A shareholder's instructions to the proxy must be indicated by means of a tick or a cross in the appropriate box provided. However, if you wish to cast your votes in respect of a lesser number of shares than you own in the company, insert the number of shares in respect of which you desire to vote. If (i) a shareholder fails to comply with the above; or (ii) gives contrary instructions in relation to any matter; or any additional resolution(s) which are properly put before the meeting; or (iii) the resolution listed in the form of proxy is modified or amended, the shareholder will be deemed to authorise the chairman of the annual general meeting, if the chairman is the authorised proxy, to vote in favour of the resolutions at the annual general meeting, or any other proxy to vote or to abstain from voting at the annual general meeting as he/she deems fit, in respect of all the shareholders' votes exercisable thereat. If, however, the shareholder has provided further written instructions which accompany this form of proxy and which indicate how the proxy should vote or abstain from voting in any of the circumstances referred to in (i) to (iii) above, then the proxy shall comply with those instructions.

- 6. The forms of proxy should be lodged at Computershare Investor Services Proprietary Limited, Rosebank Towers, 15 Biermann Avenue, Rosebank, 2196, or posted to PO Box 61051, Marshalltown, 2107 or emailed to proxy@computershare.co.za. Shareholders are requested to furnish such forms to the transfer secretaries at least 48 hours prior to the date of the annual general meeting in order to allow for processing of the forms of proxy. Alternatively, the form of proxy may be handed to the Transfer Secretaries or the chairman of the annual general meeting at any time prior to voting on any proposed resolution at the annual general meeting.
- 7. The completion and lodgement of this form of proxy will not preclude the relevant shareholder from attending the annual general meeting and speaking and voting in person thereat to the exclusion of any proxy appointed in terms hereof, should such shareholder wish to do so. In addition to the aforegoing, a shareholder may revoke the proxy appointment by (i) cancelling it in writing or making a later inconsistent appointment of a proxy; and (ii) delivering a copy of the revocation instrument to the proxy, and to the company.
- 8. The revocation of a proxy appointment constitutes a complete and final cancellation of the proxy's authority to act on behalf of the shareholder as at the later of the date stated in the revocation instrument, if any, or the date on which the revocation instrument was delivered in the required manner.
- 9. The chairman of the annual general meeting may reject or accept any form of proxy which is completed and/or received, other than in compliance with these notes provided that, in respect of acceptances, he is satisfied as to the manner in which the shareholder(s) concerned wish(es) to vote.
- 10. Any alteration to this form of proxy, other than a deletion of alternatives, must be initialled by the signatory/ies.
- 11. Documentary evidence establishing the authority of a person signing this form of proxy in a representative capacity must be attached to this form of proxy unless previously recorded by the company or Computershare Investor Services Proprietary Limited or waived by the chairman of the annual general meeting.
- 12. A minor must be assisted by his/her parent or guardian unless the relevant documents establishing his/her legal capacity are produced or have been registered by Computershare Investor Services Proprietary Limited.
- 13. Where there are joint holders of shares:
 - 13.1. any one holder may sign the form of proxy; and
 - 13.2. the vote of the senior (for that purpose seniority will be determined by the order in which the names of shareholders appear in the register of members) who tenders a vote (whether in person or by proxy) will be accepted to the exclusion of the vote(s) of the other joint holder(s) of shares.
- 14. If duly authorised, companies and other corporate bodies who are shareholders of the company having shares registered in their own name may, instead of completing this form of proxy, appoint a representative to represent them and exercise all of their rights at the meeting by giving written notice of the appointment of that representative. This notice will not be effective at the annual general meeting unless it is accompanied by a duly certified copy of the resolution or other authority in terms of which that representative is appointed and is received at Computershare Investor Services Proprietary Limited, at Rosebank Towers, 15 Biermann Avenue, Rosebank, 2196, to reach the company by no later than 12:00 on Friday, 28 September 2018, or prior to the annual general meeting.
- 15. This form of proxy may be used at any adjournment or postponement of the annual general meeting, including any postponement due to a lack of quorum, unless withdrawn by the shareholder.
- 16. The aforegoing notes contain a summary of the relevant provisions of section 58 of the Companies Act 2008 (the Companies Act), as required in terms of that section. In addition, an extract from the Companies Act reflecting the provisions of section 58 of the Companies Act, is set out below, or prior to the annual general meeting.

Extract from the Companies Act

- "58. Shareholder right to be represented by proxy
- (1) At any time, a shareholder of a company may appoint any individual, including an individual who is not a shareholder of that company, as a proxy to -
 - (a) participate in, and speak and vote at, a shareholders' meeting on behalf of the shareholder; or
 - (b) give or withhold written consent on behalf of the shareholder to a decision contemplated in section 60.
- (2) A proxy appointment -
 - (a) must be in writing, dated and signed by the shareholder; and
 - (b) remains valid for -
 - (i) one year after the date on which it was signed; or
 - (ii) any longer or shorter period expressly set out in the appointment, unless it is revoked in a manner contemplated in subsection (4)(c) or expires earlier as contemplated in subsection (8)(d).

FORM OF PROXY (continued)

- (3) Except to the extent that the Memorandum of Incorporation of a company provides otherwise
 - (a) a shareholder of that company may appoint two or more persons concurrently as proxies, and may appoint more than one proxy to exercise voting rights attached to different securities held by the shareholder;
 - (b) a proxy may delegate the proxy's authority to act on behalf of the shareholder to another person, subject to any restriction set out in the instrument appointing the proxy; and
 - (c) a copy of the instrument appointing a proxy must be delivered to the company, or to any other person on behalf of the company, before the proxy exercises any rights of the shareholder at a shareholders' meeting.
- (4) Irrespective of the form of instrument used to appoint a proxy
 - (a) the appointment is suspended at any time and to the extent that the shareholder chooses to act directly and in person in the
 exercise of any rights as a shareholder;
 - (b) the appointment is revocable unless the proxy appointment expressly states otherwise; and
 - (c) if the appointment is revocable, a shareholder may revoke the proxy appointment by -
 - (i) cancelling it in writing, or making a later inconsistent appointment of a proxy; and
 - (ii) delivering a copy of the revocation instrument to the proxy, and to the company.
- (5) The revocation of a proxy appointment constitutes a complete and final cancellation of the proxy's authority to act on behalf of the shareholder as of the later of
 - (a) the date stated in the revocation instrument, if any; or
 - (b) the date on which the revocation instrument was delivered as required in subsection (4)(c)(ii).
- (6) If the instrument appointing a proxy or proxies has been delivered to a company, as long as that appointment remains in effect, any notice that is required by this Act or the company's Memorandum of Incorporation to be delivered by the company to the shareholder must be delivered by the company to
 - (a) the shareholder; or
 - (b) the proxy or proxies, if the shareholder has -
 - (i) directed the company to do so, in writing; and
 - (ii) paid any reasonable fee charged by the company for doing so.
- (7) A proxy is entitled to exercise, or abstain from exercising, any voting right of the shareholder without direction, except to the extent that the Memorandum of Incorporation, or the instrument appointing the proxy, provides otherwise.
- (8) If a company issues an invitation to shareholders to appoint one or more persons named by the company as a proxy, or supplies a form of instrument for appointing a proxy –
 - (a) the invitation must be sent to every shareholder who is entitled to notice of the meeting at which the proxy is intended to be exercised:
 - (b) the invitation, or form of instrument supplied by the company for the purpose of appointing a proxy, must
 - (i) bear a reasonably prominent summary of the rights established by this section;
 - (ii) contain adequate blank space, immediately preceding the name or names of any person or persons named in it, to enable a shareholder to write in the name and, if so desired, an alternative name of a proxy chosen by the shareholder; and
 - (iii) provide adequate space for the shareholder to indicate whether the appointed proxy is to vote in favour of or against any resolution or resolutions to be put at the meeting, or is to abstain from voting;
 - (c) the company must not require that the proxy appointment be made irrevocable; and
 - (d) the proxy appointment remains valid only until the end of the meeting at which it was intended to be used, subject to subsection (5).
- (9) Subsection (8)(b) and (d) do not apply if the company merely supplies a generally available standard form of proxy appointment on request by a shareholder."

SHAREHOLDER INFORMATION

Shareholders' diary

Financial year-end 28 February

Annual general meeting 9 October 2018

Announcement of annual results 23 May 2018

Integrated annual report released 22 June 2018

Announcement of interim results 10 October 2018

Analysis of shareholders

Notice of AGM

Form of proxy

35

84 – 89

91 – 94

DEFINITIONS

"AltX" the Alternative Exchange of the JSE

"the board" the board of directors of Newpark REIT

"Bridoon" Bridoon Trade and Invest Proprietary Limited, a major shareholder of Newpark REIT

"CEO" Chief Executive Officer, Simon Fifield, appointed 7 January 2016

"Companies Act" the Companies Act, No. 71 of 2008 (as amended)

"Ellerine" Ellerine Bros. Proprietary Limited, a major shareholder of Newpark

"Ellwain" Ellwain Investments Proprietary Limited, a major shareholder of Newpark

"existing shareholders" collectively, Ellerine, Ellwain, Renlia and Bridoon, being the existing shareholders of

Newpark Towers prior to the listing of Newpark

"FD" Financial Director, Dries Ferreira, appointed 1 September 2016

"GLA" Gross lettable area, measured in square metres

"government" the Government of South Africa

"IBC" inside back cover

"IFRS" International Financial Reporting Standards

"Income Tax Act" Income Tax Act, No. 58 of 1962 (as amended)

"independent property valuer" or "Quadrant

Properties"

the independent property valuer of the company

"invited investors" selected investors

the listing of all the company's issued shares on the JSE's AltX exchange as a "Diversified "JSE Listing" or "listing"

REIT" on 3 February 2016

JSE Limited, the South African securities exchange "JSE"

"King IV Report" King Report on Corporate Governance for South Africa 2016

"listing date" 3 February 2016, the date Newpark REIT listed as a "Diversified REIT" on the JSE AltX exchange

the Listings Requirements, as issued by the JSE from time to time "JSE Listings Requirements"

"m2" square metres

"major subsidiary" a major subsidiary as defined in the JSE Listings Requirements, namely a subsidiary that

represents 25% or more of the total assets or revenue of the consolidated group

"MOI" the Memorandum of Incorporation of the company

"Newpark group" or "the

group"

collectively, Newpark and its subsidiary

"Newpark Towers" or

"subsidiary"

Newpark Towers Proprietary Limited, a wholly-owned subsidiary of the company as of the listing date

"Newpark" or "the company" Newpark REIT Limited

"private placement" the private placement by Newpark to raise up to approximately R62.5 million by way of an

offer to invited investors to subscribe for 10 000 000 private placement shares at the issue

price of R6.25 per share on 3 February 2016

"properties" or "property

portfolio"

24 Central and the JSE building which, from the listing date, comprise the property portfolio of

the company, an industrial building in Linbro Park and an industrial building in Crown Mines

"property manager"

or "JHI"

JHI Properties Proprietary Limited

"property management" the agreement entered into on 7 June 2010 between JHI agreement and Newpark Towers

governing the provision by JHI of property management services to Newpark Towers in

respect of the 24 Central property

"R" or "Rand" or "ZAR" the South African Rand, the lawful currency of South Africa

RMB Rand Merchant Bank, a division of First Rand Bank Limited

"REIT" Real Estate Investment Trust, a company listed on the JSE which has received REIT status in terms of the

JSE Listings Requirements

"Renlia" Renlia Developments Proprietary Limited, a major shareholder of Newpark

"SENS" Stock Exchange News Service of the JSE

"subsidiary" subsidiary of the company as of the listing date

"the period under review"

or "the period"

the period from 1 March 2016 to 28 February 2017

"yield" the distribution available to a holder of a share in any financial year divided by the market price of that

share

CORPORATEINFORMATION

Registered office

Newpark REIT Limited

(Registration number 2015/436550/06)

51 West Street

Houghton Gauteng, 2198

(PO Box 3178, Gauteng, 2041)

Place and date of Incorporation

Incorporated in South Africa on 7 December 2015

Company Secretary

Gillian Mary Prestwich BA FCIS

CIS Company Secretaries Proprietary Limited

(Registration number 2006/024994/07)

15 Biermann Avenue

Rosebank, 2196

(PO Box 61051, Marshalltown, 2107)

Corporate advisor and bookrunner

Java Capital Proprietary Limited

(Registration number 2012/089864/07)

6A Sandown Valley Crescent

Sandown

Sandown 2196

(PO Box 2087, Parklands, 2121)

Designated advisor

Java Capital Trustees and Sponsors Proprietary Limited

(Registration number 2006/005780/07)

6A Sandown Valley Crescent Sandown

Sandown 2196

(PO Box 522606, Saxonwold, 2132)

Attorneys

Cliffe Dekker Hofmeyr Inc.

(Registration number 2008/018923/21)

11 Buitengracht Street

Cape Town, 8001

(PO Box 695, Cape Town, 8000)

Fullard Mayer Morrison Inc.

(Registration number 1999/026700/21)

4 Morris Street West

Rivonia

Johannesburg 2191

(PO Box 4475, Rivonia, 2128)

Independent property valuer

Quadrant Properties Proprietary Limited

(Registration number 1995/003097/07)

16 North Road, Corner Jan Smuts Avenue

Dunkeld West, 2196

(PO Box 1984, Parklands, 2121)

Bankers

Rand Merchant Bank, a division of FirstRand Limited

(Registration number 1929/001225/06)

1 Merchant Place

Cnr Fredman Drive and Rivonia Road Sandton, 2196

(PO Box 786273, Sandton, 2146)

Transfer Secretaries

Computershare Investor Services Proprietary Limited

(Registration number 2004/003647/07)

Rosebank Towers,

15 Bierman Avenue, Rosebank, 2196

(PO Box 61051, Marshalltown, 2107)

GENERALINFORMATION

Country of incorporation and domicile South Africa

Nature of business and principal activities

Property holding and investment company

Company registration number 2015/436550/06

JSE share code NRL

ISIN ZAE000212783

Registered office and business address 51 West Street

Houghton Gauteng 2198

Postal address PO Box 3178

Gauteng 2041

Directors GD Harlow Chairman, independent non-executive director

SP Fifield Chief executive director

JAI Ferreira Financial director

BD van Wyk

Non-executive director

Non-executive director

Non-executive director

Non-executive director

HC Turner Independent non-executive director

DI Sevel Independent non-executive director

S Shaw-Taylor Independent non-executive director

Bankers Rand Merchant Bank, a division of First Rand Limited

Auditors PricewaterhouseCoopers Inc.

Secretary CIS Company Secretaries Proprietary Limited

Transfer secretaries Computershare Investor Services Proprietary Limited

Designation advisor Java Capital Trustees and Sponsors Proprietary Limited

Level of assurance These financial statements have been audited by our external auditors,

PricewaterhouseCoopers Inc. in compliance with the applicable requirements of the

Companies Act, 71 of 2008

Preparer The consolidated financial statements were independently compiled by

Dries (JAI) Ferreira CA(SA)

Issued 23 May 2018

